

EXACT12, 4XM12, 5-POLE, MOULDED CABLE

3.0m PUR/PVC 8x0,34+3X0.75, UL/CSA

4-way, 5-pole PUR/PVC

Further cable lengths on request.

3.0 m

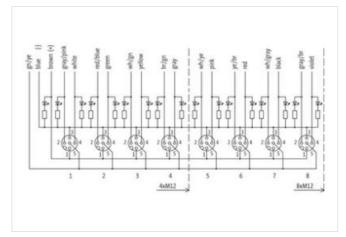
Plastic housings with good resistance against chemicals and oils.

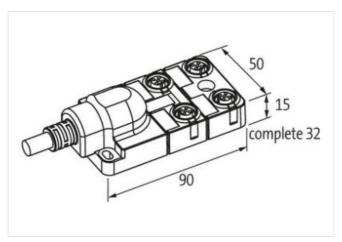
The resistance to aggressive media should be individually tested for your application. Further details on request.

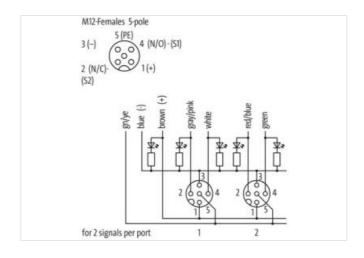
Link to Product

Illustration









Product may differ from Image









Commercial data	
ECLASS-6.0	27279219
ECLASS-6.1	27279219
ECLASS-7.0	27279219
ECLASS-8.0	27279219



stay connected

ECLASS-9.0	27440108
ECLASS-10.1	27440108
ECLASS-11.1	27440108
ECLASS-12.0	27440108
ETIM-5.0	EC002585
customs tariff number	85444290
GTIN	4048879055826
Packaging unit	1
Electrical data Supply	
Operating voltage DC	24 V
Current operating per contact max.	4 A
Installation Connection	
Mounting set	M12 x 1
Device protection Electrical	
Degree of protection (EN IEC 60529)	IP65, IP67
Device protection Media	
Flame resistance	flame retardant
Mechanical data Material data	
Material housing	Plastic
Mechanical data Mounting data	
Mounting method	Schraubgewinde
Environmental characteristics Climatic	·
Operating temperature min.	-20 °C
Operating temperature max.	70 °C
Additional condition temperature range	depending on cable quality
	depending on easie quality
Installation Cable	
Cable identification	363
Cable Type	2
Jacket Color	gray
Type of Certificate	cURus
0.000	
STOOW style jacket	Hybrid, Signal, Power
Amount stranding	1
Amount stranding Stranding	1 2 wires with Filler twisted
Amount stranding Stranding Amount stranding (type 2)	1 2 wires with Filler twisted 1
Amount stranding Stranding Amount stranding (type 2) Stranding (type 2)	1 2 wires with Filler twisted 1 9 wires around Stranding combination twisted
Amount stranding Stranding Amount stranding (type 2) Stranding (type 2) Cable shielding (type)	1 2 wires with Filler twisted 1 9 wires around Stranding combination twisted copper braiding, bare
Amount stranding Stranding Amount stranding (type 2) Stranding (type 2) Cable shielding (type) Cable shielding (coverage)	1 2 wires with Filler twisted 1 9 wires around Stranding combination twisted copper braiding, bare 85 %
Amount stranding Stranding Amount stranding (type 2) Stranding (type 2) Cable shielding (type) Cable shielding (coverage) Filler	1 2 wires with Filler twisted 1 9 wires around Stranding combination twisted copper braiding, bare 85 % yes
Amount stranding Stranding Amount stranding (type 2) Stranding (type 2) Cable shielding (type) Cable shielding (coverage) Filler wire arrangement	1 2 wires with Filler twisted 1 9 wires around Stranding combination twisted copper braiding, bare 85 % yes white, yellow, (gray, gray-pink, red-blue, green, green-white, brown-green, blue, brown, green-yellow)
Amount stranding Stranding Amount stranding (type 2) Stranding (type 2) Cable shielding (type) Cable shielding (coverage) Filler wire arrangement Cable weigth	1 2 wires with Filler twisted 1 9 wires around Stranding combination twisted copper braiding, bare 85 % yes white, yellow, (gray, gray-pink, red-blue, green, green-white, brown-green, blue, brown, green-yellow) 143 g/m
Amount stranding Stranding Amount stranding (type 2) Stranding (type 2) Cable shielding (type) Cable shielding (coverage) Filler wire arrangement Cable weigth Material jacket	1 2 wires with Filler twisted 1 9 wires around Stranding combination twisted copper braiding, bare 85 % yes white, yellow, (gray, gray-pink, red-blue, green, green-white, brown-green, blue, brown, green-yellow) 143 g/m PUR
Amount stranding Stranding Amount stranding (type 2) Stranding (type 2) Cable shielding (type) Cable shielding (coverage) Filler wire arrangement Cable weigth Material jacket Shore hardness jacket	1 2 wires with Filler twisted 1 9 wires around Stranding combination twisted copper braiding, bare 85 % yes white, yellow, (gray, gray-pink, red-blue, green, green-white, brown-green, blue, brown, green-yellow) 143 g/m PUR 87 ± 5 Shore A
Amount stranding Stranding Amount stranding (type 2) Stranding (type 2) Cable shielding (type) Cable shielding (coverage) Filler wire arrangement Cable weigth Material jacket Shore hardness jacket Freedom from ingredients (jacket)	1 2 wires with Filler twisted 1 9 wires around Stranding combination twisted copper braiding, bare 85 % yes white, yellow, (gray, gray-pink, red-blue, green, green-white, brown-green, blue, brown, green-yellow) 143 g/m PUR 87 ± 5 Shore A lead-free, cadmium-free, CFC-free, silicone-free
Amount stranding Stranding Amount stranding (type 2) Stranding (type 2) Cable shielding (type) Cable shielding (coverage) Filler wire arrangement Cable weigth Material jacket Shore hardness jacket Freedom from ingredients (jacket) Outer-diameter (jacket)	1 2 wires with Filler twisted 1 9 wires around Stranding combination twisted copper braiding, bare 85 % yes white, yellow, (gray, gray-pink, red-blue, green, green-white, brown-green, blue, brown, green-yellow) 143 g/m PUR 87 ± 5 Shore A lead-free, cadmium-free, CFC-free, silicone-free 8,1 mm
Amount stranding Stranding Amount stranding (type 2) Stranding (type 2) Cable shielding (type) Cable shielding (coverage) Filler wire arrangement Cable weigth Material jacket Shore hardness jacket Freedom from ingredients (jacket) Outer-diameter (jacket) Tolerance outer diameter (sheath)	1 2 wires with Filler twisted 1 9 wires around Stranding combination twisted copper braiding, bare 85 % yes white, yellow, (gray, gray-pink, red-blue, green, green-white, brown-green, blue, brown, green-yellow) 143 g/m PUR 87 ± 5 Shore A lead-free, cadmium-free, CFC-free, silicone-free 8,1 mm ± 5 %
Amount stranding Stranding Amount stranding (type 2) Stranding (type 2) Cable shielding (type) Cable shielding (coverage) Filler wire arrangement Cable weigth Material jacket Shore hardness jacket Freedom from ingredients (jacket) Outer-diameter (jacket) Tolerance outer diameter (sheath) Material inner jacket	1 2 wires with Filler twisted 1 9 wires around Stranding combination twisted copper braiding, bare 85 % yes white, yellow, (gray, gray-pink, red-blue, green, green-white, brown-green, blue, brown, green-yellow) 143 g/m PUR 87 ± 5 Shore A lead-free, cadmium-free, CFC-free, silicone-free 8,1 mm ± 5 % PVC
Amount stranding Stranding Amount stranding (type 2) Stranding (type 2) Cable shielding (type) Cable shielding (coverage) Filler wire arrangement Cable weigth Material jacket Shore hardness jacket Freedom from ingredients (jacket) Outer-diameter (jacket) Tolerance outer diameter (sheath) Material inner jacket Color (inner jacket)	1 2 wires with Filler twisted 1 9 wires around Stranding combination twisted copper braiding, bare 85 % yes white, yellow, (gray, gray-pink, red-blue, green, green-white, brown-green, blue, brown, green-yellow) 143 g/m PUR 87 ± 5 Shore A lead-free, cadmium-free, CFC-free, silicone-free 8,1 mm ± 5 % PVC gray
Amount stranding Stranding Amount stranding (type 2) Stranding (type 2) Cable shielding (type) Cable shielding (coverage) Filler wire arrangement Cable weigth Material jacket Shore hardness jacket Freedom from ingredients (jacket) Outer-diameter (jacket) Tolerance outer diameter (sheath) Material inner jacket Color (inner jacket) Material wire insulation	1 9 wires around Stranding combination twisted copper braiding, bare 85 % yes white, yellow, (gray, gray-pink, red-blue, green, green-white, brown-green, blue, brown, green-yellow) 143 g/m PUR 87 ± 5 Shore A lead-free, cadmium-free, CFC-free, silicone-free 8,1 mm ± 5 % PVC gray PVC
Amount stranding Stranding Amount stranding (type 2) Stranding (type 2) Cable shielding (type) Cable shielding (coverage) Filler wire arrangement Cable weigth Material jacket Shore hardness jacket Freedom from ingredients (jacket) Outer-diameter (jacket) Tolerance outer diameter (sheath) Material inner jacket Color (inner jacket)	1 2 wires with Filler twisted 1 9 wires around Stranding combination twisted copper braiding, bare 85 % yes white, yellow, (gray, gray-pink, red-blue, green, green-white, brown-green, blue, brown, green-yellow) 143 g/m PUR 87 ± 5 Shore A lead-free, cadmium-free, CFC-free, silicone-free 8,1 mm ± 5 % PVC gray



stay connected

Chara hardagaa wira inaulatian	42 LE Chara D
Shore hardness wire insulation	43 ± 5 Shore D
Material properties wire insulation	good machinability
Ingredient freeness wire insulation	lead-free, cadmium-free, CFC-free, silicone-free 19
Amount strands (wire)	
Diameter of single wires	0,15 mm
Conductor crosssection (wire)	0,34 mm²
Material conductor wire	Stranded copper wire, bare
Conductor type (wire)	Strand class 5 PVC
Material wire insulation (Power)	
Outer diameter wire insulation (Power)	1,8 mm
Tolerance outer diameter wire insulation (Power)	±5 %
Shore hardness wire insulation (Power)	43±5 Shore D
Material properties wire insulation (Power)	good machinability
Ingredient freeness wire insulation (Power)	lead-free, cadmium-free, CFC-free, silicone-free
Amount wires (Power)	3
Amount strands wire (Power)	24
Diameter of single wires (Power)	0,2 mm
Wire conductor cross section (Power)	0,75 mm ²
Material conductor wire (Power)	Stranded copper wire, bare
Conductor type wire (Power)	Strand class 5
Traversing distance (C-track)	5 m @ 25 °C
Current load capacity (standard)	to DIN VDE 0298-4
Current load capacity min. wire	4 A
Electrical resistance line constant wire	57 Ω/km @ 20 °C
Electrical resistance coating wire (Power)	26 Ω/km @20 °C
Loop resistance	7,8 A
Max. rated voltage power (conductor - ground)	300 V
Max. rated voltage power (conductor - conductor)	300 V
Power frequency withstand voltage power (wire - jacket)	2 kV @ 60 s
AC withstand voltage power (wire - wire)	2 kV @ 60 s
Min. operating temperature (static)	-30 °C
Max. operating temperature (fixed)	0° C 08
Operating temperature min. (dynamic)	-5 °C
Operating temperature max. (dynamic)	70 °C
Flame resistance	UL 1581 § 1100 FT2 IEC 60332-2-2 UL 1581 § 1090
chemical resistance	Good, application-related testing
Gasoline resistance	Good, application-related testing
Oil resistance	Good, application-related testing DIN EN 60811-404
No. of bending cycles (C-track)	2 Mio. @ 25 °C
Bending radius (fixed)	5 x Outer diameter
Bending radius (dynamic)	10 x Outer diameter
Connection type 2	
Family construction form	free cable end
No. of poles	11
Family construction form	M12
Gender	female
Color contact carrier	black
Coding	A
No. of poles	5
PIN 1	+
PIN 2	NC S 2
PIN 3	

The information in this Product-PDF has been compiled with the utmost care. Liability for the correctness completeness and topicality of the information is restricted to gross negligence. Version: 2024-04-27

Product-PDF for Article 8000-84510-3630300



PIN 4	NO S 1
PIN 5	PE