

## M12 male 0° / M12 male 0° D-cod. shielded


TPE 22AWG SF/UTP CAT5e gn UL/CSA. ITC/PLTC 1.5m

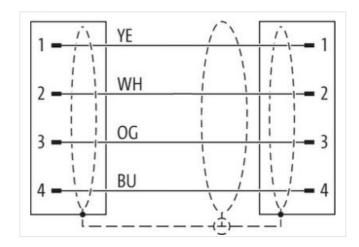
USA Ethernet CAT5 The resistance to aggressive media should be individually tested for your application. Further details on request. Male straight – male straight M12 – M12, 4-pole D-coded shielded without cable sleeves

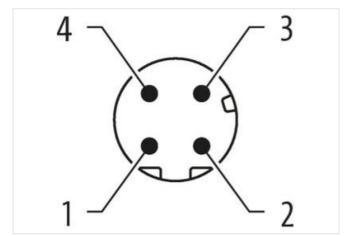
Further cable lengths on request. Plastic housings with good resistance against chemicals and oils.

## Link to Product

Illustration

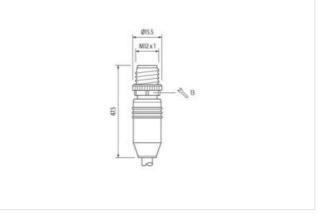






Product may differ from Image





The information in this Product-PDF has been compiled with the utmost care. Liability for the correctness completeness and topicality of the information is restricted to gross negligence. Version: 2024-05-06



Cable length	1,5 m	
Side 1		
Tightening torque	0.6 Nm	
Mounting method	inserted, screwed	
Family construction form	M12	
Thread	M12 x 1	
Cable outlet	straight	
Coding	D	
No. of poles	4	
Width across flats	SW13	
Side 2		
Tightening torque	0,6 Nm	
Mounting method	inserted, screwed	
Family construction form	M12	
Thread	M12 x 1	
Cable outlet	straight	
Coding	D	
No. of poles	4	
Width across flats	SW13	
Commercial data		
ECLASS-6.0	27061801	
ECLASS-7.0	27061801	
ECLASS-8.0	27061801	
ECLASS-9.0	27061801	
ECLASS-10.1	27060307	
ECLASS-11.1	27060307	
ECLASS-12.0	27060307	
ETIM-5.0	EC002599	
customs tariff number	85444290	
GTIN	4048879580281	
Packaging unit	1	
Electrical data   Supply		
Operating voltage DC max.	60 V	
Current operating per contact (UL)	1,5 A	
Current operating per contact max.	1,5 A	
Industrial communication		
	CATE Class D (ISO/IEC 11801-2002) (EN 50172-1)	
Transfer parameters Data transmission rate max.	CAT5, Class D (ISO/IEC 11801:2002), (EN 50173-1) 100 MBit/s	
Industrial communication   Ethernet fun	-	
duplex	Full duplex	
Diagnostics		
Status indication LED	no	
Installation   Connection		
Gender	male	
Device protection   Electrical		
Degree of protection (EN IEC 60529)	IP65, IP67, IP66K	
Additional condition protection degree	inserted, screwed	
Pollution Degree	3	
Rated surge voltage	1,5 kV	
Material group (IEC 60664-1)		
Mechanical data		
renetion in this Dradust DDE has been compiled with the utmost core		

The information in this Product-PDF has been compiled with the utmost care. Liability for the correctness completeness and topicality of the information is restricted to gross negligence. Version: 2024-05-06



Contour for corrugated hose	without
Mechanical data   Material data	
Coating locking	Nickeled
Color housing	black
Vaterial housing	PUR
_ocking material	Zinc die-casting
Mechanical data   Mounting data	instant and an and a first starting
Mounting method	inserted, screwed, Shaking protection
Environmental characteristics   Climatic	
Operating temperature min.	-25 °C
Dperating temperature max.	85 °C
Additional condition temperature range	depending on cable quality
Important installation notes	
Note on strain relief	Protect the connectors by suitable measures from mechanical loads, e.g. by the usage of cable ties.
Note on bending radius	Attention: Observe the permissible bending radii when laying cables, as the IP protection class can be endangered by excessive bending forces.
Conformity	
Product standard	DIN EN 61076-2-101 (M12)
Installation   Cable	
Cable identification	S7V
lacket Color	green
ype of Certificate	cURus
Amount stranding	2
Stranding	2 wires twisted
Amount stranding (type 2)	1
Stranding (type 2)	2 Stranded joints twisted
Cable shielding (type)	copper braid, tinned
Cable shielding (coverage)	75 %
Banding	Foil
vire arrangement	(white, blue), (orange, yellow)
Cable weigth	74,8 g/m
Material jacket	TPE
Freedom from ingredients (jacket)	lead-free, CFC-free, halogen-free
Duter-diameter (jacket)	7,87 mm
Folerance outer diameter (sheath)	±5%
Material wire insulation	HDPE
Amount wires	4
Duter diameter insulation	1,47 mm
Duter diameter tolerance core insulation	±5%
ngredient freeness wire insulation	lead-free, CFC-free, halogen-free
Amount strands (wire)	19
Diameter of single wires	22 AWG
Conductor crosssection (wire)	22 AWG
Aaterial conductor wire	copper stranded wire, tinned
Nominal voltage AC max.	600 V
lin. operating temperature (static)	-40 °C
Max. operating temperature (fixed)	80 °C
JV resistance	DIN EN ISO 4892-2 A
Flame resistance	IEC 60332-2-2   UL 1581 § 1100 FT2   UL 1581 § 1090
chemical resistance	Good, application-related testing
Gasoline resistance	Good, application-related testing
Dil resistance	Good, application-related testing   DIN EN 60811-404

The information in this Product-PDF has been compiled with the utmost care. Liability for the correctness completeness and topicality of the information is restricted to gross negligence. Version: 2024-05-06



Bending radius (fixed)	8 x Outer diameter
Travel speed (C-track)	35 Mio. @ 25 °C
No. of torsion cycles	5 Mio. 25 °C
Torsion stress	± 180 °/m

The information in this Product-PDF has been compiled with the utmost care. Liability for the correctness completeness and topicality of the information is restricted to gross negligence. Version: 2024-05-06