

Valve plug MDC06-4s / MDC06-4s

PUR 4x0.75 bk UL/CSA+drag ch. 3m

Xtreme - Outdoor Male straight - male straight Further cable lengths on request. 6...230 V AC/DC 4-pole without components with cable sleeves

Compatible with: Deutsch DT06-4S

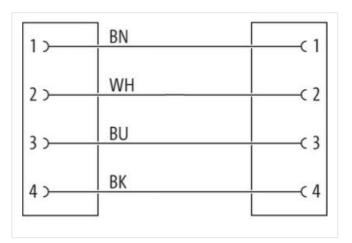
Plastic housings with good resistance against chemicals and oils.

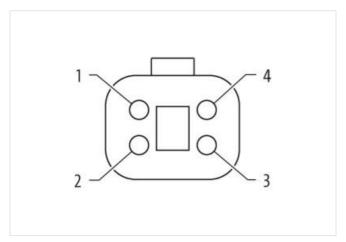
The resistance to aggressive media should be individually tested for your application. Further details on request.

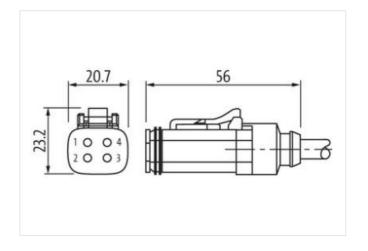
Link to Product

Illustration









Product may differ from Image

Cable length	3 m
Side 1	
Mounting method	inserted



nickel plated Coating contact Family construction form MDC suitable for corrugated tube (internal Ø) 10 mm Material contact Copper alloy No. of poles 4 Side 2 Mounting method inserted Coating contact nickel plated Family construction form MDC No. of poles 4 Commercial data ECLASS-6.0 27279218 ECLASS-7.0 27279218 ECLASS-8.0 27279218 ECLASS-9.0 27060311 ECLASS-10.1 27060312 ECLASS-11.1 27060312 ECLASS-12.0 27060312 ETIM-5.0 EC001855 customs tariff number 85444290 GTIN 4048879815093 Packaging unit Electrical data | Supply Operating voltage AC min. 6 V Operating voltage AC max. 230 V Operating voltage DC min. 6 V Operating voltage DC max. 230 V Current operating per contact max. 8 A Diagnostics Status indication LED no Installation | Connection Family construction form Amphenol AT06-4S Device protection | Electrical Degree of protection (EN IEC 60529) IP68 Additional condition protection degree inserted, screwed Pollution Degree 3 Rated surge voltage 2,5 kV Material group (IEC 60664-1) Ι Additional suppressor without components Mechanical data | Material data Material gasket Silicon Material housing PΑ Mechanical data | Mounting data Looking techniques Snap-in connector Environmental characteristics | Climatic Operating temperature min. -25 °C 85 °C Operating temperature max. depending on cable quality Additional condition temperature range

Installation | Cable



stay connected

AC withstand voltage (wire - wire) 2,5 kV @ 60 s Power frequency withstand voltage (wire - jacket) Min. operating temperature (static) 40 °C Max. operating temperature (fixed) 80 °C / 90 °C @ 10000 h Operation Operating temperature min. (dynamic) -25 °C Operating temperature max. (dynamic) 80 °C / 90 °C @ 10000 h Operation UV resistance DIN EN ISO 4892-2 A Flame resistance IEC 60332-2-2 UL 1581 § 1100 FT2 UL 1581 § 1090 chemical resistance Good, application-related testing Gasoline resistance Good, application-related testing Oil resistance Good, application-related testing DIN EN 60811-404 Bending radius (fixed) 5 x Outer diameter Bending radius (dynamic) 10 x Outer diameter No. of torsion speed 35 cycles/min	Cable identification	569
Jacker Color Special Conflication URus Amount standing 4 vivine livinity Stranding 4 vivine livinity Stranding 5 vivine arrangement brown, black, blue, white 62.7 pm Material jacker PUR Shore hardness jacker PUR Shore hardness jacker PUR Freedom from impredients (jacket) Outer-diameter (jacket) Outer-diameter (jacket) Outer-diameter (jacket) Outer-diameter (insulation PP Amount wires 4 4 4 4 4 4 4 4 4 4 4 4 4		3
Type of Certificate		
Amount stranding 1		
Stranding	*-	
wire arrangement brown, black, blue, white Gable weight 62,7 ym Malerial jacket PUR Shore hardness jacket 90 ± 5 Shore A Guler diameter (jacket) 6,5 mm Tolerance outer diameter (sheath) 1 ± 5 % Malerial wire insulation PP Amount wires 4 Outer diameter insulation 1,88 mm Outer diameter tolerance core insulation 70 ± 5 Shore D Ingredient freeness wire insulation 70 ± 5 Shore D Ingredient freeness wire insulation 70 ± 5 Shore D Ingredient freeness wire insulation 70 ± 5 Shore D Ondrott ordinater folkerance over insulation 70 ± 5 Shore D Ingredient freeness wire insulation 70 ± 5 Shore D Ondrott ordinater folkerance over insulation 70 ± 5 Shore D Ondrott ordinater folkerance over insulation 70 ± 5 Shore D Ingredient freeness wire insulation 70 ± 5 Shore D Ondrottor freeness wire insulation 70 ± 5 Shore D Ingredient freeness wire insulation 70 ± 5 Shore D Ondrottor freeness wire insulation 8 ± 6 Shore D Ingredient freeness wire insulation 70 ± 5 Shore D Ingredient freeness wire insulation 8 ± 7 Shore D Ingredient freeness wire insulation 70 ± 5 Shore D Ingredient freeness wire insulation 70 ± 5 Shore D Ingredient freeness wire insulation 70 ± 5 Shore D Ingredient freeness wire insulation 70 ± 5 Shore D Ingredient freeness wire insulation 70 ± 5 Shore D Ingredient freeness wire insulation 70 ± 5 Shore D Ingredient freeness wire insulation 70 ± 5 Shore D Ingredient freeness wire insulation 70 ± 5 Shore D Ingredient freeness wire insulation 70 ± 5 Shore D Ingredient freeness wire insulation 70 ± 5 Shore D Ingredient freeness wire insulation 70 ± 5 Shore D Ingredient freeness wire insulation 70 ± 5 Shore D Ingredient freeness wire insulation 70 ± 5 Shore D Ingredient freeness wire insulation 70 ± 5 Shore D Ingredient freeness wire insulation 70 ± 5 Shore D Ingredient freeness wire insulation 70 ± 5 Shore D Ingredient freeness wire insulation 70 ± 5 Shore D Ingredient freeness wire insulation 70 ± 5 Shore D Ingredient freeness wire insulation 70 ± 5 Shore D Ingredient freeness wi		
Cable weigith 62,7 g/m Material jacket PUR Shore hardness jacket 90 ± 5 Shore A Freedom from ingredients (jacket) lead-free, cadmium-free, CFC-free, halogen-free, silicone-free Outer-diameter (jacket) 6,5 mm Tolerance outer diameter shealth) ± 5 % Material wire insulation PP Amount wires 4 Outer diameter tolerance core insulation 1,85 mm Outer diameter insulation 1,85 mm Outer diameter tolerance core insulation 70 ± 5 Shore D Underdiant freeness wire insulation 70 ± 5 Shore D Impedient freeness wire insulation 1,85 mm Impedient freeness wire insulation 42 Impedient freeness wire insulation 1,95 mm Conductor of single wires 0,15 mm Conductor of single wires 0,15 mm Conductor byse (wire) 5 franked copper wire, bare Material conductor wire Stranded copper wire, bare Conductor type (wire) 55 mm Traversing distance (C-track) 10 Mio. @ 25 °C Nominal voltage AC max. 300 V		
Material jacket PUR Shore hardness jacket 90 ± 5 Shore A Freedom from Ingredients (jacket) 6.5 mm Tolerance outer diameter (jacket) 6.5 mm Tolerance outer diameter (sheath) ± 5 % Material wire insulation PP Amount wires 4 Outer diameter insulation 1.88 mm Outer diameter insulation 70 ± 5 Shore D Ingredient freeness wire insulation 70 ± 5 Shore D Ingredient freeness wire insulation 188 mm Outer diameter insulation 10 ± 5 % Shore bardness wire insulation 10 ± 5 % Conductor type Wire Shore Bardness wire insulation 1.5 km Conductor typ		
Shore hardness jacket 90 ± 5 Shore A Freedom from ingredients (jacket) lead-free, cadmium-free, CFC-free, halogen-free, silicone-free Under-diameter (jacket) ± 5 % Material wire insulation PP Amount wires 4 Outer diameter insulation 1,85 mm Outer diameter insulation 1,85 mm Outer diameter tolerance core insulation ± 5 % Shore hardness wire insulation 1,85 mm Outer diameter tolerance core insulation ± 5 % Shore hardness wire insulation 10 ± 5 Shore D Ingredient freeness wire insulation lead-free, cadmium-free, CFC-free, halogen-free, silicone-free Amount strands (wire) 42 Diameter of single wires 0,15 mm Conductor rossection (wire) 0,75 mm² Material conductor wire Stranded copper wire, bare Conductor type (wire) strand class 6 Traversing distance (C-track) 10 m @ 25 °C horizontal Traversing distance (C-track) 10 m @ 25 °C Nominal voltage AC max. 300 V Current load capacity (standard) to DIN VDE 0298-4		
Freedom from ingredients (jacket) lead-free, cadmium-free, CFC-free, halogen-free, silicone-free Outer-diameter (jacket) 5,5 mm Tolerance outer diameter (sheath) ± 5 % Material wire insulation PP Amount wires 4 Outer diameter Insulation 1,85 mm Outer diameter Insulation 70 ± 5 Shore D Shore hardness wire insulation 70 ± 5 Shore D Ingredient freeness wire insulation lead-free, cadmium-free, CFC-free, halogen-free, silicone-free Amount strands (wire) 42 Diameter of single wires 0,15 mm Conductor crosssection (wire) 0,75 mm² Material conductor wire 5 Traversing distance (C-track) Conductor type (wire) strand class 6 Traversing distance (C-track) 10 m @ 25 °C horizontal Travel speed (C-track) 10 m @ 25 °C horizontal Nominal voltage AC max. 300 V Current load capacity min. wire 9,6 A Electrical resistance inne constant wire 26 Ω/km @ 20 °C AC withstand voltage (wire - wire) 2,5 kV @ 60 s Power frequency withstand voltage (wire - wire)		
Outer-diameter (jacket) 6,5 mm Tolerance outer diameter (sheath) ± 5 % Material wire insulation PP Amount wires 4 Outer diameter insulation 1,85 mm Outer diameter insulation ± 5 % Shore hardness wire insulation 70 ± 5 Shore D Ingredient freeness wire insulation lead-free, cadmium-free, CFC-free, halogen-free, silicone-free Amount strands (wire) 42 Diameter of single wires 0,15 mm Conductor crosssection (wire) 0,75 mm² Material conductor wire Stranded copper wire, bare Conductor type (wire) strand class 6 Traversing distance (C-track) 10 m @ 25 °C Nominal voltage AC max. 300 V Current load capacity (standard) 10 DIN VDE 0298-4 Current load capacity winh. wire 9,6 A Electrical resistance line constant wire 2,6 kV @ 60 s Power frequency withstand voltage (wire - wire) 2,5 kV @ 60 s Power frequency withstand voltage (wire - wire) 2,5 kV @ 60 s Min. operating temperature (fixed) 90 °C / 90 °C @ 10000 h Operation	•	
Tolerance outer diameter (sheath)		-
Material wire insulation PP Amount wires 4 Outer diameter insulation 1,85 mm Outer diameter tolerance core insulation 2.5 % Shore hardness wire insulation 70 ± 5 Shore D Ingredient freeness wire insulation lead-free, cadmium-free, CFC-free, halogen-free, silicone-free Amount strands (wire) 42 Diameter of single wires 0,15 mm Conductor crosssection (wire) 0,75 mm² Material conductor wire Stranded copper wire, bare Conductor type (wire) strand class 6 Traversing distance (C-track) 10 m @ 25 °C horizontal Traversing distance (C-track) 10 m @ 25 °C horizontal Traversing distance (C-track) 10 Mio. @ 25 °C Nominal voltage AC max. 300 V Current load capacity (standard) to DIN VDE 0298-4 Current load capacity min. wire 9,6 A Electrical resistance line constant wire 26 Ω/km @ 20 °C AC withstand voltage (wire - wire) 2,5 kV @ 60 s Power frequency withstand voltage (wire - wire) 2,5 kV @ 60 s Min. operating temperature (static) -40 °C <td></td> <td></td>		
Amount wires 4 Outer diameter insulation 1,85 mm Outer diameter tolerance core insulation ± 5 % Shore hardness wire insulation 70 ± 5 Shore D Ingredient freeness wire insulation lead-free, cadmium-free, CFC-free, halogen-free, silicone-free Amount strands (wire) 42 Diameter of single wires 0,15 mm Conductor crosssection (wire) 0,75 mm² Material conductor wire Stranded copper wire, bare Conductor type (wire) strand class 6 Traversing distance (C-track) 10 me ≥ 25 °C horizontal Travel speed (C-track) 10 Mio. @ 25 °C Nominal voltage AC max. 300 V Current load capacity (standard) to DIN VDE 0298-4 Current load capacity min. wire 9.6 A Electrical resistance line constant wire 26 D/km @ 20 °C AC withstand voltage (wire - wire) 2.5 kV @ 60 s Power frequency withstand voltage (wire - wire) 2.5 kV @ 60 s Min. operating temperature (static) -40 °C Max. operating temperature (min. (dynamic) -25 °C 100000 h Operation UV resistance DIN EN I		
Outer diameter insulation 1,85 mm Outer diameter tolerance core insulation ± 5 % Shore hardness wire insulation 70 ± 5 Shore D Ingredient freeness wire insulation lead-free, cadmium-free, CFC-free, halogen-free, silicone-free Amount strands (wire) 42 Diameter of single wires 0,15 mm Conductor crossection (wire) 0,75 mm² Material conductor wire Stranded copper wire, bare Conductor type (wire) strand class 6 Traversing distance (C-track) 10 m @ 25 °C horizontal Traver speed (C-track) 10 Mio. @ 25 °C Nominal voltage AC max. 300 V Current load capacity (standard) to DIN VDE 0298-4 Current load capacity min. wire 9.6 A Electrical resistance line constant wire 2.5 kV @ 60 s AC withstand voltage (wire - iacket) 2.5 kV @ 60 s Power frequency withstand voltage (wire - iacket) 2.5 kV @ 60 s Min. operating temperature (static) -40 °C Max. operating temperature (mix.d) 80 °C / 90 °C @ 10000 h Operation UV resistance DIN EN ISO 4892-2 A Flame resistance		
Outer diameter tolerance core insulation ± 5 % Shore hardness wire insulation 70 ± 5 Shore D Ingredient freeness wire insulation lead-free, cadmium-free, CFC-free, halogen-free, silicone-free Amount strands (wire) 42 Diameter of single wires 0,15 mm Conductor crosssection (wire) 0,75 mm² Material conductor wire Stranded copper wire, bare Conductor type (wire) strand class 6 Traversing distance (C-track) 10 m @ 25 °C horizontal Travel speed (C-track) 10 Mio. @ 25 °C Nominal voltage AC max. 300 V Current load capacity min. wire 9.6 A Electrical resistance line constant wire 26 Ω/km @ 20 °C AC withstand voltage (wire - wire) 2,5 kV @ 60 s Power frequency withstand voltage (wire - injecter) 2,5 kV @ 60 s Min. operating temperature (static) 40 °C Max. operating temperature (static) 40 °C Max. operating temperature (min. (dynamic) 225 °C Operating temperature min. (dynamic) 29 °C / 90 °C @ 10000 h Operation UV resistance DIN EN ISO 4892-2 L AS Rame res		
Shore hardness wire insulation 70 ± 5 Shore D Ingredient freeness wire insulation lead-free, cadmium-free, CFC-free, halogen-free, silicone-free Amount strands (wire) 42 Diameter of single wires 0,15 mm Conductor crosssection (wire) 0,75 mm² Material conductor wire Stranded copper wire, bare Conductor type (wire) strand class 6 Traver sing distance (C-track) 10 m @ 25 °C horizontal Traver sing distance (C-track) 10 m @ 25 °C horizontal Travel speed (C-track) 10 m @ 25 °C horizontal Travel speed (C-track) 10 m @ 25 °C horizontal Travel speed (C-track) 10 m @ 25 °C Shorizontal Travel speed (C-track) 10 m @ 25 °C horizontal Travel speed (C-track) 10 m @ 25 °C horizontal Travel speed (C-track) 10 m @ 25 °C horizontal Travel speed (C-track) 10 m @ 25 °C horizontal Travel speed (C-track) 10 m @ 25 °C horizontal Travel speed (C-track) 10 m @ 25 °C horizontal Travel speed (C-track) 10 m @ 25 °C horizontal Travel speed (C-track) 10 m @ 25 °C horizontal Travel speed (C-track) 10 m @ 25 °C horizontal Travel speed (C-track) 10 m @ 25 °C horizontal Travel speed (C-track) 10 m @ 25 °C horizontal Travel speed (C-track) 10 m @ 25 °C horizontal Travel speed (C-track) 10 m @ 25 °C horizontal Travel speed 10 m m m m m m m m m m m m m m m m m m		
Ingredient freeness wire insulation lead-free, cadmium-free, CFC-free, halogen-free, silicone-free Amount strands (wire) 42 Diameter of single wires 0,15 mm Conductor crosssection (wire) 0,75 mm? Material conductor wire Stranded copper wire, bare Conductor type (wire) strand class 6 Traversing distance (C-track) 10 m@ 25 °C horizontal Travel speed (C-track) 10 Mio. @ 25 °C Nominal voltage AC max. 300 V Current load capacity (standard) to DIN VDE 0298-4 Current load capacity (standard) to DIN VDE 0298-4 Current load capacity (wire - wire) 2,5 kV @ 60 s Power frequency withstand voltage (wire - wire) 2,5 kV @ 60 s Power frequency withstand voltage (wire - wire) 40 °C Max. operating temperature (sted) 80 °C / 90 °C @ 10000 h Operation Operating temperature max. (dynamic) 80 °C / 90 °C @ 10000 h Operation UV resistance Inc (dynamic) 80 °C / 90 °C @ 10000 h Operation UV resistance DIN EN ISO 4892-2 A Flame resistance IEC 60332-2-2 UL 1581 § 1100 FT2 UL 1581 § 1090 chemical resistance Good, application-related testing Gasoline resistance Good, application-related testing Gasoline resistance Good, application-related testing Oil resistance Good, application-related testing Bending radius (fixed) 5 x Outer diameter Bending radius (fixed) 10 x Outer diameter Bending radius (foynamic) 10 x Outer diameter No. of torsion cycles 2 Mio.		
Amount strands (wire) 42 Diameter of single wires 0,15 mm Conductor crosssection (wire) 0,75 mm² Material conductor wire Stranded copper wire, bare Conductor type (wire) strand class 6 Traversing distance (C-track) 10 m @ 25 °C horizontal Travel speed (C-track) 10 Mio. @ 25 °C Nominal voltage AC max. 300 V Current load capacity (standard) to DIN VDE 0298-4 Current load capacity min. wire 9,6 A Electrical resistance line constant wire 26 Q/km @ 20 °C AC withstand voltage (wire - wire) 2,5 kV @ 60 s Power frequency withstand voltage (wire - iacket) 2,5 kV @ 60 s Min. operating temperature (istatic) -40 °C Max. operating temperature (fixed) 80 °C / 90 °C @ 10000 h Operation UV resistance DIN EN ISO 4892-2 A Flame resistance IEC 60332-2 2 UL 1581 § 1100 FT2 UL 1581 § 1090 chemical resistance Good, application-related testing Gasoline resistance Good, application-related testing Oil resistance Good, application-related testing DIN EN 60811-404 Be		
Diameter of single wires 0,15 mm Conductor crosssection (wire) 0,75 mm² Material conductor wire Stranded copper wire, bare Conductor type (wire) strand class 6 Traversing distance (C-track) 10 m² 25 °C horizontal Travel speed (C-track) 10 Mio. @ 25 °C Nominal voltage AC max. 300 V Current load capacity (standard) to DIN VDE 0298-4 Current load capacity min. wire 9,6 A Electrical resistance line constant wire 26 Ω/km @ 20 °C AC withstand voltage (wire - wire) 2,5 kV @ 60 s Power frequency withstand voltage (wire - iacket) 2,5 kV @ 60 s Min. operating temperature (fixed) 80 °C / 90 °C @ 10000 h Operation Operating temperature min. (dynamic) -25 °C Operating temperature max. (dynamic) 80 °C / 90 °C @ 10000 h Operation UV resistance DIN EN ISO 4892-2 A Ellame resistance Good, application-related testing Chemical resistance Good, application-related testing Oil resistance Good, application-related testing DIN EN 60811-404 Bending radius (dynamic) 5 × Outer diameter		
Conductor crosssection (wire) 0,75 mm² Material conductor wire Stranded copper wire, bare Conductor type (wire) strand class 6 Traversing distance (C-track) 10 m @ 25 °C horizontal Travel speed (C-track) 10 Mio. @ 25 °C Nominal voltage AC max. 300 V Current load capacity (standard) to DIN VDE 0298-4 Current load capacity min. wire 9,6 A Electrical resistance line constant wire 26 Ω/km @ 20 °C AC withstand voltage (wire - wire) 2,5 kV @ 60 s Power frequency withstand voltage (wire - lacket) 2,5 kV @ 60 s Min. operating temperature (static) -40 °C Max. operating temperature (fixed) 80 °C / 90 °C @ 10000 h Operation Operating temperature min. (dynamic) -25 °C Operating temperature max. (dynamic) 80 °C / 90 °C @ 10000 h Operation UV resistance DIN EN ISO 4892-2 A Flame resistance IEC 60332-2-2 UL 1581 § 1100 FT2 UL 1581 § 1090 chemical resistance Good, application-related testing Gasoline resistance Good, application-related testing DIN EN 60811-404 Bending radius (fixed) 5 × Out		
Material conductor wire Stranded copper wire, bare Conductor type (wire) strand class 6 Traversing distance (C-track) 10 m @ 25 °C horizontal Travel speed (C-track) 10 Mio. @ 25 °C Nominal voltage AC max. 300 V Current load capacity (standard) to DIN VDE 0298-4 Current load capacity min. wire 9,6 A Electrical resistance line constant wire 26 Ω/km @ 20 °C AC withstand voltage (wire - wire) 2,5 kV @ 60 s Power frequency withstand voltage (wire - incket) 40 °C Max. operating temperature (static) -40 °C Max. operating temperature (fixed) 80 °C / 90 °C @ 10000 h Operation Operating temperature min. (dynamic) -25 °C Operating temperature max. (dynamic) 80 °C / 90 °C @ 10000 h Operation UV resistance DIN EN ISO 4892-2 A Flame resistance IEC 60332-2-2 UL 1581 § 1100 FT2 UL 1581 § 1090 chemical resistance Good, application-related testing Gasoline resistance Good, application-related testing Oil resistance Good, application-related testing DIN EN 60811-404 Bending radius (fixed) 5 × Outer diameter No. of torsion cycles 2 Mio. Torsion speed 35 cycles/min		
Conductor type (wire) strand class 6 Traversing distance (C-track) 10 m @ 25 °C horizontal Travel speed (C-track) 10 Mio. @ 25 °C Nominal voltage AC max. 300 V Current load capacity (standard) to DIN VDE 0298-4 Current load capacity min. wire 9,6 A Electrical resistance line constant wire 26 Ω/km @ 20 °C AC withstand voltage (wire - wire) 2,5 kV @ 60 s Power frequency withstand voltage (wire - jacket) 40 °C Min. operating temperature (static) 40 °C Operating temperature (static) 40 °C Operating temperature min. (dynamic) 25 °C Operating temperature min. (dynamic) 80 °C / 90 °C @ 10000 h Operation UV resistance DIN EN ISO 4892-2 A Flame resistance IEC 60332-2-2 UL 1581 § 1100 FT2 UL 1581 § 1090 chemical resistance Good, application-related testing Oil resistance Good, application-related testing Oil resistance Good, application-related testing IDIN EN 60811-404 Bending radius (fixed) 5 × Outer diameter No. of torsion cycles 2 Mio. Torsion speed 35 cycles/min		*
Traversing distance (C-track) 10 m @ 25 °C horizontal Travel speed (C-track) 10 Mio. @ 25 °C Nominal voltage AC max. 300 V Current load capacity (standard) to DIN VDE 0298-4 Current load capacity min. wire 9,6 A Electrical resistance line constant wire 26 \(\Omega \text{Vm} \end{array} \) 60 s Power frequency withstand voltage (wire - wire) 2,5 kV \(\omega \text{00 s} \) Power frequency withstand voltage (wire - diacket) Min. operating temperature (static) 40 °C Max. operating temperature (fixed) 80 °C / 90 °C @ 10000 h Operation Operating temperature min. (dynamic) 25 °C Operating temperature max. (dynamic) UV resistance DIN EN ISO 4892-2 A Flame resistance IEC 60332-2-2 UL 1581 § 1100 FT2 UL 1581 § 1090 chemical resistance Good, application-related testing Gasoline resistance Good, application-related testing Oil resistance Good, application-related testing DIN EN 60811-404 Bending radius (fixed) 5 x Outer diameter Bending radius (dynamic) 10 x Outer diameter No. of torsion cycles 2 Mio. Torsion speed		
Travel speed (C-track) 10 Mio. @ 25 °C Nominal voltage AC max. 300 V Current load capacity (standard) to DIN VDE 0298-4 Current load capacity min. wire 9,6 A Electrical resistance line constant wire 26 Ω/km @ 20 °C AC withstand voltage (wire - wire) 2,5 kV @ 60 s Power frequency withstand voltage (wire - jacket) 2,5 kV @ 60 s Min. operating temperature (static) -40 °C Max. operating temperature (fixed) 80 °C / 90 °C @ 10000 h Operation Operating temperature min. (dynamic) -25 °C Operating temperature max. (dynamic) 80 °C / 90 °C @ 10000 h Operation UV resistance DIN EN ISO 4892-2 A Flame resistance IEC 60332-2-2 UL 1581 § 1100 FT2 UL 1581 § 1090 chemical resistance Good, application-related testing Gasoline resistance Good, application-related testing Oil resistance Good, application-related testing DIN EN 60811-404 Bending radius (fixed) 5 x Outer diameter Bending radius (dynamic) 10 x Outer diameter No. of torsion cycles 2 Mio. Torsion speed 35 cycles/min <td></td> <td></td>		
Nominal voltage AC max. 300 V Current load capacity (standard) to DIN VDE 0298-4 Current load capacity min. wire 9,6 A Electrical resistance line constant wire 26 Ω/km @ 20 °C AC withstand voltage (wire - wire) 2,5 kV @ 60 s Power frequency withstand voltage (wire - jacket) Min. operating temperature (static) AC °C Max. operating temperature (fixed) 80 °C / 90 °C @ 10000 h Operation Operating temperature min. (dynamic) Operating temperature max. (dynamic) UV resistance DIN EN ISO 4892-2 A Flame resistance IEC 60332-2-2 UL 1581 § 1100 FT2 UL 1581 § 1090 chemical resistance Good, application-related testing Gasoline resistance Good, application-related testing Oil resistance Good, application-related testing Bending radius (fixed) 5 x Outer diameter Bending radius (dynamic) 10 x Outer diameter No. of torsion cycles 35 cycles/min		· · · · · · · · · · · · · · · · · · ·
Current load capacity (standard) to DIN VDE 0298-4 Current load capacity min. wire 9,6 A Electrical resistance line constant wire 26 Ω/km @ 20 °C AC withstand voltage (wire - wire) 2,5 kV @ 60 s Power frequency withstand voltage (wire - iacket) 40 °C Min. operating temperature (static) -40 °C Max. operating temperature (fixed) 80 °C / 90 °C @ 10000 h Operation Operating temperature min. (dynamic) -25 °C Operating temperature max. (dynamic) 80 °C / 90 °C @ 10000 h Operation UV resistance DIN EN ISO 4892-2 A Flame resistance IEC 60332-2-2 UL 1581 § 1100 FT2 UL 1581 § 1090 chemical resistance Good, application-related testing Gasoline resistance Good, application-related testing Oil resistance Good, application-related testing DIN EN 60811-404 Bending radius (fixed) 5 x Outer diameter Bending radius (dynamic) 10 x Outer diameter No. of torsion cycles 2 Mio. Torsion speed 35 cycles/min		
Current load capacity min. wire 9,6 A Electrical resistance line constant wire 26 Ω/km @ 20 °C AC withstand voltage (wire - wire) 2,5 kV @ 60 s Power frequency withstand voltage (wire - jacket) -40 °C Max. operating temperature (fixed) 80 °C / 90 °C @ 10000 h Operation Operating temperature min. (dynamic) -25 °C Operating temperature max. (dynamic) 80 °C / 90 °C @ 10000 h Operation UV resistance DIN EN ISO 4892-2 A Flame resistance IEC 60332-2-2 UL 1581 § 1100 FT2 UL 1581 § 1090 chemical resistance Good, application-related testing Gasoline resistance Good, application-related testing Oil resistance Good, application-related testing DIN EN 60811-404 Bending radius (fixed) 5 x Outer diameter Bending radius (dynamic) 10 x Outer diameter No. of torsion cycles 2 Mio. Torsion speed 35 cycles/min		
Electrical resistance line constant wire 26 Ω/km @ 20 °C AC withstand voltage (wire - wire) 2,5 kV @ 60 s Power frequency withstand voltage (wire - jacket) 2,5 kV @ 60 s Min. operating temperature (static) -40 °C Max. operating temperature (fixed) 80 °C / 90 °C @ 10000 h Operation Operating temperature min. (dynamic) -25 °C Operating temperature max. (dynamic) 80 °C / 90 °C @ 10000 h Operation UV resistance DIN EN ISO 4892-2 A Flame resistance IEC 60332-2-2 UL 1581 § 1100 FT2 UL 1581 § 1090 chemical resistance Good, application-related testing Gasoline resistance Good, application-related testing Oil resistance Good, application-related testing DIN EN 60811-404 Bending radius (fixed) 5 x Outer diameter Bending radius (dynamic) 10 x Outer diameter No. of torsion cycles 2 Mio. Torsion speed 35 cycles/min		to DIN VDE 0298-4
AC withstand voltage (wire - wire) 2,5 kV @ 60 s Power frequency withstand voltage (wire - jacket) Min. operating temperature (static) 40 °C Max. operating temperature (fixed) Operating temperature min. (dynamic) Operating temperature min. (dynamic) Operating temperature max. (dynamic) Operating temperature max. (dynamic) Bo °C / 90 °C @ 10000 h Operation UV resistance DIN EN ISO 4892-2 A Flame resistance IEC 60332-2-2 UL 1581 § 1100 FT2 UL 1581 § 1090 chemical resistance Good, application-related testing Gasoline resistance Good, application-related testing Oil resistance Good, application-related testing DIN EN 60811-404 Bending radius (fixed) 5 x Outer diameter Bending radius (dynamic) 10 x Outer diameter No. of torsion cycles 2 Mio. Torsion speed	Current load capacity min. wire	·
Power frequency withstand voltage (wire - jacket) Min. operating temperature (static) Max. operating temperature (fixed) Max. operating temperature min. (dynamic) -25 °C Operating temperature max. (dynamic) Bo °C / 90 °C @ 10000 h Operation UV resistance DIN EN ISO 4892-2 A Flame resistance IEC 60332-2-2 UL 1581 § 1100 FT2 UL 1581 § 1090 chemical resistance Good, application-related testing Gasoline resistance Good, application-related testing Oil resistance Good, application-related testing DIN EN 60811-404 Bending radius (fixed) 5 x Outer diameter Bending radius (dynamic) 10 x Outer diameter No. of torsion cycles 2 Mio. Torsion speed 35 cycles/min	Electrical resistance line constant wire	-
Min. operating temperature (static) Max. operating temperature (fixed) Max. operation (f	AC withstand voltage (wire - wire)	2,5 kV @ 60 s
Max. operating temperature (fixed) Operating temperature min. (dynamic) -25 °C Operating temperature max. (dynamic) 80 °C / 90 °C @ 10000 h Operation UV resistance DIN EN ISO 4892-2 A Flame resistance IEC 60332-2-2 UL 1581 § 1100 FT2 UL 1581 § 1090 chemical resistance Good, application-related testing Gasoline resistance Good, application-related testing Oil resistance Good, application-related testing DIN EN 60811-404 Bending radius (fixed) 5 x Outer diameter Bending radius (dynamic) 10 x Outer diameter No. of torsion cycles 2 Mio. Torsion speed	Power frequency withstand voltage (wire - jacket)	2,5 kV @ 60 s
Operating temperature min. (dynamic) Operating temperature max. (dynamic) 80 °C / 90 °C @ 10000 h Operation UV resistance DIN EN ISO 4892-2 A Flame resistance IEC 60332-2-2 UL 1581 § 1100 FT2 UL 1581 § 1090 chemical resistance Good, application-related testing Gasoline resistance Good, application-related testing Oil resistance Good, application-related testing Oil resistance Good, application-related testing DIN EN 60811-404 Bending radius (fixed) 5 x Outer diameter Bending radius (dynamic) 10 x Outer diameter No. of torsion cycles 2 Mio. Torsion speed 35 cycles/min	Min. operating temperature (static)	-40 °C
Operating temperature max. (dynamic) 80 °C / 90 °C @ 10000 h Operation UV resistance DIN EN ISO 4892-2 A Flame resistance IEC 60332-2-2 UL 1581 § 1100 FT2 UL 1581 § 1090 chemical resistance Good, application-related testing Gasoline resistance Good, application-related testing Oil resistance Good, application-related testing DIN EN 60811-404 Bending radius (fixed) 5 x Outer diameter Bending radius (dynamic) 10 x Outer diameter No. of torsion cycles 2 Mio. Torsion speed 35 cycles/min	Max. operating temperature (fixed)	80 °C / 90 °C @ 10000 h Operation
UV resistance DIN EN ISO 4892-2 A Flame resistance IEC 60332-2-2 UL 1581 § 1100 FT2 UL 1581 § 1090 chemical resistance Good, application-related testing Gasoline resistance Good, application-related testing Oil resistance Good, application-related testing DIN EN 60811-404 Bending radius (fixed) 5 x Outer diameter Bending radius (dynamic) 10 x Outer diameter No. of torsion cycles 2 Mio. Torsion speed 35 cycles/min	Operating temperature min. (dynamic)	-25 °C
Flame resistance IEC 60332-2-2 UL 1581 § 1100 FT2 UL 1581 § 1090 chemical resistance Good, application-related testing Gasoline resistance Good, application-related testing Oil resistance Good, application-related testing DIN EN 60811-404 Bending radius (fixed) 5 x Outer diameter Bending radius (dynamic) 10 x Outer diameter No. of torsion cycles 2 Mio. Torsion speed 35 cycles/min	Operating temperature max. (dynamic)	80 °C / 90 °C @ 10000 h Operation
Chemical resistance Good, application-related testing Gasoline resistance Good, application-related testing Oil resistance Good, application-related testing DIN EN 60811-404 Bending radius (fixed) 5 x Outer diameter Bending radius (dynamic) 10 x Outer diameter No. of torsion cycles 2 Mio. Torsion speed 35 cycles/min	UV resistance	DIN EN ISO 4892-2 A
Gasoline resistance Good, application-related testing Oil resistance Good, application-related testing DIN EN 60811-404 Bending radius (fixed) 5 x Outer diameter Bending radius (dynamic) 10 x Outer diameter No. of torsion cycles 2 Mio. Torsion speed 35 cycles/min	Flame resistance	IEC 60332-2-2 UL 1581 § 1100 FT2 UL 1581 § 1090
Oil resistance Good, application-related testing DIN EN 60811-404 Bending radius (fixed) 5 x Outer diameter Bending radius (dynamic) 10 x Outer diameter No. of torsion cycles 2 Mio. Torsion speed 35 cycles/min	chemical resistance	Good, application-related testing
Bending radius (fixed) 5 x Outer diameter Bending radius (dynamic) 10 x Outer diameter No. of torsion cycles 2 Mio. Torsion speed 35 cycles/min	Gasoline resistance	Good, application-related testing
Bending radius (dynamic) 10 x Outer diameter No. of torsion cycles 2 Mio. Torsion speed 35 cycles/min	Oil resistance	Good, application-related testing DIN EN 60811-404
No. of torsion cycles 2 Mio. Torsion speed 35 cycles/min	Bending radius (fixed)	5 x Outer diameter
Torsion speed 35 cycles/min	Bending radius (dynamic)	10 x Outer diameter
	No. of torsion cycles	2 Mio.
Torsion stress ± 180 °/m	Torsion speed	35 cycles/min
	Torsion stress	± 180 °/m