

## Valve plug MJC 90° with cable V2A

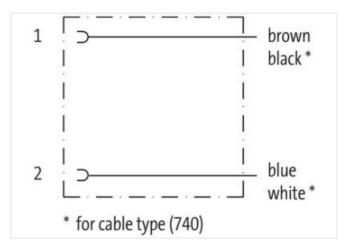
PUR 2x0.75 bk UL/CSA+drag ch. 1.5m

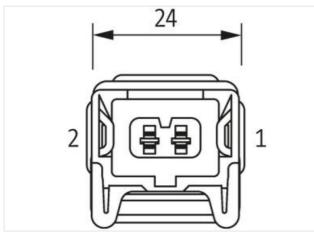
Xtreme - Outdoor Female 90° 0...230 V AC/DC without components Stainless steel 1.4305 (V2A) Plastic housings with good resistance against chemicals and oils. The resistance to aggressive media should be individually tested for your application. Further details on request. Further cable lengths on request.

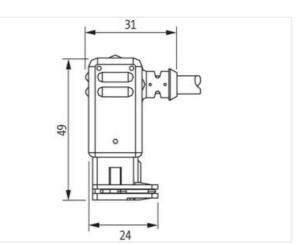
## Link to Product

Illustration









Product may differ from Image

Cable length	1,5 m	
Commercial data		
ECLASS-6.0	27279218	
ECLASS-7.0	27279218	
ECLASS-8.0	27279218	
ECLASS-9.0	27060311	

The information in this Product-PDF has been compiled with the utmost care. Liability for the correctness completeness and topicality of the information is restricted to gross negligence. Version: 2024-05-05

Murrelektronik GmbH | Falkenstraße 3 | 71570 Oppenweiler | Fon +49 (71 91) 47-0 | Fax +49 (71 91) 47-491000 | shop@murrelektronik.com | shop.murrelektronik.com



ECLASS-10.1	27060312
ECLASS-11.1	27060312
ECLASS-12.0	27060312
ETIM-5.0	EC001855
customs tariff number	85444290
GTIN	4048879305006
Packaging unit	1
Electrical data   Supply	
Operating voltage AC max.	230 V
Operating voltage DC max.	230 V
Current operating per contact max.	4 A
Device protection   Electrical	
Degree of protection (EN IEC 60529)	IP65
Additional condition protection degree	inserted, locked
Device protection   Media	
Flame resistance	flame retardant
Mechanical data   Material data	
Color housing	black
Material housing	Plastic
Locking material	Stainless steel 1.4305 (V2A)
Environmental characteristics   Climatic	
Operating temperature min.	-25 °C
Operating temperature max.	85 °C
Additional condition temperature range	depending on cable quality
Important installation notes	
Note on strain relief	Protect the connectors by suitable measures from mechanical loads, e.g. by the usage of cable ties.
Note on bending radius	Attention: Observe the permissible bending radii when laying cables, as the IP protection class can be endangered by excessive bending forces.
Installation   Cable	
Cable identification	754
Cable Type	3
Jacket Color	black
Type of Certificate	cURus
Amount stranding	1
Stranding	2 wires twisted
wire arrangement	brown, blue
Traversing distance (C-track)	
Cable weigth	10 m @ 25 °C   horizontal
	40,7 g/m
Material jacket	
Material jacket Shore hardness jacket	40,7 g/m
	40,7 g/m PUR
Shore hardness jacket	40,7 g/m PUR 90 ± 5 Shore A
Shore hardness jacket Freedom from ingredients (jacket)	40,7 g/m PUR 90 ± 5 Shore A lead-free, cadmium-free, CFC-free, halogen-free, silicone-free
Shore hardness jacket Freedom from ingredients (jacket) Outer-diameter (jacket)	40,7 g/m PUR 90 ± 5 Shore A lead-free, cadmium-free, CFC-free, halogen-free, silicone-free 5 mm
Shore hardness jacket Freedom from ingredients (jacket) Outer-diameter (jacket) Tolerance outer diameter (sheath)	40,7 g/m   PUR   90 ± 5 Shore A   lead-free, cadmium-free, CFC-free, halogen-free, silicone-free   5 mm   ± 5 %
Shore hardness jacket Freedom from ingredients (jacket) Outer-diameter (jacket) Tolerance outer diameter (sheath) Material wire insulation	40,7 g/m   PUR   90 ± 5 Shore A   lead-free, cadmium-free, CFC-free, halogen-free, silicone-free   5 mm   ± 5 %   PP
Shore hardness jacket Freedom from ingredients (jacket) Outer-diameter (jacket) Tolerance outer diameter (sheath) Material wire insulation Amount wires	40,7 g/m   PUR   90 ± 5 Shore A   lead-free, cadmium-free, CFC-free, halogen-free, silicone-free   5 mm   ± 5 %   PP   2
Shore hardness jacket Freedom from ingredients (jacket) Outer-diameter (jacket) Tolerance outer diameter (sheath) Material wire insulation Amount wires Outer diameter insulation	40,7 g/m   PUR   90 ± 5 Shore A   lead-free, cadmium-free, CFC-free, halogen-free   5 mm   ± 5 %   PP   2   1,7 mm
Shore hardness jacket Freedom from ingredients (jacket) Outer-diameter (jacket) Tolerance outer diameter (sheath) Material wire insulation Amount wires Outer diameter insulation Outer diameter tolerance core insulation	40,7 g/m   PUR   90 ± 5 Shore A   lead-free, cadmium-free, CFC-free, halogen-free, silicone-free   5 mm   ± 5 %   PP   2   1,7 mm   ± 5 %
Shore hardness jacket   Freedom from ingredients (jacket)   Outer-diameter (jacket)   Tolerance outer diameter (sheath)   Material wire insulation   Amount wires   Outer diameter insulation   Outer diameter tolerance core insulation   Shore hardness wire insulation	40,7 g/m   PUR   90 ± 5 Shore A   lead-free, cadmium-free, CFC-free, halogen-free, silicone-free   5 mm   ± 5 %   PP   2   1,7 mm   ± 5 %   70 ± 5 Shore D
Shore hardness jacket   Freedom from ingredients (jacket)   Outer-diameter (jacket)   Tolerance outer diameter (sheath)   Material wire insulation   Amount wires   Outer diameter tolerance core insulation   Shore hardness wire insulation   Ingredient freeness wire insulation	40,7 g/m   PUR   90 ± 5 Shore A   lead-free, cadmium-free, CFC-free, halogen-free   5 mm   ± 5 %   PP   2   1,7 mm   ± 5 %   70 ± 5 Shore D   lead-free, cadmium-free, CFC-free, halogen-free, silicone-free

The information in this Product-PDF has been compiled with the utmost care. Liability for the correctness completeness and topicality of the information is restricted to gross negligence. Version: 2024-05-05

Murrelektronik GmbH | Falkenstraße 3 | 71570 Oppenweiler | Fon +49 (71 91) 47-0 | Fax +49 (71 91) 47-491000 | shop@murrelektronik.com | shop.murrelektronik.com



Material conductor wire	Stranded copper wire, bare
Conductor type (wire)	strand class 6
Nominal voltage AC max.	300 V
Current load capacity (standard)	to DIN VDE 0298-4
Current load capacity min. wire	12 A
Electrical resistance line constant wire	26 Ω/km @ 20 °C
AC withstand voltage (wire - wire)	2,5 kV @ 60 s
Power frequency withstand voltage (wire - jacket)	2,5 kV @ 60 s
Min. operating temperature (static)	-40 °C
Max. operating temperature (fixed)	80 °C / 90 °C @ 10000 h Operation
Operating temperature min. (dynamic)	-25 °C
Operating temperature max. (dynamic)	80 °C / 90 °C @ 10000 h Operation
UV resistance	DIN EN ISO 4892-2 A
Flame resistance	UL 1581 § 1090   UL 1581 § 1100 FT2   IEC 60332-2-2
chemical resistance	Good, application-related testing
Gasoline resistance	Good, application-related testing
Oil resistance	DIN EN 60811-404   Good, application-related testing
Bending radius (fixed)	5 x Outer diameter
Bending radius (dynamic)	10 x Outer diameter
Travel speed (C-track)	10 Mio. @ 25 °C
No. of torsion cycles	2 Mio.
Torsion stress	± 180 °/m
Torsion speed	35 cycles/min

The information in this Product-PDF has been compiled with the utmost care. Liability for the correctness completeness and topicality of the information is restricted to gross negligence. Version: 2024-05-05

Murrelektronik GmbH | Falkenstraße 3 | 71570 Oppenweiler | Fon +49 (71 91) 47-0 | Fax +49 (71 91) 47-491000 | shop@murrelektronik.com | shop.murrelektronik.com