

Valve plug MJC 90° with cable V2A

PUR 2x0.75 bk 10m

Xtreme - Outdoor Female 90° 0...230 V AC/DC without components Stainless steel 1.4305 (V2A)

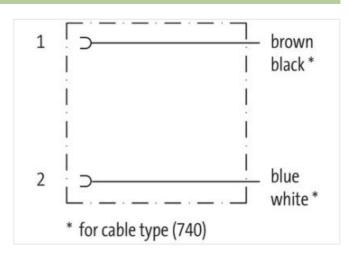
Plastic housings with good resistance against chemicals and oils.

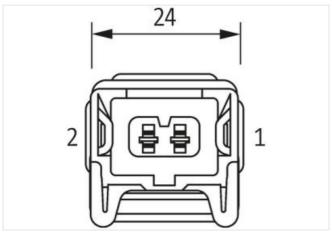
The resistance to aggressive media should be individually tested for your application. Further details on request. Further cable lengths on request.

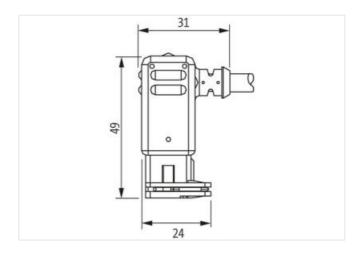
Link to Product

Illustration









Product may differ from Image

Cable length	10 m
Commercial data	
ECLASS-6.0	27279218
ECLASS-7.0	27279218
ECLASS-8.0	27279218
ECLASS-9.0	27060311



stay connected

ECLASS-10.1	27060312
ECLASS-10.1	****
ECLASS-11.1 ECLASS-12.0	27060312 27060312
ETIM-5.0	
customs tariff number	EC001855 85444290
GTIN	4048879312585
Packaging unit	1
	'
Electrical data Supply	
Operating voltage AC max.	230 V
Operating voltage DC max.	230 V
Current operating per contact max.	4 A
Device protection Electrical	
Degree of protection (EN IEC 60529)	IP65
Additional condition protection degree	inserted, locked
Device protection Media	
Flame resistance	flame retardant
Mechanical data Material data	
Color housing	black
Material housing	Plastic
Locking material	Stainless steel 1.4305 (V2A)
Environmental characteristics Climatic	
Operating temperature min.	-25 °C
Operating temperature max.	85 °C
Additional condition temperature range	depending on cable quality
	depending on cable quality
Important installation notes	
Note on strain relief	Protect the connectors by suitable measures from mechanical loads, e.g. by the usage of cable ties.
Note on bending radius	Attention: Observe the permissible bending radii when laying cables, as the IP protection class can be endangered by excessive bending forces.
	Attention: Observe the permissible bending radii when laying cables, as the IP protection class can be
Note on bending radius	Attention: Observe the permissible bending radii when laying cables, as the IP protection class can be
Note on bending radius Installation Cable	Attention: Observe the permissible bending radii when laying cables, as the IP protection class can be endangered by excessive bending forces.
Note on bending radius Installation Cable Cable identification	Attention: Observe the permissible bending radii when laying cables, as the IP protection class can be endangered by excessive bending forces. 750
Note on bending radius Installation Cable Cable identification Jacket Color	Attention: Observe the permissible bending radii when laying cables, as the IP protection class can be endangered by excessive bending forces. 750 black
Note on bending radius Installation Cable Cable identification Jacket Color Amount stranding	Attention: Observe the permissible bending radii when laying cables, as the IP protection class can be endangered by excessive bending forces. 750 black
Note on bending radius Installation Cable Cable identification Jacket Color Amount stranding Stranding	Attention: Observe the permissible bending radii when laying cables, as the IP protection class can be endangered by excessive bending forces. 750 black 1 2 wires twisted
Note on bending radius Installation Cable Cable identification Jacket Color Amount stranding Stranding Stranding factor min. Stranding factor max. wire arrangement	Attention: Observe the permissible bending radii when laying cables, as the IP protection class can be endangered by excessive bending forces. 750 black 1 2 wires twisted 75 mm 75 mm brown, blue
Note on bending radius Installation Cable Cable identification Jacket Color Amount stranding Stranding Stranding factor min. Stranding factor max. wire arrangement Cable weigth	Attention: Observe the permissible bending radii when laying cables, as the IP protection class can be endangered by excessive bending forces. 750 black 1 2 wires twisted 75 mm 75 mm brown, blue 48,4 g/m
Note on bending radius Installation Cable Cable identification Jacket Color Amount stranding Stranding Stranding factor min. Stranding factor max. wire arrangement Cable weigth Material jacket	Attention: Observe the permissible bending radii when laying cables, as the IP protection class can be endangered by excessive bending forces. 750 black 1 2 wires twisted 75 mm 75 mm brown, blue 48,4 g/m PUR
Note on bending radius Installation Cable Cable identification Jacket Color Amount stranding Stranding Stranding factor min. Stranding factor max. wire arrangement Cable weigth Material jacket Shore hardness jacket	Attention: Observe the permissible bending radii when laying cables, as the IP protection class can be endangered by excessive bending forces. 750 black 1 2 wires twisted 75 mm 75 mm brown, blue 48,4 g/m PUR 85 Shore A
Note on bending radius Installation Cable Cable identification Jacket Color Amount stranding Stranding Stranding factor min. Stranding factor max. wire arrangement Cable weigth Material jacket Shore hardness jacket Freedom from ingredients (jacket)	Attention: Observe the permissible bending radii when laying cables, as the IP protection class can be endangered by excessive bending forces. 750 black 1 2 wires twisted 75 mm 75 mm brown, blue 48,4 g/m PUR 85 Shore A lead-free, CFC-free
Installation Cable Cable identification Jacket Color Amount stranding Stranding Stranding factor min. Stranding factor max. wire arrangement Cable weigth Material jacket Shore hardness jacket Freedom from ingredients (jacket) Outer-diameter (jacket)	Attention: Observe the permissible bending radii when laying cables, as the IP protection class can be endangered by excessive bending forces. 750 black 1 2 wires twisted 75 mm 75 mm brown, blue 48,4 g/m PUR 85 Shore A lead-free, CFC-free 5,9 mm
Installation Cable Cable identification Jacket Color Amount stranding Stranding Stranding factor min. Stranding factor max. wire arrangement Cable weigth Material jacket Shore hardness jacket Freedom from ingredients (jacket) Outer-diameter (jacket) Tolerance outer diameter (sheath)	Attention: Observe the permissible bending radii when laying cables, as the IP protection class can be endangered by excessive bending forces. 750 black 1 2 wires twisted 75 mm 75 mm brown, blue 48,4 g/m PUR 85 Shore A lead-free, CFC-free 5,9 mm ± 5 %
Note on bending radius Installation Cable Cable identification Jacket Color Amount stranding Stranding Stranding factor min. Stranding factor max. wire arrangement Cable weigth Material jacket Shore hardness jacket Freedom from ingredients (jacket) Outer-diameter (jacket) Tolerance outer diameter (sheath) Material inner jacket	Attention: Observe the permissible bending radii when laying cables, as the IP protection class can be endangered by excessive bending forces. 750 black 1 2 wires twisted 75 mm 75 mm brown, blue 48,4 g/m PUR 85 Shore A lead-free, CFC-free 5,9 mm ± 5 % PVC
Installation Cable Cable identification Jacket Color Amount stranding Stranding Stranding factor min. Stranding factor max. wire arrangement Cable weigth Material jacket Shore hardness jacket Freedom from ingredients (jacket) Outer-diameter (jacket) Tolerance outer diameter (sheath) Material inner jacket Color (inner jacket)	Attention: Observe the permissible bending radii when laying cables, as the IP protection class can be endangered by excessive bending forces. 750 black 1 2 wires twisted 75 mm 75 mm brown, blue 48,4 g/m PUR 85 Shore A lead-free, CFC-free 5,9 mm ± 5 % PVC gray
Installation Cable Cable identification Jacket Color Amount stranding Stranding Stranding factor min. Stranding factor max. wire arrangement Cable weigth Material jacket Shore hardness jacket Freedom from ingredients (jacket) Outer-diameter (jacket) Tolerance outer diameter (sheath) Material inner jacket Color (inner jacket) Material wire insulation	Attention: Observe the permissible bending radii when laying cables, as the IP protection class can be endangered by excessive bending forces. 750 black 1 2 wires twisted 75 mm 75 mm brown, blue 48,4 g/m PUR 85 Shore A lead-free, CFC-free 5,9 mm ± 5 % PVC gray PVC
Installation Cable Cable identification Jacket Color Amount stranding Stranding Stranding factor min. Stranding factor max. wire arrangement Cable weigth Material jacket Shore hardness jacket Freedom from ingredients (jacket) Outer-diameter (jacket) Tolerance outer diameter (sheath) Material inner jacket Color (inner jacket) Material wire insulation Amount wires	Attention: Observe the permissible bending radii when laying cables, as the IP protection class can be endangered by excessive bending forces. 750 black 1 2 wires twisted 75 mm 75 mm brown, blue 48,4 g/m PUR 85 Shore A lead-free, CFC-free 5,9 mm ± 5 % PVC gray PVC
Installation Cable Cable identification Jacket Color Amount stranding Stranding Stranding factor min. Stranding factor max. wire arrangement Cable weigth Material jacket Shore hardness jacket Freedom from ingredients (jacket) Outer-diameter (jacket) Tolerance outer diameter (sheath) Material inner jacket Color (inner jacket) Material wire insulation Amount wires Outer diameter insulation	Attention: Observe the permissible bending radii when laying cables, as the IP protection class can be endangered by excessive bending forces. 750 black 1 2 wires twisted 75 mm 75 mm brown, blue 48,4 g/m PUR 85 Shore A lead-free, CFC-free 5,9 mm ± 5 % PVC gray PVC 2 2 mm
Installation Cable Cable identification Jacket Color Amount stranding Stranding Stranding factor min. Stranding factor max. wire arrangement Cable weigth Material jacket Shore hardness jacket Freedom from ingredients (jacket) Outer-diameter (jacket) Tolerance outer diameter (sheath) Material inner jacket Color (inner jacket) Material wire insulation Amount wires Outer diameter tolerance core insulation	Attention: Observe the permissible bending radii when laying cables, as the IP protection class can be endangered by excessive bending forces. 750 black 1 2 wires twisted 75 mm 75 mm brown, blue 48,4 g/m PUR 85 Shore A lead-free, CFC-free 5,9 mm ± 5 % PVC gray PVC 2 2 mm ± 5 %
Installation Cable Cable identification Jacket Color Amount stranding Stranding Stranding factor min. Stranding factor max. wire arrangement Cable weigth Material jacket Shore hardness jacket Freedom from ingredients (jacket) Outer-diameter (jacket) Tolerance outer diameter (sheath) Material inner jacket Color (inner jacket) Material wire insulation Amount wires Outer diameter tolerance core insulation Shore hardness wire insulation	Attention: Observe the permissible bending radii when laying cables, as the IP protection class can be endangered by excessive bending forces. 750 black 1 2 wires twisted 75 mm brown, blue 48,4 g/m PUR 85 Shore A lead-free, CFC-free 5,9 mm ± 5 % PVC gray PVC 2 2 mm ± 5 % 92 Shore A
Installation Cable Cable identification Jacket Color Amount stranding Stranding Stranding factor min. Stranding factor max. wire arrangement Cable weigth Material jacket Shore hardness jacket Freedom from ingredients (jacket) Outer-diameter (jacket) Tolerance outer diameter (sheath) Material inner jacket Color (inner jacket) Material wire insulation Amount wires Outer diameter tolerance core insulation Shore hardness wire insulation Ingredient freeness wire insulation	Attention: Observe the permissible bending radii when laying cables, as the IP protection class can be endangered by excessive bending forces. 750 black 1 2 wires twisted 75 mm 75 mm brown, blue 48,4 g/m PUR 85 Shore A lead-free, CFC-free 5,9 mm ± 5 % PVC gray PVC 2 2 mm ± 5 % 92 Shore A lead-free, CFC-free
Installation Cable Cable identification Jacket Color Amount stranding Stranding Stranding factor min. Stranding factor max. wire arrangement Cable weigth Material jacket Shore hardness jacket Freedom from ingredients (jacket) Outer-diameter (jacket) Tolerance outer diameter (sheath) Material inner jacket Color (inner jacket) Material wire insulation Amount wires Outer diameter tolerance core insulation Shore hardness wire insulation	Attention: Observe the permissible bending radii when laying cables, as the IP protection class can be endangered by excessive bending forces. 750 black 1 2 wires twisted 75 mm brown, blue 48,4 g/m PUR 85 Shore A lead-free, CFC-free 5,9 mm ± 5 % PVC gray PVC 2 2 mm ± 5 % 92 Shore A

The information in this Product-PDF has been compiled with the utmost care. Liability for the correctness completeness and topicality of the information is restricted to gross negligence. Version: 2024-05-16



stay connected

Conductor crosssection (wire)	0,75 mm²
Material conductor wire	Stranded copper wire, bare
Conductor type (wire)	Strand class 5
Nominal voltage AC max.	300 V
Current load capacity (standard)	to DIN VDE 0298-4
Current load capacity min. wire	12 A
Electrical resistance line constant wire	26 Ω/km @ 20 °C
AC withstand voltage (wire - wire)	2 kV @ 60 s
Power frequency withstand voltage (wire - jacket)	2 kV @ 60 s
Min. operating temperature (static)	-40 °C
Max. operating temperature (fixed)	80 °C
Operating temperature min. (dynamic)	-5 °C
Operating temperature max. (dynamic)	80 °C
UV resistance	DIN EN ISO 4892-2 A
Flame resistance	UL 1581 § 1100 FT2 IEC 60332-2-2 UL 1581 § 1090
chemical resistance	Good, application-related testing
Gasoline resistance	Good, application-related testing
Oil resistance	Good, application-related testing DIN EN 60811-404
Bending radius (dynamic)	15 x Outer diameter