

M12 male 90° A-cod. with cable F&B Pro

TPE-S 4x0.34 bu UL robot+drag ch. 7.5m

Plug Connectors for Food & Beverage Further cable lengths on request. Male 90° M12 F&B Pro 4-pole Screw, Stainless Steel 1.4404 (V4A) without cable sleeves IP69K

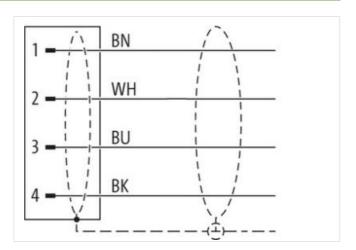
Plastic housings with good resistance against chemicals and oils.

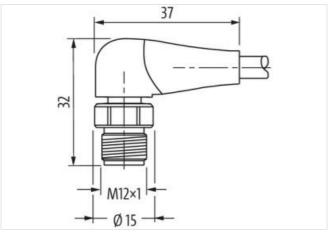
The resistance to aggressive media should be individually tested for your application. Further details on request.

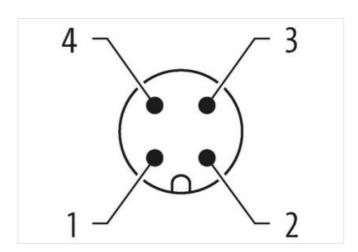
Link to Product

Illustration









Product may differ from Image





stay connected

| Cable length | 7,5 m |
|--|------------------------------|
| Side 1 | |
| Tightening torque | 0,6 Nm |
| Mounting method | inserted, screwed |
| Coating contact | gold plated |
| Family construction form | M12 |
| Thread | M12 x 1 |
| Coding | A |
| Material contact | Copper alloy |
| No. of poles | 4 |
| Width across flats | SW14 |
| Degree of protection (EN IEC 60529) | IP65, IP68, IP69K |
| Side 2 | |
| Stripping length (jacket) | 20 mm |
| Coating contact | gold plated |
| Commercial data | |
| ECLASS-6.0 | 27279218 |
| ECLASS-6.1 | 27279218 |
| ECLASS-7.0 | 27279218 |
| ECLASS-7.0 | 27279218 |
| ECLASS-9.0 | 27060311 |
| ECLASS-10.1 | 27060311 |
| ECLASS-11.1 | 27060311 |
| ECLASS-12.0 | 27060311 |
| ETIM-5.0 | EC001855 |
| customs tariff number | 85444290 |
| GTIN | 4048879739115 |
| Packaging unit | 1 |
| Electrical data Supply | |
| Operating voltage AC max. | 250 V |
| Operating voltage DC max. | 250 V |
| Operating voltage AC (UL-listed) | 30 V |
| Operating voltage DC (UL-listed) | 30 V |
| Current operating per contact max. | 4 A |
| Diagnostics | |
| Status indication LED | no |
| Installation Connection | |
| Stripping length (jacket) | 20 mm |
| Device protection Electrical | |
| Additional condition protection degree | inserted, screwed |
| Pollution Degree | 3 |
| Rated surge voltage | 2,5 kV |
| Material group (IEC 60664-1) | I I |
| Mechanical data | |
| Contour for corrugated hose | without |
| Mechanical data Material data | |
| Color contact carrier | ice blue |
| Material housing | PP |
| Material contact carrier | PP |
| Locking material | Stainless steel 1.4404 (V4A) |
| Mechanical data Mounting data | |

The information in this Product-PDF has been compiled with the utmost care. Liability for the correctness completeness and topicality of the information is restricted to gross negligence. Version: 2024-05-11



stay connected

| Mounting method | inserted, scre | wed, Shaking protection |
|-----------------|----------------|-------------------------|
| | | |

| Environmental characteristics Climatic | | | |
|--|---|--|--|
| Operating temperature min. | -40 °C | | |
| Operating temperature max. | 105 °C | | |
| Additional condition temperature range | depending on cable quality | | |
| Important installation notes | | | |
| Note on strain relief | Protect the connectors by suitable measures from mechanical leads, a.g. by the usage of cable ties | | |
| Note on Strain relief | Protect the connectors by suitable measures from mechanical loads, e.g. by the usage of cable ties. Attention: Observe the permissible bending radii when laying cables, as the IP protection class can be | | |
| Note on bending radius | endangered by excessive bending forces. | | |
| Conformity | | | |
| Product standard | DIN EN 61076-2-101 (M12), FDA conform | | |
| Installation Cable | | | |
| Cable identification | 321 | | |
| Jacket Color | blue | | |
| Amount stranding | 1 | | |
| Stranding | 4 wires twisted | | |
| wire arrangement | brown, black, blue, white | | |
| Traversing distance (C-track) | 10 m @ 25 °C horizontal | | |
| Cable weigth | 29,7 g/m | | |
| Material jacket | TPE-S | | |
| Shore hardness jacket | 47 ± 5 Shore D | | |
| Freedom from ingredients (jacket) | lead-free, cadmium-free, CFC-free, halogen-free, silicone-free | | |
| Outer-diameter (jacket) | 4,7 mm | | |
| Folerance outer diameter (sheath) | ±5% | | |
| Material wire insulation | PP | | |
| Amount wires | 4 | | |
| Outer diameter insulation | 1,27 mm | | |
| Outer diameter tolerance core insulation | ±5% | | |
| Shore hardness wire insulation | 64 ± 3 Shore D | | |
| Ingredient freeness wire insulation | lead-free, cadmium-free, CFC-free, halogen-free, silicone-free | | |
| Amount strands (wire) | 42 | | |
| , , | | | |
| Diameter of single wires | 0,1 mm | | |
| Conductor crosssection (wire) | 0,34 mm² | | |
| Material conductor wire | Stranded copper wire, bare | | |
| Conductor type (wire) | strand class 6 | | |
| Nominal voltage AC max. | 300 V | | |
| Current load capacity (standard) | to DIN VDE 0298-4 | | |
| Current load capacity min. wire | 4,8 A | | |
| Electrical resistance line constant wire | 58 Ω/km @ 20 °C | | |
| AC withstand voltage (wire - wire) | 3 kV @ 60 s | | |
| Min. operating temperature (static) | -40 °C | | |
| Max. operating temperature (fixed) | 105 °C | | |
| Operating temperature min. (dynamic) | -25 °C | | |
| Operating temperature max. (dynamic) | 105 °C | | |
| Flame resistance | UL 1581 § 1100 FT2 UL 1581 § 1090 IEC 60332-2-2 | | |
| chemical resistance | Good, application-related testing | | |
| Gasoline resistance | Good, application-related testing | | |
| Oil resistance | DIN EN 60811-404 Good, application-related testing | | |
| Bending radius (fixed) | 5 x Outer diameter | | |
| Bending radius (dynamic) | 10 x Outer diameter | | |
| Travel speed (C-track) | 4 Mio. @ 25 °C | | |
| No. of torsion cycles | 2 Mio. | | |
| Torsion stress | ± 180 °/m | | |

Product-PDF for Article 7024-12101-3210750



Torsion speed

35 cycles/min