


M12 female 0° A-cod. with cable Lite

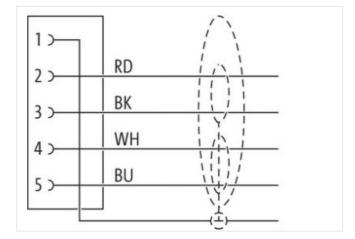
PUR AWG24+22 shielded vt UL/CSA+drag ch. 5m

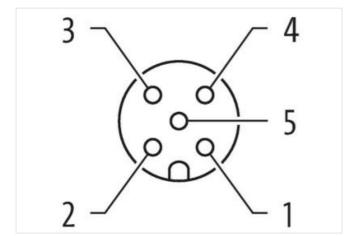
DeviceNet, CANopen Female straight M12, 5-pole A-coded 7005 - plastic hexagonal screw (M12 Lite) Plastic housings with good resistance against chemicals and oils. The resistance to aggressive media should be individually tested for your application. Further details on request. Further cable lengths on request.

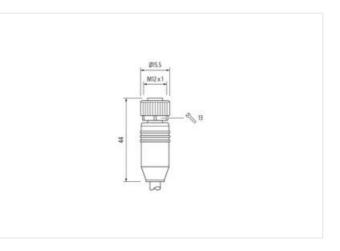
Link to Product

Illustration









Product may differ from Image



Cable length Side 1 5 m

The information in this Product-PDF has been compiled with the utmost care. Liability for the correctness completeness and topicality of the information is restricted to gross negligence. Version: 2024-05-03



Mounting method	inserted, screwed
Coating contact	gold plated
Family construction form	M12
Thread	M12 x 1
Coding	A
Material contact	Copper alloy
No. of poles	5
Width across flats	SW13
Degree of protection (EN IEC 60529)	IP65, IP67
Side 2	
Coating contact	gold plated
Commercial data	
ECLASS-6.0	27061801
ECLASS-7.0	27061801
ECLASS-8.0	27061801
ECLASS-9.0	27061801
ECLASS-10.1	27060307
ECLASS-11.1	27060307
ECLASS-12.0	27060307
ETIM-5.0	EC001855
customs tariff number	85444290
GTIN	4048879655859
Packaging unit	1
Electrical data Supply	
Operating voltage AC max.	60 V
Operating voltage DC max.	60 V
Operating voltage AC (UL-listed)	30 V
Operating voltage DC (UL-listed)	30 V
Current operating per contact max.	4 A
Industrial communication	
Supported protocol	CANopen, CANopen, DeviceNet, DeviceNet
Diagnostics	
Status indication LED	
	no
Device protection Electrical	
Additional condition protection degree	inserted, screwed
Pollution Degree	3
Rated surge voltage	1,5 kV
Material group (IEC 60664-1)	1
Mechanical data	
Contour for corrugated hose	without
Mechanical data Material data	
Material housing	PUR
Locking material	PA
Mechanical data Mounting data	
Mounting method	inserted, screwed, Shaking protection
Environmental characteristics Climatic	
Operating temperature min.	-25 °C
	-23 ℃
Operating temperature max.	
Additional condition temperature range	depending on cable quality



Important installation notes Note on strain relief Protect the connectors by suitable measures from mechanical loads, e.g. by the usage of cable ties. Attention: Observe the permissible bending radii when laying cables, as the IP protection class can be Note on bending radius endangered by excessive bending forces. Conformity Product standard DIN EN 61076-2-101 (M12) Installation | Cable Cable identification 803 Jacket Color violet cURus Type of Certificate Amount stranding 1 Stranding 2 wires twisted Amount stranding (type 2) 1 Stranding (type 2) 2 Stranded joints twisted Cable shielding (type) copper braid, tinned Cable shielding (coverage) 65 % Banding Foil Drain wire (cross-section) 22 AWG wire arrangement (white, blue), (black, red) Traversing distance (C-track) 5 m Cable weigth 63,12 g/m Material jacket PUR Shore hardness jacket 90 ± 5 Shore A Freedom from ingredients (jacket) lead-free, cadmium-free, CFC-free, halogen-free, silicone-free Outer-diameter (jacket) 6,9 mm Tolerance outer diameter (sheath) ±5% Material wire insulation PF Amount wires 2 Outer diameter insulation 2,1 mm Outer diameter tolerance core insulation ±5% Shore hardness wire insulation 64 ± 5 Shore D Ingredient freeness wire insulation lead-free, CFC-free, halogen-free Amount strands (wire) 19 Diameter of single wires 24 AWG 24 AWG Conductor crosssection (wire) Drain wire (cross-section) 22 AWG Material conductor wire copper stranded wire, tinned Electrical function wire Data Material wire insulation (Data) PF Outer diameter wire insulation (Data) 1,5 mm Tolerance outer diameter wire insulation (data) ± 53 % Ingredient freeness wire insulation (Data) lead-free, CFC-free, halogen-free Amount wires (Data) 2 Amount strands wire (Data) 19 Diameter of single wires (Data) 22 AWG Conductor crosssection wire (Data) 22 AWG Material conductor wire (Data) copper stranded wire, tinned Electrical function wire (data) Power Nominal voltage AC max. 300 V Current load capacity (standard) to DIN VDE 0298-4 4,5 A Current load capacity min. wire Current load capacity min. Wire (Data) 6 A Electrical function wire Data Electrical function wire (data) Power

The information in this Product-PDF has been compiled with the utmost care.

Liability for the correctness completeness and topicality of the information is restricted to gross negligence. Version: 2024-05-03



Characteristic impedance	120 Ω ± 10 % @ 1 MHz
Electrical resistance line constant wire	78 Ω/km
Electrical resistance coating wire (Data)	54 Ω/km
AC withstand voltage (wire - wire)	2 kV @ 60 s
Electric capacitance	40000 pF/km
AC withstand voltage (wire - shield)	2 kV @ 60 s
Min. operating temperature (static)	-40 °C
Max. operating temperature (fixed)	80 °C
Operating temperature min. (dynamic)	-30 °C
Operating temperature max. (dynamic)	70 °C
Flame resistance	UL 1581 § 1100 FT2 IEC 60332-2-2 UL 1581 § 1090
chemical resistance	Good, application-related testing
Gasoline resistance	Good, application-related testing
Oil resistance	DIN EN 60811-404 Good, application-related testing
Bending radius (installation)	x Outer diameter
Bending radius (fixed)	6 x Outer diameter
Bending radius (dynamic)	10 x Outer diameter
Travel speed (C-track)	1 Mio.
No. of torsion cycles	2 Mio.
Torsion stress	± 30 °/m
Torsion speed	35 cycles/min

The information in this Product-PDF has been compiled with the utmost care. Liability for the correctness completeness and topicality of the information is restricted to gross negligence. Version: 2024-05-03