

M8 male 0° / M8 male 0° A-cod. shielded

PUR 1x4xAWG26 shielded gn UL/CSA+drag ch. 3m

Ethernet CAT5 Male straight - male straight M8 - M8, 4-pole shielded


Further cable lengths on request.

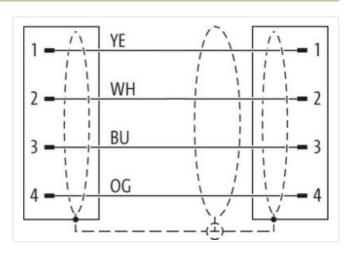
Plastic housings with good resistance against chemicals and oils.

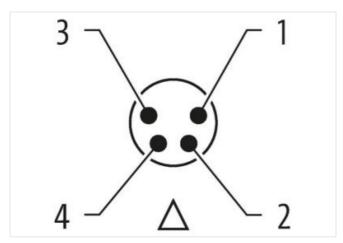
The resistance to aggressive media should be individually tested for your application. Further details on request.

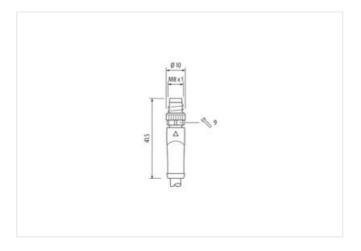
Link to Product

Illustration









Product may differ from Image











Cable length

3 m

Side 1

Tightening torque

0,4 Nm



stay connected

gold plated M8 M8 x 1 8,5 mm Copper alloy 4 SW9 0,4 Nm inserted, screwed gold plated M8 M8 x 1 Copper alloy 4 27060307 27060307 27060307 27060307
M8 x 1 8,5 mm Copper alloy 4 SW9 0,4 Nm inserted, screwed gold plated M8 M8 x 1 Copper alloy 4 27061801 27060307 27060307 27060307 27060307 27060307
8,5 mm Copper alloy 4 SW9 0,4 Nm inserted, screwed gold plated M8 M8 x 1 Copper alloy 4 27061801 27060307 27060307 27060307 27060307
Copper alloy 4 SW9 0,4 Nm inserted, screwed gold plated M8 M8 x 1 Copper alloy 4 27061801 27060307 27060307 27060307 27060307
4 SW9 0,4 Nm inserted, screwed gold plated M8 M8 x 1 Copper alloy 4 27061801 27060307 27060307 27060307 27060307
SW9 0,4 Nm inserted, screwed gold plated M8 M8 x 1 Copper alloy 4 27061801 27060307 27060307 27060307 27060307
0,4 Nm inserted, screwed gold plated M8 M8 x 1 Copper alloy 4 27061801 27060307 27060307 27060307 27060307
inserted, screwed gold plated M8 M8 x 1 Copper alloy 4 27061801 27060307 27060307 27060307 27060307 27060307
inserted, screwed gold plated M8 M8 x 1 Copper alloy 4 27061801 27060307 27060307 27060307 27060307 27060307
gold plated M8 M8 x 1 Copper alloy 4 27061801 27060307 27060307 27060307 27060307 27060307
M8 x 1 Copper alloy 4 27061801 27060307 27060307 27060307 27060307 27060307
M8 x 1 Copper alloy 4 27061801 27060307 27060307 27060307 27060307 27060307
Copper alloy 4 27061801 27060307 27060307 27060307 27060307 27060307
4 27061801 27060307 27060307 27060307 27060307 27060307
27061801 27060307 27060307 27060307 27060307 27060307
27060307 27060307 27060307 27060307 27060307
27060307 27060307 27060307 27060307 27060307
27060307 27060307 27060307 27060307
27060307 27060307 27060307
27060307 27060307
27060307
0700007
27060307
27060307
EC002599
85444290
4048879362498
1
60 V
1,5 A
With reference to CAT5, Class D (ISO/IEC 11801)
100 MBit/s
no
IP65, IP67, IP68, IP66K
inserted, screwed
3
1,5 kV
I
nickel plated
PUR
Brass
inserted, screwed, Shaking protection
,



stay connected

Operating temperature min.	-25 °C
Operating temperature max.	85 °C
Additional condition temperature range	depending on cable quality
Important installation notes	
Note on strain relief	Protect the connectors by suitable measures from mechanical loads, e.g. by the usage of cable ties.
Note on bending radius	Attention: Observe the permissible bending radii when laying cables, as the IP protection class can be endangered by excessive bending forces.
Conformity	
Product standard	DIN EN 61076-2-114 (M8)
Installation Cable	
Cable identification	791
Jacket Color	green
Type of Certificate	cURus
Amount stranding	1
Stranding	4 wires star-shaped twisted
Cable shielding (type)	copper braid, tinned
Cable shielding (coverage)	85 %
Banding	Fiber tape, Fleece, Foil
Filler	yes
wire arrangement	white, orange, blue, yellow
Cable weigth	59,4 g/m
Material jacket	PUR
Freedom from ingredients (jacket)	lead-free, CFC-free, halogen-free
Outer-diameter (jacket)	4,9 mm
Tolerance outer diameter (sheath)	±5%
Material wire insulation	PP
Amount wires	4
Outer diameter insulation	1,04 mm
Outer diameter tolerance core insulation	±5%
ngredient freeness wire insulation	lead-free, CFC-free, halogen-free
Amount strands (wire)	19
Diameter of single wires	26 AWG
Conductor crosssection (wire)	26 AWG
Material conductor wire	copper stranded wire, tinned
Traversing distance (C-track)	5 m
Nominal voltage AC max.	300 V
Current load capacity (standard)	to DIN VDE 0298-4
Current load capacity min. wire	2,4 A
Characteristic impedance	100 Ω ± 15 % @ 100 MHz
Electrical resistance line constant wire	140 Ω/km
AC withstand voltage (wire - wire)	0,7 kV @ 60 s
Electric capacitance	51000 pF/km
Power frequency withstand voltage (wire - acket)	0,7 kV @ 60 s
AC withstand voltage (wire - shield)	0,7 kV @ 60 s
Min. operating temperature (static)	-40 °C
Max. operating temperature (fixed)	80 °C
Operating temperature min. (dynamic)	-30 °C
Operating temperature max. (dynamic)	70 °C
Flame resistance	IEC 60332-2-2 UL 1581 § 1100 FT2 UL 1581 § 1090
chemical resistance	Good, application-related testing
Gasoline resistance	Good, application-related testing

The information in this Product-PDF has been compiled with the utmost care. Liability for the correctness completeness and topicality of the information is restricted to gross negligence. Version: 2024-05-17



Bending radius (fixed) 7,5 x Outer diameter

Bending radius (dynamic) 12,5 x Outer diameter