

M8 male 90° / M8 female 90° A-cod.

PUR 4x0.34 bk UL/CSA+drag ch. 7.5m

EtherCAT

Male 90° - female 90°

M8 - M8, 4-pole

Art-No. 7005 - M8 Lite - (plastic hexagonal screw) on request


Plastic housings with good resistance against chemicals and oils.

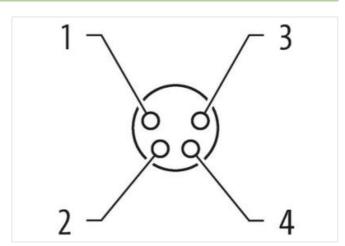
The resistance to aggressive media should be individually tested for your application. Further details on request.

Further cable lengths on request.

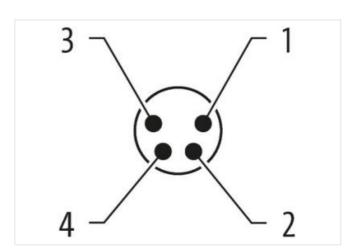
Link to Product

Illustration



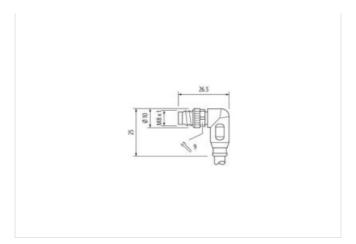


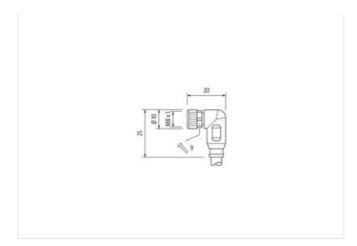






stay connected





Product may differ from Image





Cable length	7,5 m
Side 1	
Tightening torque	0,4 Nm
Mounting method	inserted, screwed
Family construction form	M8
Thread	M8 x 1
suitable for corrugated tube (internal Ø)	6,5 mm
Width across flats	SW9
Side 2	
Tightening torque	0,4 Nm
Mounting method	inserted, screwed
Thread	M8 x 1
Commercial data	
ECLASS-6.0	27061801
ECLASS-7.0	27061801
ECLASS-8.0	27061801
ECLASS-9.0	27061801
ECLASS-10.1	27060311
ECLASS-11.1	27060311
ECLASS-12.0	27060311
ETIM-5.0	EC001855
customs tariff number	85444290
GTIN	4048879606806
Packaging unit	1
Electrical data Supply	
Operating voltage AC max.	30 V
Operating voltage DC max.	30 V
Current operating per contact max.	4 A
Device protection Electrical	
Degree of protection (EN IEC 60529)	IP65, IP67
Additional condition protection degree	inserted, screwed



stay connected

e-casting d, screwed, Shaking protection ding on cable quality t the connectors by suitable measures from mechanical loads, e.g. by the usage of cable ties. ion: Observe the permissible bending radii when laying cables, as the IP protection class can be gered by excessive bending forces.
e-casting d, screwed, Shaking protection ding on cable quality It the connectors by suitable measures from mechanical loads, e.g. by the usage of cable ties. Ion: Observe the permissible bending radii when laying cables, as the IP protection class can be gered by excessive bending forces.
e-casting d, screwed, Shaking protection ding on cable quality It the connectors by suitable measures from mechanical loads, e.g. by the usage of cable ties. Ion: Observe the permissible bending radii when laying cables, as the IP protection class can be gered by excessive bending forces.
e-casting d, screwed, Shaking protection ding on cable quality It the connectors by suitable measures from mechanical loads, e.g. by the usage of cable ties. Ion: Observe the permissible bending radii when laying cables, as the IP protection class can be gered by excessive bending forces.
d, screwed, Shaking protection ding on cable quality t the connectors by suitable measures from mechanical loads, e.g. by the usage of cable ties. ion: Observe the permissible bending radii when laying cables, as the IP protection class can be gered by excessive bending forces.
d, screwed, Shaking protection ding on cable quality t the connectors by suitable measures from mechanical loads, e.g. by the usage of cable ties. ion: Observe the permissible bending radii when laying cables, as the IP protection class can be gered by excessive bending forces.
d, screwed, Shaking protection ding on cable quality t the connectors by suitable measures from mechanical loads, e.g. by the usage of cable ties. ion: Observe the permissible bending radii when laying cables, as the IP protection class can be gered by excessive bending forces.
ding on cable quality It the connectors by suitable measures from mechanical loads, e.g. by the usage of cable ties. Jon: Observe the permissible bending radii when laying cables, as the IP protection class can be gered by excessive bending forces.
ding on cable quality It the connectors by suitable measures from mechanical loads, e.g. by the usage of cable ties. Jon: Observe the permissible bending radii when laying cables, as the IP protection class can be gered by excessive bending forces.
t the connectors by suitable measures from mechanical loads, e.g. by the usage of cable ties. ion: Observe the permissible bending radii when laying cables, as the IP protection class can be gered by excessive bending forces.
t the connectors by suitable measures from mechanical loads, e.g. by the usage of cable ties. ion: Observe the permissible bending radii when laying cables, as the IP protection class can be gered by excessive bending forces.
t the connectors by suitable measures from mechanical loads, e.g. by the usage of cable ties. ion: Observe the permissible bending radii when laying cables, as the IP protection class can be gered by excessive bending forces.
t the connectors by suitable measures from mechanical loads, e.g. by the usage of cable ties. ion: Observe the permissible bending radii when laying cables, as the IP protection class can be gered by excessive bending forces.
ion: Observe the permissible bending radii when laying cables, as the IP protection class can be gered by excessive bending forces.
ion: Observe the permissible bending radii when laying cables, as the IP protection class can be gered by excessive bending forces.
gered by excessive bending forces.
s twisted
Sidest, Sides, Williams
/m
•••
Shore A
ee, cadmium-free, CFC-free, halogen-free, silicone-free
1
m
Shore D
ee, cadmium-free, CFC-free, halogen-free, silicone-free
, , , , , , , , , , , , , , , , , , ,
1
m²
ed copper wire, bare
class 6
VDE 0298-4
m @ 20 °C
@ 60 s
@ 60 s
@ 60 s
1



UV resistance	DIN EN ISO 4892-2 A
Flame resistance	UL 1581 § 1090 IEC 60332-2-2 UL 1581 § 1100 FT2
chemical resistance	Good, application-related testing
Gasoline resistance	Good, application-related testing
Oil resistance	Good, application-related testing DIN EN 60811-404
Bending radius (fixed)	5 x Outer diameter
Bending radius (dynamic)	10 x Outer diameter
No. of bending cycles (C-track)	10 Mio. @ 25 °C
Traversing distance (C-track)	10 m @ 25 °C horizontal
Travel speed (C-track)	3 m/s @ 25 °C
No. of torsion cycles	2 Mio.
Torsion stress	± 180 °/m
Torsion speed	35 cycles/min