

## M8 male 0° A-cod. / MSUD valve plug BI-11mm


PVC 3x0.34 ye UL/CSA 2m

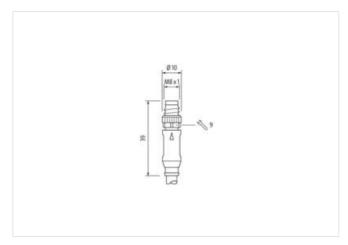
MSUD
Further cable lengths on request.
Form BI (11 mm)
3-pole
Male M8
straight
4-pole
24 V AC ±20% / DC ±25%
Z-Diode + LED

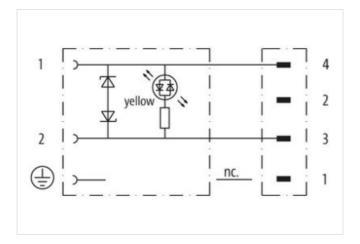
Art-No. 7005 - M8 Lite - (plastic hexagonal screw) on request

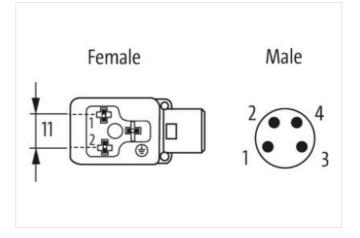
## **Link to Product**

## Illustration



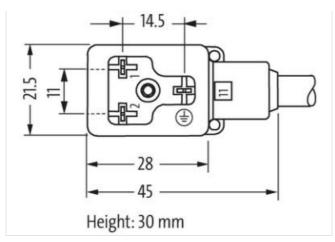








stay connected



Product may differ from Image



Cable length	2 m
Side 1	
Tightening torque	0,4 Nm
Mounting method	inserted, screwed
Coating contact	silver-plated
Family construction form	MSUD
Thread	M3
suitable for corrugated tube (internal $\emptyset$ )	6,5 mm
Material contact	Copper alloy
Material	PUR
No. of poles	3
Side 2	
Tightening torque	0,4 Nm
Mounting method	inserted, screwed
Coating contact	gold plated
Family construction form	M8
Thread	M8 x 1
Material contact	Copper alloy
Material	PBT
No. of poles	4
Width across flats	SW9
Commercial data	
ECLASS-6.0	27279218
ECLASS-7.0	27279218
ECLASS-8.0	27279218
ECLASS-9.0	27060311
ECLASS-10.1	27060312
ECLASS-11.1	27060312
ECLASS-12.0	27060312
ETIM-5.0	EC001855
customs tariff number	85444290
GTIN	4048879116596
Packaging unit	1

The information in this Product-PDF has been compiled with the utmost care. Liability for the correctness completeness and topicality of the information is restricted to gross negligence. Version: 2024-05-21



stay connected

Electrical data   Supply	
Operating voltage AC	24 V
Operating voltage AC min.	19.2 V
Operating voltage AC max.	28,8 V
Operating voltage DC	24 V
Operating voltage DC min.	18 V
Operating voltage DC max.	30 V
Cut-off peak voltage max.	55 V
Current operating per contact max.	4 A
Current consumption max.	15 mA
Diagnostics	10 m/s
	valla
Status indication LED	yellow
Device protection   Electrical	
Degree of protection (EN IEC 60529)	IP65, IP67
Additional condition protection degree	inserted, screwed
Pollution Degree	3
Rated surge voltage	0,8 kV
Material group (IEC 60664-1)	I
Additional suppressor	Diode, Z-Diode
Mechanical data   Material data	
Coating locking	Nickeled
Color housing	black
Material gasket	PUR
Material housing	Plastic
_ocking material	Zinc die-casting
Mechanical data   Mounting data	•
Mounting method	inserted, screwed
Environmental characteristics   Climatic	
Operating temperature min.	-25 °C
Operating temperature max.	85 °C
Additional condition temperature range	depending on cable quality
1 0	
<u> </u>	
Important installation notes	Protect the connectors by suitable measures from mechanical loads, e.g. by the usage of cable ties.
Important installation notes  Note on strain relief	Protect the connectors by suitable measures from mechanical loads, e.g. by the usage of cable ties.  Attention: Observe the permissible bending radii when laying cables, as the IP protection class can be endangered by excessive bending forces.
Important installation notes  Note on strain relief  Note on bending radius	Attention: Observe the permissible bending radii when laying cables, as the IP protection class can be
Important installation notes  Note on strain relief  Note on bending radius  Conformity	Attention: Observe the permissible bending radii when laying cables, as the IP protection class can be
Important installation notes  Note on strain relief  Note on bending radius  Conformity  Product standard	Attention: Observe the permissible bending radii when laying cables, as the IP protection class can be endangered by excessive bending forces.
Important installation notes  Note on strain relief  Note on bending radius  Conformity  Product standard  Installation   Cable	Attention: Observe the permissible bending radii when laying cables, as the IP protection class can be endangered by excessive bending forces.  DIN EN 61076-2-114 (M8)
Important installation notes  Note on strain relief  Note on bending radius  Conformity  Product standard  Installation   Cable  wire arrangement	Attention: Observe the permissible bending radii when laying cables, as the IP protection class can be endangered by excessive bending forces.  DIN EN 61076-2-114 (M8)  brown, black, blue
Important installation notes Note on strain relief Note on bending radius  Conformity  Product standard  Installation   Cable  wire arrangement  Cable identification	Attention: Observe the permissible bending radii when laying cables, as the IP protection class can be endangered by excessive bending forces.  DIN EN 61076-2-114 (M8)
Important installation notes Note on strain relief Note on bending radius  Conformity  Product standard  Installation   Cable  vire arrangement Cable identification  Cable Type	Attention: Observe the permissible bending radii when laying cables, as the IP protection class can be endangered by excessive bending forces.  DIN EN 61076-2-114 (M8)  brown, black, blue 013
Important installation notes Note on strain relief Note on bending radius  Conformity  Product standard  Installation   Cable  wire arrangement Cable identification  Cable Type Jacket Color	Attention: Observe the permissible bending radii when laying cables, as the IP protection class can be endangered by excessive bending forces.  DIN EN 61076-2-114 (M8)  brown, black, blue 013 1 yellow
Important installation notes  Note on strain relief  Note on bending radius  Conformity  Product standard  Installation   Cable  wire arrangement  Cable identification  Cable Type  Jacket Color  Type of Certificate	Attention: Observe the permissible bending radii when laying cables, as the IP protection class can be endangered by excessive bending forces.  DIN EN 61076-2-114 (M8)  brown, black, blue  013  1  yellow  cURus
Important installation notes Note on strain relief Note on bending radius  Conformity  Product standard  Installation   Cable  vire arrangement Cable identification  Cable Type Jacket Color  Type of Certificate  Amount stranding	Attention: Observe the permissible bending radii when laying cables, as the IP protection class can be endangered by excessive bending forces.  DIN EN 61076-2-114 (M8)  brown, black, blue 013 1 yellow cURus 1
Important installation notes  Note on strain relief  Note on bending radius  Conformity  Product standard  Installation   Cable  wire arrangement  Cable identification  Cable Type  Jacket Color  Type of Certificate  Amount stranding  Stranding	Attention: Observe the permissible bending radii when laying cables, as the IP protection class can be endangered by excessive bending forces.  DIN EN 61076-2-114 (M8)  brown, black, blue 013 1 yellow cURus 1 3 wires twisted
Important installation notes  Note on strain relief  Note on bending radius  Conformity  Product standard  Installation   Cable  wire arrangement  Cable identification  Cable Type  Jacket Color  Type of Certificate  Amount stranding  Stranding  wire arrangement	Attention: Observe the permissible bending radii when laying cables, as the IP protection class can be endangered by excessive bending forces.  DIN EN 61076-2-114 (M8)  brown, black, blue 013 1 yellow cURus 1 3 wires twisted brown, black, blue
Important installation notes  Note on strain relief  Note on bending radius  Conformity  Product standard  Installation   Cable  wire arrangement  Cable identification  Cable Type  Jacket Color  Type of Certificate  Amount stranding  Stranding  wire arrangement  Cable weigth	Attention: Observe the permissible bending radii when laying cables, as the IP protection class can be endangered by excessive bending forces.  DIN EN 61076-2-114 (M8)  brown, black, blue  013  1  yellow  cURus  1  3 wires twisted  brown, black, blue  34,1 g/m
Important installation notes  Note on strain relief  Note on bending radius  Conformity  Product standard  Installation   Cable  wire arrangement  Cable identification  Cable Type  Jacket Color  Type of Certificate  Amount stranding  Stranding  wire arrangement  Cable weigth  Material jacket	Attention: Observe the permissible bending radii when laying cables, as the IP protection class can be endangered by excessive bending forces.  DIN EN 61076-2-114 (M8)  brown, black, blue  013  1  yellow  cURus  1  3 wires twisted  brown, black, blue  34,1 g/m  PVC
<u> </u>	Attention: Observe the permissible bending radii when laying cables, as the IP protection class can be endangered by excessive bending forces.  DIN EN 61076-2-114 (M8)  brown, black, blue  013  1  yellow  cURus  1  3 wires twisted  brown, black, blue  34,1 g/m



Tolerance outer diameter (sheath)	±5%
Material wire insulation	PVC
Amount wires	3
Outer diameter insulation	1,25 mm
Outer diameter tolerance core insulation	± 5 %
Shore hardness wire insulation	45 ± 5 Shore D
Material properties wire insulation	good machinability
Ingredient freeness wire insulation	lead-free, cadmium-free, CFC-free, silicone-free
Amount strands (wire)	19
Diameter of single wires	0,15 mm
Conductor crosssection (wire)	0,34 mm²
Material conductor wire	Stranded copper wire, bare
Conductor type (wire)	Strand class 5
Nominal voltage AC max.	300 V
Current load capacity (standard)	to DIN VDE 0298-4
Current load capacity min. wire	6 A
Electrical resistance line constant wire	57 Ω/km @ 20 °C
AC withstand voltage (wire - wire)	2 kV @ 60 s
Power frequency withstand voltage (wire - jacket)	2 kV @ 60 s
Min. operating temperature (static)	-30 °C
Max. operating temperature (fixed)	80 °C
Operating temperature min. (dynamic)	-5 °C
Operating temperature max. (dynamic)	80 °C
Flame resistance	UL 1581 § 1090   IEC 60332-2-2   UL 1581 § 1100 FT2
chemical resistance	Good, application-related testing
Gasoline resistance	Good, application-related testing
Oil resistance	Good, application-related testing   DIN EN 60811-404
Bending radius (fixed)	5 x Outer diameter
Bending radius (dynamic)	10 x Outer diameter