

M8 male 0° / M12 female 90° A-cod.

PUR 4x0.25 bk UL/CSA+drag ch. 1m

Male straight – female 90° M8 – M12, 4-pole M12, A-coded

Art-No. 7005 - M12/M8 Lite - (plastic hexagonal screw) on request

Further cable lengths on request.

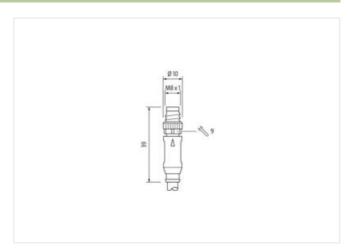
Plastic housings with good resistance against chemicals and oils.

The resistance to aggressive media should be individually tested for your application. Further details on request.

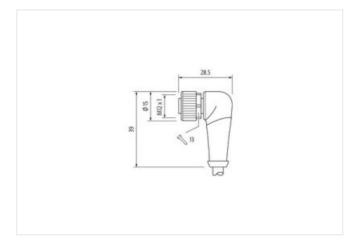
Link to Product

Illustration

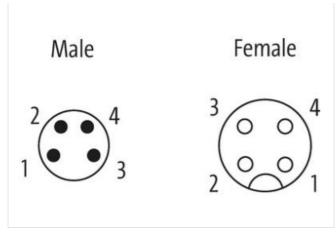












Product may differ from Image











Mounting method inserted, screwed Coating contact gold plated Family construction form M8 Thread M8 x 1 suitable for corrugated tube (internal Ø) 6,5 mm Coding A Material contact Copper alloy No. of poles 4 Width across flats SW9 Side 2 V Tightening torque 0,6 Nm Mounting method inserted, screwed Coating contact gold plated Family construction form M12 Thread M12 x 1 suitable for corrugated tube (internal Ø) 10 mm Coding A Material contact Copper alloy No. of poles 4 Width across flats SW13 Commercial data ECLASS-6.0 27279218 ECLASS-6.1 27279218	Cable length	1 m
Mounting method inserted, screwed Coating contact gold plated Family construction form M8 Thread M8 x 1 suitable for corrugated tube (internal Ø) 6,5 mm Coding A Material contact Copper alloy No. of poles 4 Width across flats SW9 Side 2 Side 2 Tightening torque 0,6 Nm Mounting method inserted, screwed Coating contact gold plated Family construction form M12 Thread M12 x 1 suitable for corrugated tube (internal Ø) 10 mm Coding A Material contact Copper alloy No. of poles 4 Width across flats SW13 Commercial data ECLASS-6.0 27279218 ECLASS-6.1 27279218	Side 1	
Coating contact gold plated Family construction form M8 Thread M8 x 1 suitable for corrugated tube (internal Ø) 6,5 mm Coding A Material contact Copper alloy No. of poles 4 Width across flats SW9 Side 2 Side 2 Tightening torque 0,6 Nm Mounting method inserted, screwed Coating contact gold plated Family construction form M12 Thread M12 x 1 suitable for corrugated tube (internal Ø) 10 mm Coding A Material contact Copper alloy No. of poles 4 Width across flats SW13 Commercial data ECLASS-6.0 27279218 ECLASS-6.1 27279218	Tightening torque	0,4 Nm
Family construction form M8 Thread M8 x 1 suitable for corrugated tube (internal Ø) 6,5 mm Coding A Material contact Copper alloy No. of poles 4 Width across flats SW9 Side 2 Tightening torque 0,6 Nm Mounting method inserted, screwed Coating contact gold plated Family construction form M12 Thread M12 x 1 suitable for corrugated tube (internal Ø) 10 mm Coding A Material contact Copper alloy No. of poles 4 Width across flats SW13 Commercial data ECLASS-6.0 27279218 ECLASS-6.1 27279218	Mounting method	inserted, screwed
Thread M8 x 1 suitable for corrugated tube (internal Ø) 6,5 mm Coding A Material contact Copper alloy No. of poles 4 Width across flats SW9 Side 2 Tightening torque 0,6 Nm Mounting method inserted, screwed Coating contact gold plated Family construction form M12 Thread M12 x 1 suitable for corrugated tube (internal Ø) 10 mm Coding A Material contact Copper alloy No. of poles 4 Width across flats SW13 Commercial data ECLASS-6.0 27279218 ECLASS-6.1 27279218	Coating contact	gold plated
suitable for corrugated tube (internal Ø) 6,5 mm Coding A Material contact Copper alloy No. of poles 4 Width across flats SW9 Side 2 Tightening torque 0,6 Nm Mounting method inserted, screwed Coating contact gold plated Family construction form M12 Thread M12 x 1 suitable for corrugated tube (internal Ø) 10 mm Coding A Material contact Copper alloy No. of poles 4 Width across flats SW13 Commercial data ECLASS-6.0 27279218 ECLASS-6.1 27279218	Family construction form	M8
Coding A Material contact Copper alloy No. of poles 4 Width across flats SW9 Side 2 Tightening torque 0,6 Nm Mounting method inserted, screwed Coating contact gold plated Family construction form M12 Thread M12 x 1 suitable for corrugated tube (internal Ø) 10 mm Coding A Material contact Copper alloy No. of poles 4 Width across flats SW13 Commercial data ECLASS-6.0 27279218 ECLASS-6.1 27279218	Thread	M8 x 1
Material contact Copper alloy No. of poles 4 Width across flats SW9 Side 2 Tightening torque 0,6 Nm Mounting method inserted, screwed Coating contact gold plated Family construction form M12 Thread M12 x 1 suitable for corrugated tube (internal Ø) 10 mm Coding A Material contact Copper alloy No. of poles 4 Width across flats SW13 Commercial data ECLASS-6.0 27279218 ECLASS-6.1 27279218	suitable for corrugated tube (internal Ø)	6,5 mm
No. of poles 4 Width across flats SW9 Side 2 Tightening torque 0,6 Nm Mounting method inserted, screwed Coating contact gold plated Family construction form M12 Thread M12 x 1 suitable for corrugated tube (internal Ø) 10 mm Coding A Material contact Copper alloy No. of poles 4 Width across flats SW13 Commercial data ECLASS-6.0 27279218 ECLASS-6.1 27279218	Coding	A
Width across flats Side 2 Tightening torque 0,6 Nm Mounting method inserted, screwed Coating contact gold plated Family construction form M12 Thread M12 x 1 suitable for corrugated tube (internal Ø) 10 mm Coding A Material contact Copper alloy No. of poles 4 Width across flats SW9 SW9 A Commercial data ECLASS-6.0 27279218 ECLASS-6.1	Material contact	Copper alloy
Side 2 Tightening torque 0,6 Nm Mounting method inserted, screwed Coating contact gold plated Family construction form M12 Thread M12 x 1 suitable for corrugated tube (internal Ø) 10 mm Coding A Material contact Copper alloy No. of poles 4 Width across flats SW13 Commercial data ECLASS-6.0 27279218 ECLASS-6.1 27279218	No. of poles	4
Tightening torque 0,6 Nm Mounting method inserted, screwed Coating contact gold plated Family construction form M12 Thread M12 x 1 suitable for corrugated tube (internal Ø) 10 mm Coding A Material contact Copper alloy No. of poles 4 Width across flats SW13 Commercial data ECLASS-6.0 27279218 ECLASS-6.1 27279218	Width across flats	SW9
Mounting method inserted, screwed Coating contact gold plated Family construction form M12 Thread M12 x 1 suitable for corrugated tube (internal Ø) 10 mm Coding A Material contact Copper alloy No. of poles 4 Width across flats SW13 Commercial data ECLASS-6.0 27279218 ECLASS-6.1 27279218	Side 2	
Coating contact gold plated Family construction form M12 Thread M12 x 1 suitable for corrugated tube (internal Ø) 10 mm Coding A Material contact Copper alloy No. of poles 4 Width across flats SW13 Commercial data ECLASS-6.0 27279218 ECLASS-6.1 27279218	Tightening torque	0,6 Nm
Family construction form M12 Thread M12 x 1 suitable for corrugated tube (internal Ø) 10 mm Coding A Material contact Copper alloy No. of poles 4 Width across flats SW13 Commercial data ECLASS-6.0 27279218 ECLASS-6.1 27279218	Mounting method	inserted, screwed
Thread M12 x 1 suitable for corrugated tube (internal Ø) 10 mm Coding A Material contact Copper alloy No. of poles 4 Width across flats SW13 Commercial data ECLASS-6.0 27279218 ECLASS-6.1 27279218	Coating contact	gold plated
suitable for corrugated tube (internal Ø) 10 mm Coding A Material contact Copper alloy No. of poles 4 Width across flats SW13 Commercial data ECLASS-6.0 27279218 ECLASS-6.1 27279218	Family construction form	M12
Coding A Material contact Copper alloy No. of poles 4 Width across flats SW13 Commercial data ECLASS-6.0 27279218 ECLASS-6.1 27279218	Thread	M12 x 1
Material contact Copper alloy No. of poles 4 Width across flats SW13 Commercial data ECLASS-6.0 27279218 ECLASS-6.1 27279218	suitable for corrugated tube (internal Ø)	10 mm
No. of poles 4 Width across flats SW13 Commercial data ECLASS-6.0 27279218 ECLASS-6.1 27279218	Coding	A
Width across flats SW13 Commercial data ECLASS-6.0 27279218 ECLASS-6.1 27279218	Material contact	Copper alloy
Commercial data ECLASS-6.0 27279218 ECLASS-6.1 27279218	No. of poles	
ECLASS-6.0 27279218 ECLASS-6.1 27279218	Width across flats	SW13
ECLASS-6.1 27279218	Commercial data	
	ECLASS-6.0	27279218
ECLASS-7.0 27279218	ECLASS-6.1	27279218
	ECLASS-7.0	27279218
ECLASS-8.0 27279218	ECLASS-8.0	27279218
ECLASS-9.0 27060311	ECLASS-9.0	27060311
ECLASS-10.1 27060311	ECLASS-10.1	27060311
ECLASS-11.1 27060311	ECLASS-11.1	27060311
ECLASS-12.0 27060311	ECLASS-12.0	27060311

The information in this Product-PDF has been compiled with the utmost care. Liability for the correctness completeness and topicality of the information is restricted to gross negligence. Version: 2024-05-04



stay connected

ETIM-5.0 EC001855 customs tariff number 85444290 GTIN 4048879294416 Packaging unit 1 Electrical data Supply Operating voltage AC 50 V Operating voltage DC 60 V Operating voltage AC (UL-listed) 30 V Operating voltage DC (UL-listed) 30 V Current operating per contact max. 4 A Diagnostics Status indication LED no Device protection Electrical Degree of protection (EN IEC 60529) IP65, IP67, IP68, IP66K Additional condition protection degree inserted, screwed Pollution Degree 3 Rated surge voltage 1,5 kV Material group (IEC 60664-1) I	
GTIN 4048879294416 Packaging unit 1 Electrical data Supply Operating voltage AC 50 V Operating voltage DC 60 V Operating voltage AC (UL-listed) 30 V Operating voltage DC (UL-listed) 30 V Current operating per contact max. 4 A Diagnostics Status indication LED no Device protection Electrical Degree of protection (EN IEC 60529) IP65, IP67, IP68, IP66K Additional condition protection degree inserted, screwed Pollution Degree 3 Rated surge voltage 1,5 kV Material group (IEC 60664-1) I	
Packaging unit Electrical data Supply Operating voltage AC 50 V Operating voltage DC 60 V Operating voltage AC (UL-listed) 30 V Operating voltage DC (UL-listed) 30 V Current operating per contact max. 4 A Diagnostics Status indication LED no Device protection Electrical Degree of protection (EN IEC 60529) IP65, IP67, IP68, IP66K Additional condition protection degree inserted, screwed Pollution Degree 3 Rated surge voltage 1,5 kV Material group (IEC 60664-1) I	
Electrical data Supply Operating voltage AC 50 V Operating voltage DC 60 V Operating voltage AC (UL-listed) 30 V Operating voltage DC (UL-listed) 30 V Current operating per contact max. 4 A Diagnostics Status indication LED no Device protection Electrical Degree of protection (EN IEC 60529) IP65, IP67, IP68, IP66K Additional condition protection degree inserted, screwed Pollution Degree 3 Rated surge voltage 1,5 kV Material group (IEC 60664-1) I	
Operating voltage AC 50 V Operating voltage DC 60 V Operating voltage AC (UL-listed) 30 V Operating voltage DC (UL-listed) 30 V Current operating per contact max. 4 A Diagnostics Status indication LED no Device protection Electrical Degree of protection (EN IEC 60529) IP65, IP67, IP68, IP66K Additional condition protection degree inserted, screwed Pollution Degree 3 Rated surge voltage 1,5 kV Material group (IEC 60664-1) I	
Operating voltage DC 60 V Operating voltage AC (UL-listed) 30 V Operating voltage DC (UL-listed) 30 V Current operating per contact max. 4 A Diagnostics Status indication LED no Device protection Electrical Degree of protection (EN IEC 60529) IP65, IP67, IP68, IP66K Additional condition protection degree inserted, screwed Pollution Degree 3 Rated surge voltage 1,5 kV Material group (IEC 60664-1) I	
Operating voltage AC (UL-listed) 30 V Operating voltage DC (UL-listed) 30 V Current operating per contact max. 4 A Diagnostics Status indication LED no Device protection Electrical Degree of protection (EN IEC 60529) IP65, IP67, IP68, IP66K Additional condition protection degree inserted, screwed Pollution Degree 3 Rated surge voltage 1,5 kV Material group (IEC 60664-1) I	
Operating voltage DC (UL-listed) 30 V Current operating per contact max. 4 A Diagnostics Status indication LED no Device protection Electrical Degree of protection (EN IEC 60529) IP65, IP67, IP68, IP66K Additional condition protection degree inserted, screwed Pollution Degree 3 Rated surge voltage 1,5 kV Material group (IEC 60664-1) I	
Current operating per contact max. 4 A Diagnostics Status indication LED no Device protection Electrical Degree of protection (EN IEC 60529) IP65, IP67, IP68, IP66K Additional condition protection degree inserted, screwed Pollution Degree 3 Rated surge voltage 1,5 kV Material group (IEC 60664-1) I	
Diagnostics Status indication LED no Device protection Electrical Degree of protection (EN IEC 60529) IP65, IP67, IP68, IP66K Additional condition protection degree inserted, screwed Pollution Degree 3 Rated surge voltage 1,5 kV Material group (IEC 60664-1) I	
Status indication LED no Device protection Electrical Degree of protection (EN IEC 60529) IP65, IP67, IP68, IP66K Additional condition protection degree inserted, screwed Pollution Degree 3 Rated surge voltage 1,5 kV Material group (IEC 60664-1) I	
Device protection Electrical Degree of protection (EN IEC 60529) IP65, IP67, IP68, IP66K Additional condition protection degree inserted, screwed Pollution Degree 3 Rated surge voltage 1,5 kV Material group (IEC 60664-1) I	
Degree of protection (EN IEC 60529) IP65, IP67, IP68, IP66K Additional condition protection degree inserted, screwed Pollution Degree 3 Rated surge voltage 1,5 kV Material group (IEC 60664-1) I	
Additional condition protection degree inserted, screwed Pollution Degree 3 Rated surge voltage 1,5 kV Material group (IEC 60664-1) I	
Pollution Degree 3 Rated surge voltage 1,5 kV Material group (IEC 60664-1) I	
Rated surge voltage 1,5 kV Material group (IEC 60664-1) I	
Material group (IEC 60664-1)	
Mechanical data Material data	
Coating locking Nickeled	
Material gasket FKM	
Material housing PUR	
Locking material Zinc die-casting	
Mechanical data Mounting data	
Mounting method inserted, screwed, Shaking protection	
Environmental characteristics Climatic	
Operating temperature min25 °C	
Operating temperature max. 85 °C	
Additional condition temperature range depending on cable quality	
Important installation notes	
Note on strain relief Protect the connectors by suitable measures from mechanical loads, e.g. by the usage of cable ties.	
Note on bending radius Attention: Observe the permissible bending radii when laying cables, as the IP protection class can be endangered by excessive bending forces.)
Conformity	
Product standard DIN EN 61076-2-101 (M12), DIN EN 61076-2-114 (M8)	
Installation Cable	
Cable identification 631	
Cable Type 3	
Jacket Color black	
Type of Certificate cURus	
Amount stranding 1	
Stranding 4 wires twisted	
wire arrangement brown, black, blue, white	
Traversing distance (C-track) 10 m @ 25 °C horizontal	
Cable weigth 33 g/m	
Material jacket PUR	
Material jacket PUR	
Material jacket PUR Shore hardness jacket 90 ± 5 Shore A	
Material jacket PUR Shore hardness jacket 90 ± 5 Shore A Freedom from ingredients (jacket) lead-free, cadmium-free, CFC-free, halogen-free, silicone-free	

The information in this Product-PDF has been compiled with the utmost care. Liability for the correctness completeness and topicality of the information is restricted to gross negligence. Version: 2024-05-04



Amount wires	4
Outer diameter insulation	1,25 mm
Outer diameter tolerance core insulation	±5%
Shore hardness wire insulation	70 ± 5 Shore D
Ingredient freeness wire insulation	lead-free, cadmium-free, CFC-free, halogen-free, silicone-free
Amount strands (wire)	32
Diameter of single wires	0,1 mm
Conductor crosssection (wire)	0,25 mm ²
Material conductor wire	Stranded copper wire, bare
Conductor type (wire)	strand class 6
Nominal voltage AC max.	300 V
Current load capacity (standard)	to DIN VDE 0298-4
Current load capacity min. wire	3,6 A
Electrical resistance line constant wire	79 Ω/km @ 20 °C
AC withstand voltage (wire - wire)	2,5 kV @ 60 s
Power frequency withstand voltage (wire - jacket)	2,5 kV @ 60 s
Min. operating temperature (static)	-40 °C
Max. operating temperature (fixed)	80 °C / 90 °C @ 10000 h Operation
Operating temperature min. (dynamic)	-25 °C
Operating temperature max. (dynamic)	80 °C / 90 °C @ 10000 h Operation
UV resistance	DIN EN ISO 4892-2 A
Flame resistance	UL 1581 § 1090 UL 1581 § 1100 FT2 IEC 60332-2-2
chemical resistance	Good, application-related testing
Gasoline resistance	Good, application-related testing
Oil resistance	Good, application-related testing DIN EN 60811-404
Bending radius (fixed)	5 x Outer diameter
Bending radius (dynamic)	10 x Outer diameter
Travel speed (C-track)	10 Mio. @ 25 °C
No. of torsion cycles	2 Mio.
Torsion stress	± 180 °/m
Torsion speed	35 cycles/min