

M8 male 0° / M12 female 0° A-cod.

PUR 4x0.25 bk UL/CSA+drag ch. 5m

Male straight – female straight M8 – M12, 4-pole M12, A-coded

Art-No. 7005 - M12/M8 Lite - (plastic hexagonal screw) on request

Further cable lengths on request.

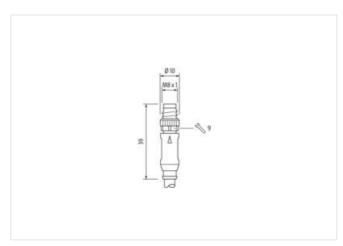
Plastic housings with good resistance against chemicals and oils.

The resistance to aggressive media should be individually tested for your application. Further details on request.

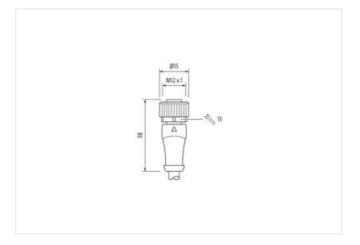
Link to Product

Illustration

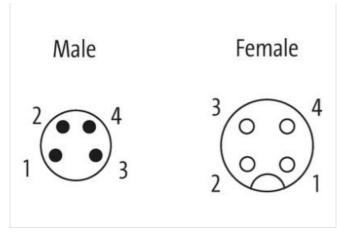












Product may differ from Image











Mounting method inserted, screwed Coating contact gold plated Family construction form M8 Thread M8 x 1 suitable for corrugated tube (internal O) 6,5 mm Coding A Material contact Copper alloy No. of poles 4 Width across flats SW9 Side 2 Tightening torque Mounting method inserted, screwed Coating contact gold plated Family construction form M12 Thread M12 x 1 suitable for corrugated tube (internal O) 10 mm Coding A Material contact Copper alloy No. of poles 4 Width across flats SW13 Commercial data ECLASS-6.0 27279218 ECLASS-6.1 27279218 ECLASS-8.0 27279218 ECLASS-9.0 2709218	Cable length	5 m
Mounting method inserted, screwed Coating contact gold plated Family construction form M8 Thread M8 x 1 suitable for corrugated tube (internal 0) 6.5 mm Coding A Material contact Copper alloy No. of poles 4 Width across flats SW9 Side 2 Tightening torque Mounting method inserted, screwed Coating contact gold plated Family construction form M12 Thread M12 x 1 suitable for corrugated tube (internal 0) 10 mm Coding A Material contact Copper alloy No. of poles 4 Width across flats SW13 Commercial data ECLASS-6.0 27279218 ECLASS-6.1 27279218 ECLASS-8.0 27279218 ECLASS-9.0 2709218	Side 1	
Coating contact gold plated Family construction form M8 Thread M8 x 1 suitable for corrugated tube (internal Ø) 6,5 mm Coding A Material contact Copper alloy No. of poles 4 Width across flats SW9 Side 2 Side 2 Tightening torque 0,6 Nm Mounting method inserted, screwed Coating contact gold plated Family construction form M12 Thread M12 x 1 suitable for corrugated tube (internal Ø) 10 mm Coding A Material contact Copper alloy No. of poles 4 Width across flats SW13 Commercial data ECLASS-6.0 27279218 ECLASS-6.1 27279218 ECLASS-7.0 27279218 ECLASS-8.0 270060311	Tightening torque	0,4 Nm
Family construction form M8 Thread M8 x 1 suitable for corrugated tube (internal Ø) 6.5 mm Coding A Material contact Copper alloy No. of poles 4 Width across flats SW9 Side 2 Tightening torque 0,6 Nm Mounting method inserted, screwed Coating ontact gold plated Family construction form M12 Thread M12 x 1 suitable for corrugated tube (internal Ø) 10 mm Coding A Material contact Copper alloy No. of poles 4 Width across flats SW9 Side 2 Tightening torque 0,6 Nm Mounting method inserted, screwed Coating ontact gold plated Family construction form M12 Thread M12 x 1 suitable for corrugated tube (internal Ø) 10 mm Coding A Material contact Copper alloy No. of poles 4 Width across flats SW13 Commercial data ECLASS-6.0 27279218 ECLASS-6.1 27279218 ECLASS-7.0 27279218 ECLASS-8.0 27279218 ECLASS-9.0 27060311	Mounting method	inserted, screwed
Thread M8 x 1 suitable for corrugated tube (internal Ø) 6,5 mm Coding A Material contact Copper alloy No. of poles 4 Width across flats SW9 Side 2 Tightening torque 0,6 Nm Mounting method inserted, screwed Coating contact gold plated Family construction form M12 Thread M12 x 1 suitable for corrugated tube (internal Ø) 10 mm Coding A Material contact Copper alloy No. of poles 4 Width across flats SW9 ECLASS-6.1 27279218 ECLASS-8.0 27279218 ECLASS-8.0 27279218 ECLASS-9.0 27060311	Coating contact	gold plated
suitable for corrugated tube (internal Ø) 6,5 mm Coding A Material contact Copper alloy No. of poles 4 Width across flats SW9 Side 2 Tightening torque Mounting method inserted, screwed Coating contact gold plated Family construction form M12 Thread M12 x 1 suitable for corrugated tube (internal Ø) 10 mm Coding A Material contact Copper alloy No. of poles 4 Width across flats SW13 Commercial data ECLASS-6.0 27279218 ECLASS-7.0 27279218 ECLASS-8.0 27279218 ECLASS-9.0 27060311	Family construction form	M8
Coding A Material contact Copper alloy No. of poles 4 Width across flats SW9 Side 2 Tightening torque 0,6 Nm Mounting method inserted, screwed Coating contact gold plated Family construction form M12 Thread M12 x 1 suitable for corrugated tube (internal Ø) 10 mm Coding A Material contact Copper alloy No. of poles 4 Width across flats SW13 Commercial data ECLASS-6.0 27279218 ECLASS-7.0 27279218 ECLASS-8.0 27279218 ECLASS-9.0 27060311	Thread	M8 x 1
Material contact Copper alloy No. of poles 4 Width across flats SW9 Side 2 Tightening torque 0,6 Nm Mounting method inserted, screwed Coating contact gold plated Family construction form M12 Thread M12 x 1 suitable for corrugated tube (internal Ø) 10 mm Coding A Material contact Copper alloy No. of poles 4 Width across flats SW13 Commercial data ECLASS-6.0 27279218 ECLASS-7.0 27279218 ECLASS-8.0 27279218 ECLASS-9.0 27060311	suitable for corrugated tube (internal Ø)	6,5 mm
No. of poles 4 Width across flats SW9 Side 2 Tightening torque 0,6 Nm Mounting method inserted, screwed Coating contact gold plated Family construction form M12 Thread M12 x 1 suitable for corrugated tube (internal Ø) 10 mm Coding A Material contact Copper alloy No. of poles 4 Width across flats SW13 Commercial data ECLASS-6.0 27279218 ECLASS-7.0 27279218 ECLASS-8.0 27279218 ECLASS-9.0 2700011	Coding	A
Side 2 Tightening torque 0,6 Nm Mounting method inserted, screwed Coating contact gold plated Family construction form M12 Thread M12 x 1 suitable for corrugated tube (internal Ø) 10 mm Coding A Material contact Copper alloy No. of poles 4 Width across flats SW13 Commercial data ECLASS-6.0 27279218 ECLASS-6.1 27279218 ECLASS-7.0 27279218 ECLASS-8.0 27279218 ECLASS-9.0 27279218	Material contact	Copper alloy
Side 2 Tightening torque 0,6 Nm Mounting method inserted, screwed Coating contact gold plated Family construction form M12 Thread M12 x 1 suitable for corrugated tube (internal Ø) 10 mm Coding A Material contact Copper alloy No. of poles 4 Width across flats SW13 Commercial data ECLASS-6.0 27279218 ECLASS-6.1 27279218 ECLASS-7.0 27279218 ECLASS-8.0 27279218 ECLASS-9.0 27000311	No. of poles	4
Tightening torque 0,6 Nm Mounting method inserted, screwed Coating contact gold plated Family construction form M12 Thread M12 x 1 suitable for corrugated tube (internal Ø) 10 mm Coding A Material contact Copper alloy No. of poles 4 Width across flats SW13 Commercial data ECLASS-6.0 27279218 ECLASS-7.0 27279218 ECLASS-8.0 27279218 ECLASS-9.0 27060311	Width across flats	SW9
Mounting method inserted, screwed Coating contact gold plated Family construction form M12 Thread M12 x 1 suitable for corrugated tube (internal ∅) 10 mm Coding A Material contact Copper alloy No. of poles 4 Width across flats SW13 Commercial data ECLASS-6.0 27279218 ECLASS-7.0 27279218 ECLASS-8.0 27279218 ECLASS-9.0 27279218 ECLASS-9.0 27279218	Side 2	
Coating contact gold plated Family construction form M12 Thread M12 x 1 suitable for corrugated tube (internal Ø) 10 mm Coding A Material contact Copper alloy No. of poles 4 Width across flats SW13 Commercial data ECLASS-6.0 27279218 ECLASS-7.0 27279218 ECLASS-8.0 27279218 ECLASS-9.0 27060311	Tightening torque	0,6 Nm
Family construction form M12 Thread M12 x 1 suitable for corrugated tube (internal Ø) 10 mm Coding A Material contact Copper alloy No. of poles 4 Width across flats SW13 Commercial data ECLASS-6.0 27279218 ECLASS-6.1 27279218 ECLASS-7.0 27279218 ECLASS-8.0 27279218 ECLASS-9.0 27060311	Mounting method	inserted, screwed
Thread M12 x 1 suitable for corrugated tube (internal ∅) 10 mm Coding A Material contact Copper alloy No. of poles 4 Width across flats SW13 Commercial data ECLASS-6.0 27279218 ECLASS-6.1 27279218 ECLASS-7.0 27279218 ECLASS-8.0 27279218 ECLASS-9.0 27060311	Coating contact	gold plated
Suitable for corrugated tube (internal Ø) 10 mm	Family construction form	M12
Coding A Material contact Copper alloy No. of poles 4 Width across flats SW13 Commercial data ECLASS-6.0 27279218 ECLASS-6.1 27279218 ECLASS-7.0 27279218 ECLASS-8.0 27279218 ECLASS-9.0 27060311	Thread	M12 x 1
Material contact Copper alloy No. of poles 4 Width across flats SW13 Commercial data ECLASS-6.0 27279218 ECLASS-6.1 27279218 ECLASS-7.0 27279218 ECLASS-8.0 27279218 ECLASS-9.0 27060311	suitable for corrugated tube (internal Ø)	10 mm
No. of poles 4 Width across flats SW13 Commercial data ECLASS-6.0 27279218 ECLASS-6.1 27279218 ECLASS-7.0 27279218 ECLASS-8.0 27279218 ECLASS-9.0 27060311	Coding	A
Width across flats SW13 Commercial data ECLASS-6.0 27279218 ECLASS-6.1 27279218 ECLASS-7.0 27279218 ECLASS-8.0 27279218 ECLASS-9.0 27060311	Material contact	Copper alloy
Commercial data ECLASS-6.0 27279218 ECLASS-6.1 27279218 ECLASS-7.0 27279218 ECLASS-8.0 27279218 ECLASS-9.0 27060311	No. of poles	
ECLASS-6.0 27279218 ECLASS-6.1 27279218 ECLASS-7.0 27279218 ECLASS-8.0 27279218 ECLASS-9.0 27060311	Width across flats	SW13
ECLASS-6.1 27279218 ECLASS-7.0 27279218 ECLASS-8.0 27279218 ECLASS-9.0 27060311	Commercial data	
ECLASS-7.0 27279218 ECLASS-8.0 27279218 ECLASS-9.0 27060311	ECLASS-6.0	27279218
ECLASS-8.0 27279218 ECLASS-9.0 27060311	ECLASS-6.1	27279218
ECLASS-9.0 27060311	ECLASS-7.0	27279218
07000014	ECLASS-8.0	27279218
ECLASS-10.1 27060311	ECLASS-9.0	27060311
	ECLASS-10.1	27060311
ECLASS-11.1 27060311	ECLASS-11.1	27060311
ECLASS-12.0 27060311	ECLASS-12.0	27060311

The information in this Product-PDF has been compiled with the utmost care. Liability for the correctness completeness and topicality of the information is restricted to gross negligence. Version: 2024-04-28



stay connected

ETIM-5.0	EC001855
customs tariff number	85444290
GTIN	4048879123365
Packaging unit	1
Electrical data Supply	
Operating voltage AC max.	50 V
Operating voltage DC max.	60 V
Operating voltage AC (UL-listed)	30 V
Operating voltage DC (UL-listed)	30 V
Current operating per contact max.	4 A
Device protection Electrical	
Degree of protection (EN IEC 60529)	IP65, IP67, IP68, IP66K
Additional condition protection degree	inserted, screwed
Pollution Degree	3
Rated surge voltage	1,5 kV
Material group (IEC 60664-1)	I,o KV
Mechanical data Material data	
·	Nickeled
Coating locking Metarial gasket	FKM
Material gasket Material housing	PUR
Locking material	Zinc die-casting
	Ziric die-Casting
Mechanical data Mounting data	
Mounting method	inserted, screwed, Shaking protection
Environmental characteristics Climatic	
Operating temperature min.	-25 °C
Operating temperature max.	85 °C
Additional condition temperature range	depending on cable quality
Important installation notes	
Note on strain relief	Protect the connectors by suitable measures from mechanical loads, e.g. by the usage of cable ties.
Note on bending radius	Attention: Observe the permissible bending radii when laying cables, as the IP protection class can be endangered by excessive bending forces.
Conformity	
Product standard	DIN EN 61076-2-101 (M12), DIN EN 61076-2-114 (M8)
Installation Cable	
Cable identification	631
Cable Type	3
Jacket Color	black
Type of Certificate	cURus
Amount stranding	1
Stranding	4 wires twisted
wire arrangement	brown, black, blue, white
Cable weigth	33 g/m
Material jacket	PUR
Shore hardness jacket	90 ± 5 Shore A
Freedom from ingredients (jacket)	lead-free, cadmium-free, CFC-free, halogen-free, silicone-free
Outer-diameter (jacket)	4,5 mm
Tolerance outer diameter (sheath)	±5%
Material wire insulation	PP
Amount wires	4
Outer diameter insulation	1,25 mm
Outer diameter tolerance core insulation	±5%



stay connected

Shore hardness wire insulation	70 ± 5 Shore D
Ingredient freeness wire insulation	lead-free, cadmium-free, CFC-free, halogen-free, silicone-free
Amount strands (wire)	32
Diameter of single wires	0,1 mm
Conductor crosssection (wire)	0,25 mm ²
Material conductor wire	Stranded copper wire, bare
Conductor type (wire)	strand class 6
Traversing distance (C-track)	10 m @ 25 °C horizontal
Current load capacity (standard)	to DIN VDE 0298-4
Current load capacity min. wire	3,6 A
Electrical resistance line constant wire	79 Ω/km @ 20 °C
Nominal voltage power AC max.	300 V
Power frequency withstand voltage power (wire - jacket)	2,5 kV @ 60 s
AC withstand voltage power (wire - wire)	2,5 kV @ 60 s
Min. operating temperature (static)	-40 °C
Max. operating temperature (fixed)	80 °C / 90 °C @ 10000 h Operation
Operating temperature min. (dynamic)	-25 °C
Operating temperature max. (dynamic)	80 °C / 90 °C @ 10000 h Operation
UV resistance	DIN EN ISO 4892-2 A
Flame resistance	UL 1581 § 1090 UL 1581 § 1100 FT2 IEC 60332-2-2
chemical resistance	Good, application-related testing
Gasoline resistance	Good, application-related testing
Oil resistance	Good, application-related testing DIN EN 60811-404
No. of bending cycles (C-track)	10 Mio. @ 25 °C
Bending radius (fixed)	5 x Outer diameter
Bending radius (dynamic)	10 x Outer diameter
No. of torsion cycles	2 Mio.
Torsion speed	35 cycles/min
Torsion stress	± 180 °/m