

M8 male 0° / M12 female 0° A-cod.

PUR 4x0.25 gy UL/CSA 10m

⚠ NOTICE ⚠ PRODUCT IS DISCONTINUED. PLEASE HAVE A LOOK AT THE ALTERNATIVE PRODUCTS.

Male straight - female straight

M8 - M12, 4-pole

M12, A-coded

Art-No. 7005 - M12/M8 Lite - (plastic hexagonal screw) on request

Further cable lengths on request.

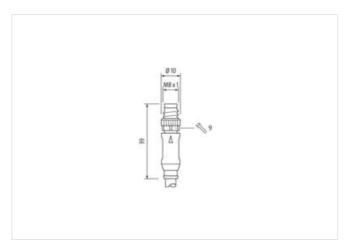
Plastic housings with good resistance against chemicals and oils.

The resistance to aggressive media should be individually tested for your application. Further details on request.

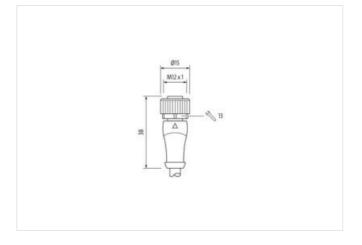
Link to Product

Illustration

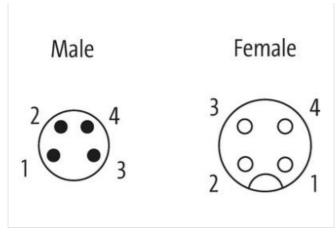












Product may differ from Image











Cable length	10 m
Side 1	
Tightening torque	0,4 Nm
Mounting method	inserted, screwed
Coating contact	gold plated
Family construction form	M8
Thread	M8 x 1
suitable for corrugated tube (internal Ø)	6,5 mm
Coding	A
Material contact	Copper alloy
No. of poles	4
Width across flats	SW9
Side 2	
Tightening torque	0,6 Nm
Mounting method	inserted, screwed
Coating contact	gold plated
Family construction form	M12
Thread	M12 x 1
suitable for corrugated tube (internal Ø)	10 mm
Coding	A
Material contact	Copper alloy
No. of poles	4
Width across flats	SW13
Commercial data	
ECLASS-6.0	27279218
ECLASS-6.1	27279218
ECLASS-7.0	27279218
ECLASS-8.0	27279218
ECLASS-9.0	27060311
ECLASS-10.1	27060311
ECLASS-11.1	27060311
ECLASS-12.0	27060311

The information in this Product-PDF has been compiled with the utmost care. Liability for the correctness completeness and topicality of the information is restricted to gross negligence. Version: 2024-05-05



stay connected

ETIM-5.0	EC001855
customs tariff number	85444290
GTIN	4048879123518
Packaging unit	1
	<u>'</u>
Electrical data Supply	
Operating voltage AC max.	50 V
Operating voltage DC max.	60 V
Operating voltage AC (UL-listed)	30 V
Operating voltage DC (UL-listed)	30 V
Current operating per contact max.	4 A
Device protection Electrical	
Degree of protection (EN IEC 60529)	IP65, IP67, IP68, IP66K
Additional condition protection degree	inserted, screwed
Pollution Degree	3
Rated surge voltage	1,5 kV
Material group (IEC 60664-1)	T
Mechanical data Material data	
Coating locking	Nickeled
Material gasket	FKM
Material housing	PUR
Locking material	Zinc die-casting
Mechanical data Mounting data	
Mounting method	inserted, screwed, Shaking protection
Environmental characteristics Climatic	
Operating temperature min.	-25 °C
Operating temperature max.	85 °C
Operating temperature max. Additional condition temperature range	85 °C depending on cable quality
Additional condition temperature range	
Additional condition temperature range Conformity	depending on cable quality
Additional condition temperature range Conformity Product standard Installation Cable	depending on cable quality DIN EN 61076-2-101 (M12), DIN EN 61076-2-114 (M8)
Additional condition temperature range Conformity Product standard Installation Cable Cable identification	DIN EN 61076-2-101 (M12), DIN EN 61076-2-114 (M8)
Additional condition temperature range Conformity Product standard Installation Cable Cable identification Cable Type	depending on cable quality DIN EN 61076-2-101 (M12), DIN EN 61076-2-114 (M8) 221 2
Additional condition temperature range Conformity Product standard Installation Cable Cable identification Cable Type Jacket Color	depending on cable quality DIN EN 61076-2-101 (M12), DIN EN 61076-2-114 (M8) 221 2 gray
Additional condition temperature range Conformity Product standard Installation Cable Cable identification Cable Type Jacket Color Type of Certificate	depending on cable quality DIN EN 61076-2-101 (M12), DIN EN 61076-2-114 (M8) 221 2
Additional condition temperature range Conformity Product standard Installation Cable Cable identification Cable Type Jacket Color Type of Certificate Amount stranding	depending on cable quality DIN EN 61076-2-101 (M12), DIN EN 61076-2-114 (M8) 221 2 gray cURus 1
Additional condition temperature range Conformity Product standard Installation Cable Cable identification Cable Type Jacket Color Type of Certificate Amount stranding Stranding	depending on cable quality DIN EN 61076-2-101 (M12), DIN EN 61076-2-114 (M8) 221 2 gray cURus 1 4 wires twisted
Additional condition temperature range Conformity Product standard Installation Cable Cable identification Cable Type Jacket Color Type of Certificate Amount stranding Stranding wire arrangement	depending on cable quality DIN EN 61076-2-101 (M12), DIN EN 61076-2-114 (M8) 221 2 gray cURus 1 4 wires twisted brown, black, blue, white
Additional condition temperature range Conformity Product standard Installation Cable Cable identification Cable Type Jacket Color Type of Certificate Amount stranding Stranding wire arrangement Traversing distance (C-track)	depending on cable quality DIN EN 61076-2-101 (M12), DIN EN 61076-2-114 (M8) 221 2 gray cURus 1 4 wires twisted
Additional condition temperature range Conformity Product standard Installation Cable Cable identification Cable Type Jacket Color Type of Certificate Amount stranding Stranding wire arrangement Traversing distance (C-track) Travel speed (C-track)	depending on cable quality DIN EN 61076-2-101 (M12), DIN EN 61076-2-114 (M8) 221 2 gray cURus 1 4 wires twisted brown, black, blue, white 5 m @ 25 °C horizontal 2 Mio. @ 25 °C
Additional condition temperature range Conformity Product standard Installation Cable Cable identification Cable Type Jacket Color Type of Certificate Amount stranding Stranding wire arrangement Traversing distance (C-track) Travel speed (C-track) Cable weigth	depending on cable quality DIN EN 61076-2-101 (M12), DIN EN 61076-2-114 (M8) 221 2 gray cURus 1 4 wires twisted brown, black, blue, white 5 m @ 25 °C horizontal 2 Mio. @ 25 °C 32,01 g/m
Additional condition temperature range Conformity Product standard Installation Cable Cable identification Cable Type Jacket Color Type of Certificate Amount stranding Stranding wire arrangement Traversing distance (C-track) Travel speed (C-track) Cable weigth Material jacket	depending on cable quality DIN EN 61076-2-101 (M12), DIN EN 61076-2-114 (M8) 221 2 gray cURus 1 4 wires twisted brown, black, blue, white 5 m @ 25 °C horizontal 2 Mio. @ 25 °C
Additional condition temperature range Conformity Product standard Installation Cable Cable identification Cable Type Jacket Color Type of Certificate Amount stranding Stranding wire arrangement Traversing distance (C-track) Travel speed (C-track) Cable weigth	depending on cable quality DIN EN 61076-2-101 (M12), DIN EN 61076-2-114 (M8) 221 2 gray cURus 1 4 wires twisted brown, black, blue, white 5 m @ 25 °C horizontal 2 Mio. @ 25 °C 32,01 g/m PUR
Additional condition temperature range Conformity Product standard Installation Cable Cable identification Cable Type Jacket Color Type of Certificate Amount stranding Stranding wire arrangement Traversing distance (C-track) Travel speed (C-track) Cable weigth Material jacket Shore hardness jacket Freedom from ingredients (jacket)	depending on cable quality DIN EN 61076-2-101 (M12), DIN EN 61076-2-114 (M8) 221 2 gray cURus 1 4 wires twisted brown, black, blue, white 5 m @ 25 °C horizontal 2 Mio. @ 25 °C 32,01 g/m PUR 85 ± 5 Shore A
Additional condition temperature range Conformity Product standard Installation Cable Cable identification Cable Type Jacket Color Type of Certificate Amount stranding Stranding wire arrangement Traversing distance (C-track) Travel speed (C-track) Cable weigth Material jacket Shore hardness jacket Freedom from ingredients (jacket) Outer-diameter (jacket)	depending on cable quality DIN EN 61076-2-101 (M12), DIN EN 61076-2-114 (M8) 221 2 gray cURus 1 4 wires twisted brown, black, blue, white 5 m @ 25 °C horizontal 2 Mio. @ 25 °C 32,01 g/m PUR 85 ± 5 Shore A lead-free, cadmium-free, CFC-free, silicone-free
Additional condition temperature range Conformity Product standard Installation Cable Cable identification Cable Type Jacket Color Type of Certificate Amount stranding Stranding wire arrangement Traversing distance (C-track) Travel speed (C-track) Cable weigth Material jacket Shore hardness jacket Freedom from ingredients (jacket)	depending on cable quality DIN EN 61076-2-101 (M12), DIN EN 61076-2-114 (M8) 221 2 gray cURus 1 4 wires twisted brown, black, blue, white 5 m @ 25 °C horizontal 2 Mio. @ 25 °C 32,01 g/m PUR 85 ± 5 Shore A lead-free, cadmium-free, CFC-free, silicone-free 4,6 mm
Conformity Product standard Installation Cable Cable identification Cable Type Jacket Color Type of Certificate Amount stranding Stranding wire arrangement Traversing distance (C-track) Travel speed (C-track) Cable weigth Material jacket Shore hardness jacket Freedom from ingredients (jacket) Outer-diameter (jacket) Tolerance outer diameter (sheath)	depending on cable quality DIN EN 61076-2-101 (M12), DIN EN 61076-2-114 (M8) 221 2 gray cURus 1 4 wires twisted brown, black, blue, white 5 m @ 25 °C horizontal 2 Mio. @ 25 °C 32,01 g/m PUR 85 ± 5 Shore A lead-free, cadmium-free, CFC-free, silicone-free 4,6 mm ± 5 %
Conformity Product standard Installation Cable Cable identification Cable Type Jacket Color Type of Certificate Amount stranding Stranding wire arrangement Traversing distance (C-track) Travel speed (C-track) Cable weigth Material jacket Shore hardness jacket Freedom from ingredients (jacket) Outer-diameter (jacket) Tolerance outer diameter (sheath) Material wire insulation Amount wires	depending on cable quality DIN EN 61076-2-101 (M12), DIN EN 61076-2-114 (M8) 221 2 gray cURus 1 4 wires twisted brown, black, blue, white 5 m @ 25 °C horizontal 2 Mio. @ 25 °C 32,01 g/m PUR 85 ± 5 Shore A lead-free, cadmium-free, CFC-free, silicone-free 4,6 mm ± 5 % PVC 4
Conformity Product standard Installation Cable Cable identification Cable Type Jacket Color Type of Certificate Amount stranding Stranding wire arrangement Traversing distance (C-track) Travel speed (C-track) Cable weigth Material jacket Shore hardness jacket Freedom from ingredients (jacket) Outer-diameter (jacket) Tolerance outer diameter (sheath) Material wire insulation Amount wires Outer diameter insulation	depending on cable quality DIN EN 61076-2-101 (M12), DIN EN 61076-2-114 (M8) 221 2 gray cURus 1 4 wires twisted brown, black, blue, white 5 m @ 25 °C horizontal 2 Mio. @ 25 °C 32,01 g/m PUR 85 ± 5 Shore A lead-free, cadmium-free, CFC-free, silicone-free 4,6 mm ± 5 % PVC 4 1,25 mm
Conformity Product standard Installation Cable Cable identification Cable Type Jacket Color Type of Certificate Amount stranding Stranding wire arrangement Traversing distance (C-track) Travel speed (C-track) Cable weigth Material jacket Shore hardness jacket Freedom from ingredients (jacket) Outer-diameter (jacket) Tolerance outer diameter (sheath) Material wire insulation Amount wires Outer diameter tolerance core insulation	depending on cable quality DIN EN 61076-2-101 (M12), DIN EN 61076-2-114 (M8) 221 2 gray cURus 1 4 wires twisted brown, black, blue, white 5 m @ 25 °C horizontal 2 Mio. @ 25 °C 32,01 g/m PUR 85 ± 5 Shore A lead-free, cadmium-free, CFC-free, silicone-free 4,6 mm ± 5 % PVC 4 1,25 mm ± 5 %
Conformity Product standard Installation Cable Cable identification Cable Type Jacket Color Type of Certificate Amount stranding Stranding wire arrangement Traversing distance (C-track) Travel speed (C-track) Cable weigth Material jacket Shore hardness jacket Freedom from ingredients (jacket) Outer-diameter (jacket) Tolerance outer diameter (sheath) Material wire insulation Amount wires Outer diameter insulation	depending on cable quality DIN EN 61076-2-101 (M12), DIN EN 61076-2-114 (M8) 221 2 gray cURus 1 4 wires twisted brown, black, blue, white 5 m @ 25 °C horizontal 2 Mio. @ 25 °C 32,01 g/m PUR 85 ± 5 Shore A lead-free, cadmium-free, CFC-free, silicone-free 4,6 mm ± 5 % PVC 4 1,25 mm

The information in this Product-PDF has been compiled with the utmost care. Liability for the correctness completeness and topicality of the information is restricted to gross negligence. Version: 2024-05-05



Ingredient freeness wire insulation	lead-free, cadmium-free, CFC-free, silicone-free
Amount strands (wire)	32
Diameter of single wires	0,1 mm
Conductor crosssection (wire)	0,25 mm²
Material conductor wire	Stranded copper wire, bare
Conductor type (wire)	strand class 6
Nominal voltage AC max.	300 V
Current load capacity (standard)	to DIN VDE 0298-4
Current load capacity min. wire	3,6 A
Electrical resistance line constant wire	79 Ω/km @ 20 °C
AC withstand voltage (wire - wire)	2 kV @ 60 s
Power frequency withstand voltage (wire - jacket)	2 kV @ 60 s
Min. operating temperature (static)	-30 °C
Max. operating temperature (fixed)	0° 08 °C
Operating temperature min. (dynamic)	-5 °C
Operating temperature max. (dynamic)	80 °C
Flame resistance	IEC 60332-2-2 UL 1581 § 1090 UL 1581 § 1100 FT2
chemical resistance	Good, application-related testing
Gasoline resistance	Good, application-related testing
Oil resistance	Good, application-related testing DIN EN 60811-404
Bending radius (fixed)	10 x Outer diameter
Bending radius (dynamic)	15 x Outer diameter