

M8 male 0° / M8 female 0° A-cod. snap-in

PUR 3x0.25 gy UL/CSA+drag ch. 0.3m


Male straight – female straight M8 (Snap In) – M8 (Snap In), 3-pole Further cable lengths on request.

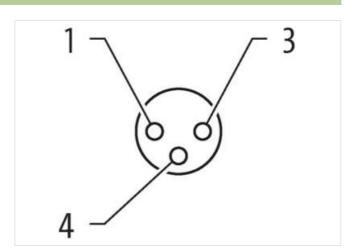
Plastic housings with good resistance against chemicals and oils.

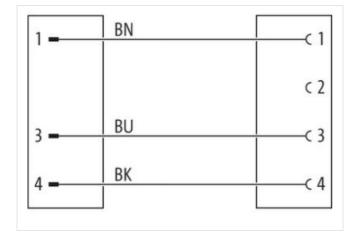
The resistance to aggressive media should be individually tested for your application. Further details on request.

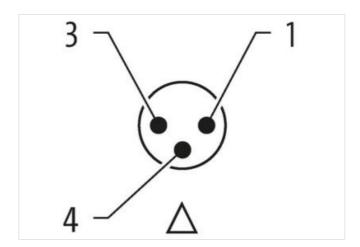
Link to Product

Illustration





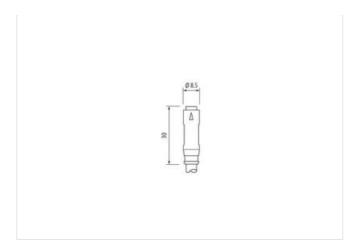






stay connected





Product may differ from Image











Cable length	0,3 m
Side 1	
Thread	M8
suitable for corrugated tube (internal Ø)	6,5 mm
Commercial data	
ECLASS-6.0	27279218
ECLASS-6.1	27279218
ECLASS-7.0	27279218
ECLASS-8.0	27279218
ECLASS-9.0	27060311
ECLASS-10.1	27060311
ECLASS-11.1	27060311
ECLASS-12.0	27060311
ETIM-5.0	EC001855
customs tariff number	85444290
GTIN	4048879124966
Packaging unit	1
Electrical data Supply	
Operating voltage AC max.	50 V
Operating voltage AC max. Operating voltage DC max.	50 V 60 V
Operating voltage DC max. Operating voltage AC (UL-listed)	
Operating voltage DC max. Operating voltage AC (UL-listed) Operating voltage DC (UL-listed)	60 V
Operating voltage DC max. Operating voltage AC (UL-listed)	60 V 30 V
Operating voltage DC max. Operating voltage AC (UL-listed) Operating voltage DC (UL-listed)	60 V 30 V 30 V
Operating voltage DC max. Operating voltage AC (UL-listed) Operating voltage DC (UL-listed) Current operating per contact max.	60 V 30 V 30 V
Operating voltage DC max. Operating voltage AC (UL-listed) Operating voltage DC (UL-listed) Current operating per contact max. Device protection Electrical	60 V 30 V 30 V 4 A
Operating voltage DC max. Operating voltage AC (UL-listed) Operating voltage DC (UL-listed) Current operating per contact max. Device protection Electrical Degree of protection (EN IEC 60529)	60 V 30 V 30 V 4 A
Operating voltage DC max. Operating voltage AC (UL-listed) Operating voltage DC (UL-listed) Current operating per contact max. Device protection Electrical Degree of protection (EN IEC 60529) Additional condition protection degree	60 V 30 V 30 V 4 A IP65 inserted, locked
Operating voltage DC max. Operating voltage AC (UL-listed) Operating voltage DC (UL-listed) Current operating per contact max. Device protection Electrical Degree of protection (EN IEC 60529) Additional condition protection degree Pollution Degree	60 V 30 V 30 V 4 A IP65 inserted, locked 3
Operating voltage DC max. Operating voltage AC (UL-listed) Operating voltage DC (UL-listed) Current operating per contact max. Device protection Electrical Degree of protection (EN IEC 60529) Additional condition protection degree Pollution Degree Rated surge voltage	60 V 30 V 30 V 4 A IP65 inserted, locked 3



stay connected

Mechanical data Mounting data	
Looking techniques	Snap In
Environmental characteristics Climatic	
·	05.00
Operating temperature min.	-25 °C
Operating temperature max.	85 °C
Additional condition temperature range	depending on cable quality
Conformity	
Product standard	DIN EN 61076-2-114 (M8)
Installation Cable	
Cable identification	230
Cable Type	3
Jacket Color	gray
Type of Certificate	cURus
Amount stranding	1
Stranding	3 wires twisted
wire arrangement	brown, black, blue
No. of bending cycles (C-track)	10 Mio. @ 25 °C
Cable weigth	26,4 g/m
Material jacket	PUR
Shore hardness jacket	90 ± 5 Shore A
Freedom from ingredients (jacket)	lead-free, cadmium-free, CFC-free, halogen-free, silicone-free
Outer-diameter (jacket)	4,1 mm
Tolerance outer diameter (sheath)	± 5 %
Material wire insulation	PP
Amount wires	3
Outer diameter insulation	1,25 mm
Outer diameter tolerance core insulation	± 5 %
Shore hardness wire insulation	70 ± 5 Shore D
Ingredient freeness wire insulation	lead-free, cadmium-free, CFC-free, halogen-free, silicone-free
Amount strands (wire)	32
Diameter of single wires	0,1 mm
Conductor crosssection (wire)	0,25 mm ²
Material conductor wire	Stranded copper wire, bare
Conductor type (wire)	strand class 6
Traversing distance (C-track)	10 m @ 25 °C horizontal
Current load capacity (standard)	to DIN VDE 0298-4
Current load capacity min. wire	4,5 A
Electrical resistance line constant wire	79 Ω/km @ 20 °C
Nominal voltage power AC max.	300 V
Power frequency withstand voltage power (wire - jacket)	2,5 kV @ 60 s
AC withstand voltage power (wire - wire)	2,5 kV @ 60 s
Min. operating temperature (static)	-40 °C
Max. operating temperature (fixed)	80 °C / 90 °C @ 10000 h Operation
Operating temperature min. (dynamic)	-25 °C
Operating temperature max. (dynamic)	80 °C / 90 °C @ 10000 h Operation
Flame resistance	IEC 60332-2-2 UL 1581 § 1090 UL 1581 § 1100 FT2
chemical resistance	Good, application-related testing
Gasoline resistance	Good, application-related testing
Oil resistance	Good, application-related testing DIN EN 60811-404
Bending radius (fixed)	5 x Outer diameter
Bending radius (dynamic)	10 x Outer diameter
No. of torsion cycles	2 Mio.

The information in this Product-PDF has been compiled with the utmost care. Liability for the correctness completeness and topicality of the information is restricted to gross negligence. Version: 2024-04-28



Torsion speed 35 cycles/min

Torsion stress ± 180 °/m