

3

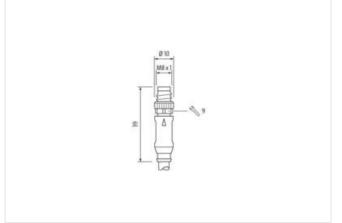
M8 male 0° / M8 female 0° A-cod.

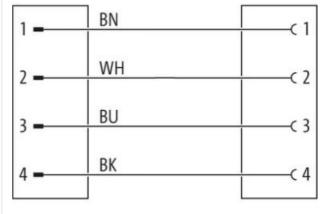
PUR 4x0.25 gy UL/CSA+drag ch. 1.5m

Male straight – female straight M8 – M8, 4-pole Art-No. 7005 - M8 Lite - (plastic hexagonal screw) on request Plastic housings with good resistance against chemicals and oils. The resistance to aggressive media should be individually tested for your application. Further details on request. Further cable lengths on request.

## Link to Product

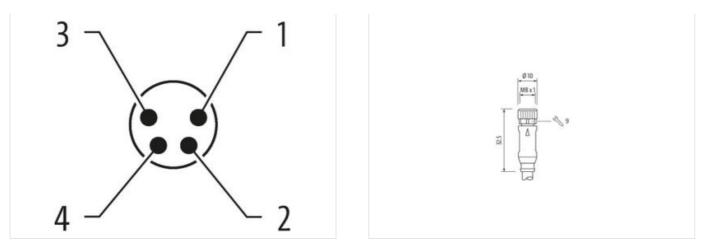






The information in this Product-PDF has been compiled with the utmost care. Liability for the correctness completeness and topicality of the information is restricted to gross negligence. Version: 2024-05-08





Product may differ from Image



Cable length	1,5 m
Side 1	
Tightening torque	0,4 Nm
Mounting method	inserted, screwed
Coating contact	gold plated
Family construction form	M8
Thread	M8 x 1
suitable for corrugated tube (internal $Ø$ )	6,5 mm
Material contact	Copper alloy
No. of poles	4
Width across flats	SW9
Side 2	
Tightening torque	0,4 Nm
Mounting method	inserted, screwed
Coating contact	gold plated
Family construction form	M8
Thread	M8 x 1
Material contact	Copper alloy
No. of poles	4
Commercial data	
ECLASS-6.0	27279218
ECLASS-6.1	27279218
ECLASS-7.0	27279218
ECLASS-8.0	27279218
ECLASS-9.0	27060311
ECLASS-10.1	27060311
ECLASS-11.1	27060311
ECLASS-12.0	27060311
ETIM-5.0	EC001855
customs tariff number	85444290
GTIN	4048879130134
Packaging unit	1
Electrical data   Supply	

The information in this Product-PDF has been compiled with the utmost care. Liability for the correctness completeness and topicality of the information is restricted to gross negligence. Version: 2024-05-08



Operating voltage AC max.	50 V
Operating voltage AC max. Operating voltage DC max.	50 V 60 V
Operating voltage DC max. Operating voltage AC (UL-listed)	30 V
Operating voltage DC (UL-listed)	30 V
Current operating per contact max.	4 A
	47
Diagnostics	
Status indication LED	no
Device protection   Electrical	
Degree of protection (EN IEC 60529)	IP65, IP67, IP68, IP66K
Additional condition protection degree	inserted, screwed
Pollution Degree	3
Rated surge voltage	1,5 kV
Material group (IEC 60664-1)	1
Mechanical data   Material data	
Coating locking	Nickeled
Material gasket	FKM
Material housing	PUR
Locking material	Zinc die-casting
Mechanical data   Mounting data	
Mounting method	inserted, screwed, Shaking protection
-	
Environmental characteristics   Climatic	
Operating temperature min.	-25 °C
Operating temperature max.	85 °C
Additional condition temperature range	depending on cable quality
Important installation notes	
Note on strain relief	Protect the connectors by suitable measures from mechanical loads, e.g. by the usage of cable ties.
Note on bending radius	Attention: Observe the permissible bending radii when laying cables, as the IP protection class can be endangered by excessive bending forces.
Conformity	
Product standard	DIN EN 61076-2-114 (M8)
Product standard Installation   Cable	DIN EN 61076-2-114 (M8)
Installation   Cable	
Installation   Cable	231
Installation   Cable Cable identification Cable Type	231 3
Installation   Cable Cable identification Cable Type Jacket Color	231
Installation   Cable Cable identification Cable Type Jacket Color Type of Certificate	231 3 gray
Installation   Cable Cable identification Cable Type Jacket Color Type of Certificate Amount stranding	231 3 gray cURus
Installation   Cable Cable identification Cable Type Jacket Color Type of Certificate Amount stranding Stranding	231 3 gray cURus 1
Installation   Cable Cable identification Cable Type Jacket Color Type of Certificate Amount stranding Stranding wire arrangement	231 3 gray cURus 1 4 wires twisted
Installation   Cable Cable identification Cable Type Jacket Color Type of Certificate Amount stranding Stranding wire arrangement Traversing distance (C-track)	231 3 gray cURus 1 4 wires twisted brown, black, blue, white
Installation   Cable Cable identification Cable Type Jacket Color Type of Certificate Amount stranding Stranding wire arrangement Traversing distance (C-track) Cable weigth	231 3 gray cURus 1 4 wires twisted brown, black, blue, white 10 m @ 25 °C   horizontal
Installation   Cable Cable identification Cable Type Jacket Color Type of Certificate Amount stranding Stranding wire arrangement Traversing distance (C-track) Cable weigth Material jacket	231 3 gray cURus 1 4 wires twisted brown, black, blue, white 10 m @ 25 °C   horizontal 33 g/m
Installation   Cable Cable identification Cable Type Jacket Color Type of Certificate Amount stranding Stranding wire arrangement Traversing distance (C-track) Cable weigth Material jacket Shore hardness jacket	231 3 gray cURus 1 4 wires twisted brown, black, blue, white 10 m @ 25 °C   horizontal 33 g/m PUR
Installation   Cable Cable identification Cable Type Jacket Color Type of Certificate Amount stranding Stranding wire arrangement Traversing distance (C-track) Cable weigth Material jacket Shore hardness jacket Freedom from ingredients (jacket) Outer-diameter (jacket)	231 3 gray cURus 1 4 wires twisted brown, black, blue, white 10 m @ 25 °C   horizontal 33 g/m PUR 90 ± 5 Shore A lead-free, cadmium-free, CFC-free, halogen-free 4,5 mm
Installation   Cable Cable identification Cable Type Jacket Color Type of Certificate Amount stranding Stranding wire arrangement Traversing distance (C-track) Cable weigth Material jacket Shore hardness jacket Freedom from ingredients (jacket) Outer-diameter (jacket)	231         3         gray         cURus         1         4 wires twisted         brown, black, blue, white         10 m @ 25 °C   horizontal         33 g/m         PUR         90 ± 5 Shore A         lead-free, cadmium-free, CFC-free, halogen-free, silicone-free         4,5 mm         ± 5 %
Installation   Cable Cable identification Cable Type Jacket Color Type of Certificate Amount stranding Stranding wire arrangement Traversing distance (C-track) Cable weigth Material jacket Shore hardness jacket Freedom from ingredients (jacket) Outer-diameter (jacket) Tolerance outer diameter (sheath)	231 3 gray cURus 1 4 wires twisted brown, black, blue, white 10 m @ 25 °C   horizontal 33 g/m PUR 90 ± 5 Shore A lead-free, cadmium-free, CFC-free, halogen-free 4,5 mm
Installation   Cable Cable identification Cable Type Jacket Color Type of Certificate Amount stranding Stranding wire arrangement Traversing distance (C-track) Cable weigth Material jacket Shore hardness jacket Freedom from ingredients (jacket) Outer-diameter (jacket) Tolerance outer diameter (sheath) Material wire insulation	231         3         gray         cURus         1         4 wires twisted         brown, black, blue, white         10 m @ 25 °C   horizontal         33 g/m         PUR         90 ± 5 Shore A         lead-free, cadmium-free, CFC-free, halogen-free, silicone-free         4,5 mm         ± 5 %
Installation   Cable Cable identification Cable Type Jacket Color Type of Certificate Amount stranding Stranding wire arrangement Traversing distance (C-track) Cable weigth Material jacket Shore hardness jacket Freedom from ingredients (jacket) Outer-diameter (jacket) Tolerance outer diameter (sheath) Material wire insulation Amount wires	231         3         gray         cURus         1         4 wires twisted         brown, black, blue, white         10 m @ 25 °C   horizontal         33 g/m         PUR         90 ± 5 Shore A         lead-free, cadmium-free, CFC-free, halogen-free, silicone-free         4,5 mm         ± 5 %         PP
Installation   Cable Cable identification Cable Type Jacket Color Type of Certificate Amount stranding Stranding wire arrangement Traversing distance (C-track) Cable weigth Material jacket Shore hardness jacket Freedom from ingredients (jacket) Outer-diameter (jacket) Tolerance outer diameter (sheath) Material wire insulation Amount wires Outer diameter insulation	231         3         gray         cURus         1         4 wires twisted         brown, black, blue, white         10 m @ 25 °C   horizontal         33 g/m         PUR         90 ± 5 Shore A         lead-free, cadmium-free, CFC-free, halogen-free, silicone-free         4,5 mm         ± 5 %         PP         4
Product standard Installation   Cable Cable identification Cable Type Jacket Color Type of Certificate Amount stranding Stranding wire arrangement Traversing distance (C-track) Cable weigth Material jacket Shore hardness jacket Freedom from ingredients (jacket) Outer-diameter (jacket) Tolerance outer diameter (sheath) Material wire insulation Amount wires Outer diameter insulation Outer diameter tolerance core insulation Shore hardness wire insulation	231         3         gray         cURus         1         4 wires twisted         brown, black, blue, white         10 m @ 25 °C   horizontal         33 g/m         PUR         90 ± 5 Shore A         lead-free, cadmium-free, CFC-free, halogen-free         4,5 mm         ± 5 %         PP         4         1,25 mm

The information in this Product-PDF has been compiled with the utmost care. Liability for the correctness completeness and topicality of the information is restricted to gross negligence. Version: 2024-05-08



Amount strands (wire)	32
Diameter of single wires	0,1 mm
Conductor crosssection (wire)	0,25 mm <sup>2</sup>
Material conductor wire	Stranded copper wire, bare
Conductor type (wire)	strand class 6
Nominal voltage AC max.	300 V
Current load capacity (standard)	to DIN VDE 0298-4
Current load capacity min. wire	3,6 A
Electrical resistance line constant wire	79 Ω/km @ 20 °C
AC withstand voltage (wire - wire)	2,5 kV @ 60 s
Power frequency withstand voltage (wire - jacket)	2,5 kV @ 60 s
Min. operating temperature (static)	-40 °C
Max. operating temperature (fixed)	80 °C / 90 °C @ 10000 h Operation
Operating temperature min. (dynamic)	-25 °C
Operating temperature max. (dynamic)	80 °C / 90 °C @ 10000 h Operation
Flame resistance	IEC 60332-2-2   UL 1581 § 1090   UL 1581 § 1100 FT2
chemical resistance	Good, application-related testing
Gasoline resistance	Good, application-related testing
Oil resistance	Good, application-related testing   DIN EN 60811-404
Bending radius (fixed)	5 x Outer diameter
Bending radius (dynamic)	10 x Outer diameter
Travel speed (C-track)	10 Mio. @ 25 °C
No. of torsion cycles	2 Mio.
Torsion stress	± 180 °/m
Torsion speed	35 cycles/min

The information in this Product-PDF has been compiled with the utmost care. Liability for the correctness completeness and topicality of the information is restricted to gross negligence. Version: 2024-05-08