

7/8" female recept. front

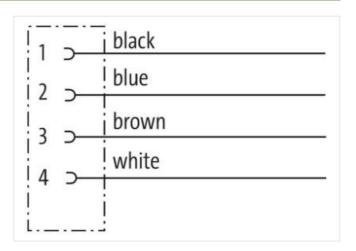
Wires 4x0.75 0.2m

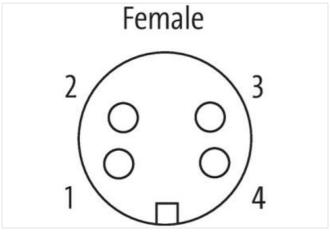
Flange female 7/8" (4-pole) with multi-strand wire

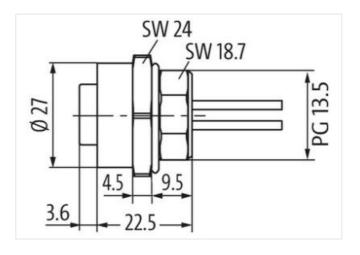
Link to Product

Illustration









Product may o	differ from	Image
---------------	-------------	-------

Cable length	0,2 m	
Side 1		
Tightening torque	1,5 Nm	
Coating contact	gold plated	
Family construction form	7/8"	
Thread	7/8"	
Material contact	Brass	
Width across flats	SW24	
Commercial data		
ECLASS-6.0	27279218	

The information in this Product-PDF has been compiled with the utmost care. Liability for the correctness completeness and topicality of the information is restricted to gross negligence. Version: 2024-05-13



ECLASS-6.1	27279220
ECLASS-7.0	27440103
ECLASS-8.0	27440103
ECLASS-9.0	27440103
ECLASS-10.1	27440103
ECLASS-11.1	27440103
ECLASS-12.0	27440103
ETIM-5.0	EC001855
customs tariff number	85444290
GTIN	4048879134651
Packaging unit	1
Electrical data Supply	
Operating voltage AC max.	300 V
Operating voltage AC max. (UL-listed)	600 V
Current operating per contact max.	7 A
Device protection Electrical	
Degree of protection (EN IEC 60529)	IP68
Additional condition protection degree	inserted, screwed
Pollution Degree	3
Rated surge voltage	4 kV
Material group (IEC 60664-1)	III
Mechanical data Material data	
Coating housing	nickel plated
Material housing	Zinc die-casting
Mechanical data Mounting data	
Mounting method	inserted, screwed, Shaking protection
Environmental characteristics Climatic	
Operating temperature min.	-25 °C
Operating temperature max.	85 °C
Additional condition temperature range	depending on cable quality
Important installation notes	
Note on strain relief	Protect the connectors by suitable measures from mechanical loads, e.g. by the usage of cable ties.
Note on bending radius	Attention: Observe the permissible bending radii when laying cables, as the IP protection class can be endangered by excessive bending forces.
Resistances Cable	
Cable identification	977
wire arrangement	brown, white, blue, black
Material wire insulation	PVC
	4
Amount wires	4
Conductor crosssection (wire)	0,75 mm ²
Conductor crosssection (wire)	0,75 mm²
Conductor crosssection (wire) Flame resistance	0,75 mm ² UL 1581 § 1090 UL 1581 § 1100 FT2 IEC 60332-2-2