

7/8" male recept. front

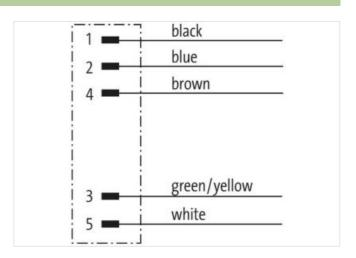
Wires 5x0.75 1m

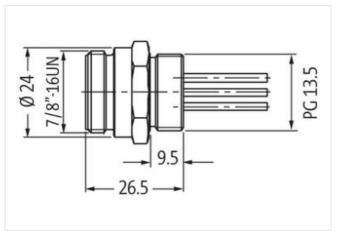
Flange male 7/8" (5-pole) Front mounting with multi-strand wire

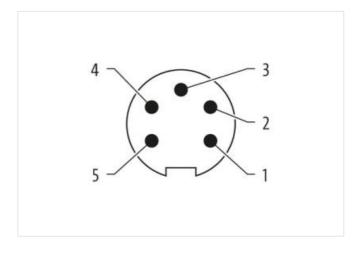
Link to Product

Illustration









Product may differ from Image

Cable length	1 m	
Side 1		
Tightening torque	1,5 Nm	
Family construction form	7/8"	
Thread	7/8"	
Width across flats	SW24	
Commercial data		
ECLASS-6.0	27279218	
ECLASS-6.1	27279220	
ECLASS-7.0	27440103	

The information in this Product-PDF has been compiled with the utmost care. Liability for the correctness completeness and topicality of the information is restricted to gross negligence. Version: 2024-04-30



stay connected	ı
----------------	---

ECLASS-8.0	27440103	
ECLASS-9.0	27440103	
ECLASS-10.1	27440103	
ECLASS-11.1	27440103	
ECLASS-12.0	27440103	
ETIM-5.0	EC001855	
customs tariff number	85444290	
GTIN	4048879364102	
Packaging unit	1	
Electrical data Supply		
Operating voltage AC max.	300 V	
Operating voltage DC max.	300 V	
Current operating per contact max.	6 A	
Device protection Electrical		
Degree of protection (EN IEC 60529)	IP68	
Additional condition protection degree	inserted, screwed	
Material group (IEC 60664-1)	III	
Mechanical data Material data		
Coating housing	nickel plated	
Material housing	Zinc die-casting	
Mechanical data Mounting data		
Mounting method	inserted, screwed, Shaking protection	
Environmental characteristics Climatic		
Operating temperature min.	-25 °C	
Operating temperature max.	85 °C	
Additional condition temperature range	depending on cable quality	
Installation Cable		
Cable identification	978	

wire arrangement	brown, white, blue, black, green-yellow	
wire arrangement Material wire insulation	brown, white, blue, black, green-yellow PVC	
	<u> </u>	
Material wire insulation	PVC	
Material wire insulation Amount wires	PVC 5	
Material wire insulation Amount wires Outer diameter insulation	PVC 5 3,1 mm	
Material wire insulation Amount wires Outer diameter insulation Outer diameter tolerance core insulation	PVC 5 3,1 mm ± 5 %	
Material wire insulation Amount wires Outer diameter insulation Outer diameter tolerance core insulation Conductor crosssection (wire)	PVC 5 3,1 mm ± 5 % 0,75 mm ²	
Material wire insulation Amount wires Outer diameter insulation Outer diameter tolerance core insulation Conductor crosssection (wire) Min. operating temperature (static)	PVC 5 3,1 mm ± 5 % 0,75 mm² -25 °C	
Material wire insulation Amount wires Outer diameter insulation Outer diameter tolerance core insulation Conductor crosssection (wire) Min. operating temperature (static) Max. operating temperature (fixed)	PVC 5 3,1 mm ± 5 % 0,75 mm² -25 °C 85 °C	
Material wire insulation Amount wires Outer diameter insulation Outer diameter tolerance core insulation Conductor crosssection (wire) Min. operating temperature (static) Max. operating temperature (fixed) Operating temperature min. (dynamic) Operating temperature max. (dynamic) Flame resistance	PVC 5 3,1 mm ± 5 % 0,75 mm² -25 °C 85 °C -10 °C	
Material wire insulation Amount wires Outer diameter insulation Outer diameter tolerance core insulation Conductor crosssection (wire) Min. operating temperature (static) Max. operating temperature (fixed) Operating temperature min. (dynamic) Operating temperature max. (dynamic)	PVC 5 3,1 mm ± 5 % 0,75 mm² -25 °C 85 °C -10 °C 50 °C	
Material wire insulation Amount wires Outer diameter insulation Outer diameter tolerance core insulation Conductor crosssection (wire) Min. operating temperature (static) Max. operating temperature (fixed) Operating temperature min. (dynamic) Operating temperature max. (dynamic) Flame resistance chemical resistance Gasoline resistance	PVC 5 3,1 mm ± 5 % 0,75 mm² -25 °C 85 °C -10 °C 50 °C IEC 60332-2-2 UL 1581 § 1090 UL 1581 § 1100 FT2 Good, application-related testing Good, application-related testing	
Material wire insulation Amount wires Outer diameter insulation Outer diameter tolerance core insulation Conductor crosssection (wire) Min. operating temperature (static) Max. operating temperature (fixed) Operating temperature min. (dynamic) Operating temperature max. (dynamic) Flame resistance chemical resistance	PVC 5 3,1 mm ± 5 % 0,75 mm² -25 °C 85 °C -10 °C 50 °C IEC 60332-2-2 UL 1581 § 1090 UL 1581 § 1100 FT2 Good, application-related testing	