

MSUD double valve A-18mm with cable

PUR 4x0.75 bk UL/CSA 7.5m

Form A (18 mm)
24 V AC ±20% / DC ±25%
LED and suppression
Connection cable L = 110 mm
Further cable lengths on request.

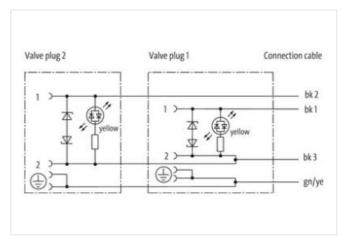
Plastic housings with good resistance against chemicals and oils.

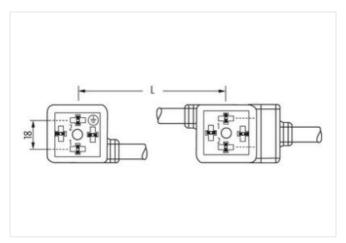
The resistance to aggressive media should be individually tested for your application. Further details on request.

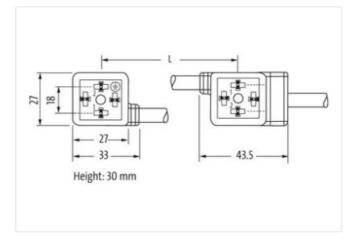
Link to Product

Illustration









Product may differ from Image



Cable length 7,5 m

Side 1

Tightening torque 0,4 Nm

The information in this Product-PDF has been compiled with the utmost care.

Liability for the correctness completeness and topicality of the information is restricted to gross negligence. Version: 2024-05-02



stay connected

Material	Thread	M3
Tightening torque	Material	PBT
Percent	Side 2	
Percent	Tightening torque	0.4 Nm
Motorial PBT		· · · · · · · · · · · · · · · · · · ·
Commercial data CELASS-8.0 27279218 CELASS-8.0 27279218 CELASS-7.0 27279218 CELASS-7.0 27279218 CELASS-7.0 27279218 CELASS-8.0 27279218 CELASS-8.0 27279218 CELASS-9.0 27090312 CELASS-10.1 27090312 CELASS-11.1 27090312 CELASS-11.1 27090312 CELASS-11.1 27090312 CELASS-12.0 27090312 CELASS-10.1 CELASS-12.0 27090312 CELASS-12.0 27090312 CELASS-13.0 CELASS-13.0 CELASS-13.0 CELASS-13.0 CELASS-14.0 CELASS-14.0 CELASS-15.0 CELASS-		
ECLASS-6.0 27278218 ECLASS-7.0 27278218 ECLASS-7.0 27278218 ECLASS-8.0 27278218 ECLASS-9.0 27060312 ECLASS-10.1 27060312 ECLASS-11.1 27060312 ECLASS-12.0 27060312 ETM-5.0 ECO01855 coustoms Latfill rumbor 65444290 GTIN 408879137720 Packaging unit 1 Electrical data Evention of the state of th		
ECLASS-6.1 27279218 ECLASS-7.0 27279218 ECLASS-8.0 27279218 ECLASS-9.0 2769312 ECLASS-1.1 2766312 ECLASS-11.1 2766312 ECLASS-12.0 2766312 ECLASS-17.0 ECOMBES cusions lariff number 85444290 GTIN 4048079137720 Packaging unt 1 Electrical data 1 Electrical data 20 ms Electrical data [Supply 5 Operating voltage AC 24 V Operating voltage AC ms. 28.8 V Operating voltage DC 24 V Operating voltage DC ms. 18 V Operating voltage DC ms. 30 V Cut-off pask voltage ms. 55 V Current operating per contact ms. 4 A Description (EN EC 60529) 1967 Status indication LED yellow Description (EN EC 60529) 1967 Additional superasor Dioé, 2-Diode Meterial group (EC 60524) 1		07070040
ECLASS-70 2279218 ECLASS-8.0 27778218 ECLASS-9.1 27060312 ECLASS-10.1 27060312 ECLASS-12.0 27060312 ETIM-5.0 ECO01895 customs farfin umber 8544290 GTIN 4048879137720 Peckaging unit 1 Electrical data 1 Electrical data 20 ms Electrical data I Supply 20 ms Capacity CX 20 ms Electrical data I Supply 20 ms Operating voltage AC min. 19.2 V Operating voltage AC min. 19.2 V Operating voltage AC max. 28.8 V Operating voltage DC max. 30 V Current operating por contact max. 4 A Current operating por contact max. 12 mA Degressing voltage DC max. 20 villow Degress of protection (EN IEC 6852) 19 F67 Additional condition protection degree 1 maerted, servend Pollution Degree 3 Rated surge voltage 0,8 kV M		
ECLASS-8.0 27279218 ECLASS-9.0 27060312 ECLASS-10.1 27060312 ECLASS-11.1 27060312 ECLASS-12.0 27060312 ETIM-5.0 ECO1855 customs tariff rumber 85444290 GTIN 404887913720 Packaging unit 1 Electrical data Very Company Electrical data [Suppty 20 ms Perating voltage AC 24 V Operating voltage AC min. 19.2 V Operating voltage AC min. 19.2 V Operating voltage AC min. 19.2 V Operating voltage DC min. 18 V Operating voltage DC min. 18 V Operating voltage DC min. 18 V Current operating per contact max. 2 km A Uniform operating per contact max. 1 km A Uniform operating per contact max. 1 km A Uniform operating per contact max. 2 km A Diagnostics 1 km A Status indication LED yellow Device protection [Electrical 1 km A		
ECLASS-9.0 27060312 ECLASS-10.1 27060312 ECLASS-11.1 27060312 ECLASS-12.0 27060312 ETIM-6.0 EC001855 Lustoms tarff number 6844290 GTIN 4048879137720 Packaging unit 1 Electrical data Supply Electrical data Supply V Operating voltage AC mon. 19.2 V Operating voltage AC min. 19.2 V Operating voltage AC min. 19.2 V Operating voltage AC min. 19.2 V Operating voltage DC max. 28.8 V Operating voltage DC min. 18 V Operating voltage DC max. 30 V Cut-off peak voltage max. 55 V Cut-off peak voltage max. 4 A Cut-off peak voltage max. 12 mA Diegnostics Vellow Degree of protection Electrical Degree of protection Electrical Vellow Degree of protection Electrical Vellow Degree of protection Electrical Vellow		
ECLASS-10.1 27060312 ECLASS-12.0 27060312 ETIMS-0 EC001855 usustoms tariff number 8544280 GTIN 4048879137720 Packaging unft 1 Electrical data Electrical data Capacity CX 20 ms Electrical data Supply Perating voltage AC Operating voltage AC mix. 28.8 V Operating voltage AC mix. 28.8 V Operating voltage AC max. 28.8 V Operating voltage DC mix. 30 V Operating voltage DC mix. 30 V Cut off peak voltage max. 55 V Current operating per constact max. 4 A Degree of protection [Electrical Pullou Degree of protection [Electrical Pullou		
ECLASS-11.1 27060312 ECLASS-12.0 27060312 ETIM-5.0 ECOINES customs tariff number 85444290 GTIM 4048879137720 Packaging unit 1 Electrical data Capacity CX 20 ms Electrical data Supply Operating voltage AC 24 V Operating voltage AC min. 19.2 V Operating voltage AC min. 19.2 V Operating voltage DC max. 28.8 V Operating voltage DC min. 18 V Operating voltage DC min. 18 V Current operating per contact max. 4 A Current operating per contact max. 4 A Current operating per contact max. 4 A Degree of protection [ENIEC 60529] P67 Additional contiling protection degree 3 Rated surge voltage 0.8 kV Material group (IEC 6064-1) 1 Additional suppressor Diode, X-Diode Mechanical data Material data Calcoring motion		
ECLASS-12.0 27060312 ETIM-5.0 EC007855 customs tariff number 8544290 GTIN 4048879137720 Packaging unit 1 Electrical data ************************************		
ETIM-5.0 EC0010855 customs tariff number 85444290 GTIN 404879137720 Packaging unil 1 Electrical data Verifical Supply Capacity CX 20 ns Electrical data [Supply Verifical provides AC Operating voltage AC 24 V Operating voltage AC min. 19.2 V Operating voltage AC min. 18 V Operating voltage DC min. 12 mA Current operating per contact max. 4 A Current consumption max. 12 mA Diagnostics Status indication LED yellow Degree of protection [Electrical Degree of protection [Electrical 18 P67 Additional condition protection degree 18 P67 Additional condition protection degree 18 P67 Additional suppressor Diode, Z-Diode Mechanical data Ma		
customs tariff number 85444290 GTIN 4048879137720 Packaging unit 1 Electrical data		
GTIN 4048879137720 Packaging unit 1 Electrical data Capacity CX 20 ms Electrical data Supply Uperating voltage AC 24 V Operating voltage AC min. 19.2 V Operating voltage DC 24 V Operating voltage DC min. 18 V Operating voltage DC min. 18 V Operating voltage DC max. 30 V Cut-off peak voltage max. 55 V Current operating per contact max. 4 A Current operating per contact max. 4 A Use by Expendition (ED LEC 66529) PER Additional condition protection (EIC 66529) IPER Additional condition protection degree inserted, screwed Pollution Degree 3 Rated surge voltage 0.8 kV Material group (IEC 60664-1) 1 Additional suppressor Diode, Z-Diode Mechanical data Material data PUR Cooking material Black Material gasket PUR Locking material Steel Environmental ch		
Packaging unit 1		
Electrical data 20 ms Electrical data Supply 24 V Operating voltage AC 24 V Operating voltage AC max. 28.8 V Operating voltage DC max. 28.8 V Operating voltage DC min. 18 V Operating voltage DC min. 18 V Operating portage DC max. 30 V Cut-off peak voltage max. 55 V Current operating per contact max. 4 A Current operating per contact max. 4 A Current operating per contact max. 4 A Diagnostics Valor Status indication LED yellow Device protection [Electrical Politorian Degree of protection (EN IEC 6052) Additional control of perce of protection degree inserted, screwed 3 Pollution Degree augure (IEC 60664-1) 1 Additional suppressor biology protection (EN IEC 60664-1) 1 Additional suppressor biology per sor biology augure (IEC 60664-1) 1 Additional suppressor biology augure (IEC 60664-1) 1 Additional suppressor biology augure (IEC 60664-1) 1 Color housing biology augure (IEC 60664-1) <t< td=""><td></td><td></td></t<>		
Capacity CX 20 ms Electrical data Supply Operating voltage AC 24 V Operating voltage AC min. 19.2 V Operating voltage DC max. 28.8 V Operating voltage DC min. 18 V Operating voltage DC max. 30 V Cut-off peak voltage max. 55 V Current operating per contact max. 4 A Current consumption max. 12 mA Diagnostics Vellow Status indication LED yellow Device protection Electrical Verzing temperature max. Additional condition protection degree inserted, screwed Politution Degree 3 Rated surge voltage 0,8 kV Material group (IEC 606641) 1 Additional suppressor Diode, Z-Diode Mechanical data Material data Verzinkt Cooling locking verzinkt Color housing black Material gasket PUR Locking material Steel Mechanical data Mounting data Mechanical deta represature min. 2		1
Electrical data Supply Operating voltage AC 24 V Operating voltage AC min. 19,2 V Operating voltage AC max. 28,8 V Operating voltage DC 24 V Operating voltage DC min. 18 V Operating voltage DC max. 30 V Cut-off peak voltage max. 55 V Current operating per contact max. 4 A Current consumption max. 12 mA Diagnostics Status indication LED yellow Device protection Electrical Degree of protection (EN IEC 60529) IP67 Additional condition protection degree inserted, screwed Pollution Degree 3 Rated surge voltage 0,8 kV Material good (IEC 60664-1) 1 Additional suppressor Diode, Z-Diode Mechanical data Material data Verzinkt Coolor housing black Material gasket PUR Locking material Steel Mechanical data Mounting data Mounting method inserted, screwed		
Operating voltage AC 24 V Operating voltage AC min. 19,2 V Operating voltage AC max. 28,8 V Operating voltage DC 24 V Operating voltage DC min. 18 V Operating voltage DC max. 30 V Cut-off peak voltage max. 55 V Current operating per contact max. 4 A Current operating per contact max. 12 mA Diagnostics Status indication LED yellow Degree of protection Electrical Degree of protection (EN IEC 60529) PGR Additional condition protection degree Pollution Degree 3 Rated surge voltage 0,8 kV Material group (IEC 60664-1) I Additional suppressor Diode, Z-Diode Mechanical data Material data Colori housing black Material gasket P UR Locking material Steel Mechanical data Mounting data Mounting method inserted, screwed Environment	Capacity CX	20 ms
Operating voltage AC min. 19,2 V Operating voltage AC max. 28,8 V Operating voltage DC 24 V Operating voltage DC min. 18 V Operating voltage DC max. 30 V Cut-off peak voltage max. 55 V Current operating per contact max. 4 A Current consumption max. 12 mA Diagnostics Status indication LED yellow Device protection Electrical Degree of protection Electrical Degree of protection protection degree inserted, screwed Pollution Degree 3 Rated surge voltage 0,8 kV Method of the protection of the pro	Electrical data Supply	
Operating voltage AC max. 28.8 V Operating voltage DC min. 24 V Operating voltage DC min. 18 V Operating voltage DC max. 30 V Cut-off peak voltage max. 55 V Current operating per contact max. 4 A Current consumption max. 12 mA Diagnostics Status indication LED yellow Device protection Electrical Degree of protection (EN IEC 60529) IP67 Additional condition protection degree inserted, screwed Pollution Degree 3 Rated surge voltage 0,8 kV Material group (IEC 60664-1) I Additional suppressor Diode, Z-Diode Mechanical data Material data Coating locking verzinkt Color housing black Material gasket PUR Locking material steel Mechanical data Mounting data Mounting method inserted, screwed Environmental characteristics Climatic Operating temperature min. -25 °C </td <td>Operating voltage AC</td> <td>24 V</td>	Operating voltage AC	24 V
Operating voltage DC 24 V Operating voltage DC min. 18 V Operating voltage DC max. 30 V Cut-off peak voltage max. 55 V Current operating per contact max. 4 A Current consumption max. 12 mA Diagnostics Status indication LED yellow Device protection Electrical Degree of protection (EN IEC 60529) IP67 Additional condition protection degree inserted, screwed Pollution Degree 3 Rated surge voltage 0,8 kV Material group (IEC 60664-1) I Additional suppressor Diode, Z-Diode Mechanical data Material data Coating locking verzinkt Color housing black Material gasket PUR Locking material Steel Mechanical data Mounting data Mounting method inserted, screwed Environmental characteristics Climatic Operating temperature min. -25 °C Operating temperature max. 85 °C		19,2 V
Operating voltage DC min. 18 V Operating voltage DC max. 30 V Cut-off peak voltage max. 55 V Current consumption max. 12 mA Diagnostics Status indication LED yellow Device protection Electrical Degree of protection (EN IEC 60529) IP67 Additional condition protection degree inserted, screwed Pollution Degree 3 Rated surge voltage 0,8 kV Material group (IEC 60684-1) 1 Additional suppressor Diode, Z-Diode Mechanical data Material data Verzinkt Colating locking verzinkt Color housing black Material gasket PUR Locking material Sleel Mechanical data Mounting data Mechanical data Mounting data Mounting method inserted, screwed Environmental characteristics Climatic Operating temperature min. -25 °C Operating temperature max. 85 °C		28,8 V
Operating voltage DC max. 55 V Current operating per contact max. 4 A Current consumption max. 12 mA Diagnostics Status indication LED yellow Device protection Electrical Degree of protection (EN IEC 60529) IP67 Additional condition protection degree inserted, screwed Pollution Degree 3 Rated surge voltage 0,8 kV Material group (IEC 60664-1) I Additional suppressor Diode, Z-Diode Mechanical data Material data Coating locking verzinkt Color housing black Material gasket PUR Locking material Steel Mechanical data Mounting data Mounting method inserted, screwed Environmental characteristics Climatic Coperating temperature min25 °C Operating temperature max. 85 °C		
Cut-off peak voltage max. 55 V Current operating per contact max. 4 A Current consumption max. 12 mA Diagnostics Status indication LED yellow Device protection Electrical Degree of protection (EN IEC 60529) IP67 Additional condition protection degree inserted, screwed Pollution Degree 3 Rated surge voltage 0,8 kV Material group (IEC 60664-1) I Additional suppressor Diode, Z-Diode Mechanical data Material data Coating locking verzinkt Color housing black Material gasket PUR Locking material Steel Mechanical data Mounting data Mounting method inserted, screwed Environmental characteristics Climatic Operating temperature min. -25 °C Operating temperature max. 85 °C		18 V
Current operating per contact max. 12 mA Diagnostics Status indication LED yellow Device protection Electrical Degree of protection (EN IEC 60529) IP67 Additional condition protection degree inserted, screwed Pollution Degree 3 Rated surge voltage 0,8 kV Material group (IEC 6064-1) I Additional spressor Diode, Z-Diode Mechanical data Material data Coating locking verzinkt Color housing black Material gasket PUR Locking material Steel Mechanical data Mounting data Mounting method inserted, screwed Environmental characteristics Climatic Operating temperature min25 °C Operating temperature max. 85 °C		30 V
Current consumption max. 12 mA Diagnostics Status indication LED yellow Device protection Electrical Degree of protection (EN IEC 60529) IP67 Additional condition protection degree inserted, screwed Pollution Degree 3 Rated surge voltage 0,8 kV Material group (IEC 60664-1) I Additional suppressor Diode, Z-Diode Mechanical data Material data Coating locking verzinkt Color housing black Material gasket PUR Locking material Steel Mechanical data Mounting data Mounting method inserted, screwed Environmental characteristics Climatic Operating temperature min25 °C Operating temperature max. 85 °C		
Diagnostics Status indication LED yellow Device protection Electrical Degree of protection (EN IEC 60529) IP67 Additional condition protection degree inserted, screwed Pollution Degree 3 Rated surge voltage 0,8 kV Material group (IEC 60664-1) I Additional suppressor Diode, Z-Diode Mechanical data Material data Coating locking verzinkt Color housing black Material gasket PUR Locking material Steel Mechanical data Mounting data Mounting method inserted, screwed Environmental characteristics Climatic Operating temperature min. -25 °C Operating temperature max. 85 °C		
Status indication LED yellow Device protection Electrical Degree of protection (EN IEC 60529) IP67 Additional condition protection degree inserted, screwed Pollution Degree 3 Rated surge voltage 0,8 kV Material group (IEC 60664-1) I Additional suppressor Diode, Z-Diode Mechanical data Material data Coating locking verzinkt Color housing black Material gasket PUR Locking material Steel Mechanical data Mounting data Mounting method inserted, screwed Environmental characteristics Climatic Operating temperature min. -25 °C Operating temperature max. 85 °C	Current consumption max.	12 mA
Device protection Electrical Degree of protection (EN IEC 60529) IP67 Additional condition protection degree inserted, screwed Pollution Degree 3 Rated surge voltage 0,8 kV Material group (IEC 60664-1) I Additional suppressor Diode, Z-Diode Mechanical data Material data Coating locking verzinkt Color housing black Material gasket PUR Locking material Steel Mechanical data Mounting data Mounting method inserted, screwed Environmental characteristics Climatic Operating temperature min25 °C Operating temperature max. 85 °C	Diagnostics	
Degree of protection (EN IEC 60529) IP67 Additional condition protection degree inserted, screwed Pollution Degree 3 Rated surge voltage 0,8 kV Material group (IEC 60664-1) I Additional suppressor Diode, Z-Diode Mechanical data Material data Coating locking verzinkt Color housing black Material gasket PUR Locking material steel Mechanical data Mounting data Mounting method inserted, screwed Environmental characteristics Climatic Operating temperature min25 °C Operating temperature max. 85 °C	Status indication LED	yellow
Additional condition protection degree inserted, screwed Pollution Degree 3 Rated surge voltage 0,8 kV Material group (IEC 60664-1) I Additional suppressor Diode, Z-Diode Mechanical data Material data Coating locking verzinkt Color housing black Material gasket PUR Locking material Steel Mechanical data Mounting data Mounting method inserted, screwed Environmental characteristics Climatic Operating temperature min25 °C Operating temperature max. 85 °C	Device protection Electrical	
Pollution Degree 3 Rated surge voltage 0,8 kV Material group (IEC 60664-1) I Additional suppressor Diode, Z-Diode Mechanical data Material data Coating locking verzinkt Color housing black Material gasket PUR Locking material Steel Mechanical data Mounting data Mounting method inserted, screwed Environmental characteristics Climatic Operating temperature min25 °C Operating temperature max. 85 °C	Degree of protection (EN IEC 60529)	IP67
Rated surge voltage 0,8 kV Material group (IEC 60664-1) 1 Additional suppressor Diode, Z-Diode Mechanical data Material data Coating locking verzinkt Color housing black Material gasket PUR Locking material Steel Mechanical data Mounting data Mounting method inserted, screwed Environmental characteristics Climatic Operating temperature min25 °C Operating temperature max. 85 °C	Additional condition protection degree	inserted, screwed
Material group (IEC 60664-1) Additional suppressor Diode, Z-Diode Mechanical data Material data Coating locking verzinkt Color housing black Material gasket PUR Locking material Steel Mechanical data Mounting data Mounting method inserted, screwed Environmental characteristics Climatic Operating temperature min. -25 °C Operating temperature max. 85 °C	Pollution Degree	3
Additional suppressor Mechanical data Material data Coating locking verzinkt Color housing black Material gasket PUR Locking material Steel Mechanical data Mounting data Mounting method inserted, screwed Environmental characteristics Climatic Operating temperature min. -25 °C Operating temperature max. 85 °C	Rated surge voltage	0,8 kV
Mechanical data Material data Coating locking verzinkt Color housing black Material gasket PUR Locking material Steel Mechanical data Mounting data Mounting method inserted, screwed Environmental characteristics Climatic Operating temperature min25 °C Operating temperature max. 85 °C	Material group (IEC 60664-1)	I
Coating locking verzinkt Color housing black Material gasket PUR Locking material Steel Mechanical data Mounting data Mounting method inserted, screwed Environmental characteristics Climatic Operating temperature min25 °C Operating temperature max. 85 °C	Additional suppressor	Diode, Z-Diode
Color housing black Material gasket PUR Locking material Steel Mechanical data Mounting data Mounting method inserted, screwed Environmental characteristics Climatic Operating temperature min25 °C Operating temperature max. 85 °C	Mechanical data Material data	
Material gasket PUR Locking material Steel Mechanical data Mounting data Mounting method inserted, screwed Environmental characteristics Climatic Operating temperature min25 °C Operating temperature max. 85 °C	Coating locking	verzinkt
Locking material Mechanical data Mounting data Mounting method inserted, screwed Environmental characteristics Climatic Operating temperature min25 °C Operating temperature max. 85 °C	Color housing	black
Mechanical data Mounting data Mounting method inserted, screwed Environmental characteristics Climatic Operating temperature min25 °C Operating temperature max. 85 °C	Material gasket	PUR
Mounting method inserted, screwed Environmental characteristics Climatic Operating temperature min25 °C Operating temperature max. 85 °C	Locking material	Steel
Environmental characteristics Climatic Operating temperature min25 °C Operating temperature max. 85 °C	Mechanical data Mounting data	
Operating temperature min25 °C Operating temperature max. 85 °C	Mounting method	inserted, screwed
Operating temperature max. 85 °C	Environmental characteristics Climatic	
	Operating temperature min.	-25 °C
Additional condition temperature range depending on cable quality	Operating temperature max.	85 °C
	Additional condition temperature range	depending on cable quality

The information in this Product-PDF has been compiled with the utmost care. Liability for the correctness completeness and topicality of the information is restricted to gross negligence. Version: 2024-05-02



stay connected

Note on strain relief	Protect the connectors by suitable measures from mechanical loads, e.g. by the usage of cable ties.
Note on bending radius	Attention: Observe the permissible bending radii when laying cables, as the IP protection class can be endangered by excessive bending forces.
Installation Cable	
Cable identification	627
Cable Type	2
Printing color of wire insulation	white (isolation black)
Jacket Color	black
Type of Certificate	cURus
Amount stranding	1
Stranding	4 wires twisted
	black 1, black 2, black 3, green-yellow
vire arrangement Fraversing distance (C-track)	5 m @ 25 °C horizontal
Cable weigth	
	74,8 g/m PUR
Material jacket Shore hardness jacket	
,	85 ± 5 Shore A
Freedom from ingredients (jacket)	lead-free, cadmium-free, CFC-free, silicone-free
Outer-diameter (jacket)	6,5 mm
Folerance outer diameter (sheath)	±5%
Material inner jacket	PVC
Color (inner jacket)	black
Material wire insulation	PVC
Amount wires	4
Outer diameter insulation	1,8 mm
Outer diameter tolerance core insulation	±5%
Shore hardness wire insulation	43 ± 5 Shore D
ngredient freeness wire insulation	lead-free, cadmium-free, CFC-free, silicone-free
Printing color of wire insulation	white (isolation black)
Amount strands (wire)	42
Diameter of single wires	0,15 mm
Conductor crosssection (wire)	0,75 mm ²
Material conductor wire	Stranded copper wire, bare
Conductor type (wire)	strand class 6
Nominal voltage AC max.	300 V
Current load capacity (standard)	to DIN VDE 0298-4
Current load capacity min. wire	12 A
Electrical resistance line constant wire	26 Ω/km @ 20 °C
AC withstand voltage (wire - wire)	2 kV @ 60 s
Power frequency withstand voltage (wire - acket)	2 kV @ 60 s
Min. operating temperature (static)	-30 °C
Max. operating temperature (fixed)	80 °C
Operating temperature min. (dynamic)	-5 °C
Operating temperature max. (dynamic)	80 °C
JV resistance	DIN EN ISO 4892-2 A
Flame resistance	UL 1581 § 1100 FT2 IEC 60332-2-2 UL 1581 § 1090
chemical resistance	Good, application-related testing
Gasoline resistance	Good, application-related testing
Dil resistance	Good, application-related testing DIN EN 60811-404
Bending radius (fixed)	10 x Outer diameter