

MSUD double valve A-18mm with cable

PVC 4x0.75 bk 3m

Form A (18 mm) 24 V AC ±20% / DC ±25% LED and suppression Connection cable L = 110 mm Further cable lengths on request.

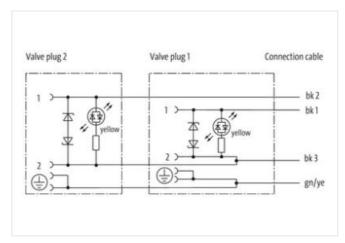
Plastic housings with good resistance against chemicals and oils.

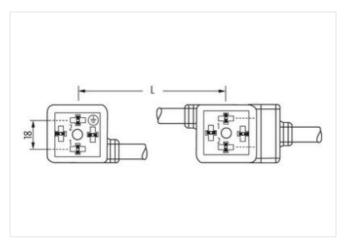
The resistance to aggressive media should be individually tested for your application. Further details on request.

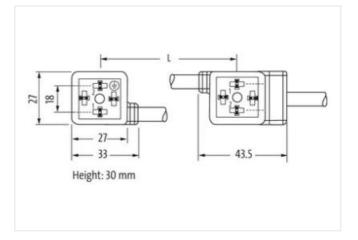
Link to Product

Illustration









Product may differ from Image



Cable length 3 m

Side 1

0,4 Nm Tightening torque



stay connected

Material PST Side 2 PST Si	Thread	M3
Tightening torque 0.4 Nm Thread M3 Masterial PBT Commercial data ECLASS 6.0 22729218 ECLASS 7.0 22729218 ECLASS 7.0 22729218 ECLASS 9.0 27090312 ECLASS 9.0 27090312 ECLASS 11.1 27080312 ECLASS 12.0 27080312 ECLASS 17.0 E0001855 Customs suff number 85444290 GTIM 4048879137805 Packaging unit I Electrical data Supplemental of the supplemental of th	Material	PBT
Trivial MS MS MS MS MS MS MS M	Side 2	
Trivial MS MS MS MS MS MS MS M	Tightening torque	0.4 Nm
Material PBT		· · · · · · · · · · · · · · · · · · ·
Commercial data ECLASS-6.0 27279218 ECLASS-7.0 27279218 ECLASS-7.0 27279218 ECLASS-8.0 27279218 ECLASS-9.0 27069312 ECLASS-10.1 27069312 ECLASS-11.1 27069312 ECLASS-12.0 27069312 ECLASS-13.0 ECO1855 GIN 4048879137805 PEACAGING unit 1 Electrical data 20 Capacity CX 20 ms Electrical data [Supply 20 ms Operating voltage AC 24 V Operating voltage AC min. 19.2 V Operating voltage AC min. 19.2 V Operating voltage AC min. 28.8 V Operating voltage DC min. 18 V Operating voltage D		
ECLASS-6.0 27279218 ECLASS-7.0 27279218 ECLASS-8.0 27279218 ECLASS-9.0 27279218 ECLASS-9.0 27060312 ECLASS-9.1 27060312 ECLASS-9.1.1 27060312 ECLASS-11.1 27060312 ETM-5.0 26001855 coutons staff number 35144290 GTN 408879137805 Packaging unit 1 Electrical data 1 Electrical data Supply 20 ms Electrical data I Supply 20 ms Operating voltage AC 24 V Operating voltage AC ms. 28,8 V Operating voltage AC ms. 28,8 V Operating voltage DC min. 18 V Operating voltage DC min. 18 V Operating voltage DC min. 20 V Operating voltage DC min. 30 V Current consumption max. 25 V Outront consumption max. 25 V Designed of protection (EN IEC 6050) 1967 Additional condition protection degree inse		· - ·
ECLASS-6.1 27279218 ECLASS-7.0 27279218 ECLASS-8.0 27279218 ECLASS-9.0 27060312 ECLASS-1.1 27060312 ECLASS-11.1 27060312 ECLASS-12.0 27060312 ECLASS-17.0 E0001805 customs tartiff number 85444290 GTN 4048079137905 Pockaging unit 1 Electrical data 2 Capacity CX 20 ms Electrical data [Suppty 20 ms Operating voltage AC 24 V Operating voltage AC ms. 19.2 V Operating voltage AC ms. 28.8 V Operating voltage DC ms. 18 V Operating voltage DC ms. 18 V Operating voltage DC ms. 30 V Cut-off pask voltage ms. 12 mA Diagnostics 12 mA Diagnostics 12 mA Diagnostics 12 mA Degree of protection (Electrical general ms. 12 mA Degree of protection (Electrical general ms. 12 mA		07070040
ECLASS-7.0 2279218 ECLASS-8.0 27778218 ECLASS-9.0 27060312 ECLASS-10.1 27060312 ECLASS-12.0 27060312 ETIMS-5.0 ECO01895 Louisons farfi number 8544290 GTIN 4048879137805 Packaging unt 1 Electrical data 1 Electrical data I Supply 20 ms Gepachy CX 20 ms Electrical data I Supply 20 ms Operating voltage AC min. 19.2 V Operating voltage AC min. 19.2 V Operating voltage AC min. 19.2 V Operating voltage DC min. 18 V Operating voltage DC min. 18 V Operating voltage DC min. 18 V Operating voltage DC max. 30 V Culred operating per contact max. 4 A Culred operating per contact max. 12 mA Diagnostics Status inclusion LEO Status inclusion LEO yellow Device protection [Electrical services of protection [Electrical services of protection [Electrical service		
ECLASS-8.0 27279218 ECLASS-9.0 27060312 ECLASS-10.1 27060312 ECLASS-11.1 27060312 ECLASS-12.0 27060312 ETIM-5.0 ECO1855 customs tariff number 85444290 GTIN 4048879137005 Packaging unit 1 20 ms 20 ms 20 ms 20 ms 20 ms 24 V 24 V Operating voltage AC mix. 28.8 V Operating voltage AC mix. 28.8 V Operating voltage DC mix. 18 V Operating voltage DC mix. 30 V Cut-off peak voltage max. 55 V Cut-off peak voltage max. 55 V Cut-off peak voltage max. 12 mA Diagnostics 12 mA Status indication LED yellow Degree of protection (Electrical 1		
ECLASS-9.0 27060312 ECLASS-10.1 27060312 ECLASS-11.1 27060312 ECLASS-12.0 27090312 ETIM-5.0 EC001855 Loustons tarfif member 8544290 GTIN 4048879137805 Packaging unit 1 Electrical data Veranting voltage AC Sparaity CX 20 ms Electrical data Supply Veranting voltage AC min. Operating voltage AC min. 19.2 V Operating voltage AC min. 19.2 V Operating voltage DG min. 19.2 V Operating voltage DG min. 19.4 V Operating voltage DG min. 19.4 V Operating voltage DG min. 19.4 V Operating voltage DG min. 18 V Operating voltage DG min. 18 V Operating per contact max. 4 A Cut-off peak voltage max. 55 V Cut-off peak voltage max. 12 mA Daignostics States indicaton LED States indicaton LED yellow Degree of protection [Electrical 18		
ECLASS-10.1 27060312 ECLASS-11.0 27060312 ECLASS-12.0 27060312 ETIMS-5.0 EC001885 usulsioms tariff number 85444290 GTIN 4048879137805 Packaging unft 1 Electrical data Electrical data Capacity CX 20 ms Electrical data Supply Poperating voltage AC Operating voltage AC min. 19.2 V Operating voltage AC min. 19.2 V Operating voltage AC max. 28.8 V Operating voltage AC max. 28.8 V Operating voltage DC max. 30 V Cul-of peak voltage max. 55 V Cul-of peak voltage max. 55 V Current operating per contact max. 4 A Degree of protection [Electrical Pollude per certain (Electrical) Degree of protection (Electrical) In Additional condition protection degree 3 Ruetage voltage.		
ECLASS-1.1 27060312 ECLASS-12.0 27060312 ETIMI-5.0 ECOMISS customs tariff number 85444290 GTIN 4048979137805 Packaging unit 1 Electrical data Capacity CX Electrical data I Supply Operating voltage AC min. Operating voltage AC min. 19.2 V Operating voltage AC min. 19.2 V Operating voltage DC min. 18 V Operating voltage DC min. 18 V Operating voltage DC min. 18 V Operating voltage max. 55 V Current operating per contact max. 4 A Current operating per contact max. 4 A Undertil peak voltage max. 55 V Status indication LED yellow Device of protection (EN IEC 60529) IP67 Additional condition protection degree inserted, screwed Pollution Degree 3 Rated singe voltage 0,8 kV Mechanical data [Material data Material group (IEC 6064-1) 1		
ECLASS-12.0 27060312 ETIM-5.0 EC001855 customs taiff number 8544290 GTIN 4048879137805 Packaging unit 1 Electrical data **** Electrical data Supply 20 ms Operating voltage AC 24 V Operating voltage AC min. 19.2 V Operating voltage AC min. 18 V Operating voltage DC min. 18 V Operating voltage DC min. 18 V Operating toward part contact max. 4 A Current consumption max. 12 mA Diagnostics Status indication LED yellow Device protection [Ech Ech Ech Ech Ech Ech Ech Ech Ech Ech		
ETIM 5.0 EC001 855 customs tariff number 85444290 GTIN 404879 137805 Packaging unit 1 Electrical data Verification Epacity CX 20 ms Electrical data [Supply Verification [Supply or Properties of Properties		
customs tariff number 85444290 GTIN 4048879137805 Packaging unit 1 Electrical data		
GTIN 4048879137805 Packaging unit 1 Electrical data Capacity CX 20 ms Electrical data Supply V Operating voltage AC min. 19,2 V Operating voltage AC min. 19,2 V Operating voltage DC min. 18 V Operating voltage DC min. 18 V Operating voltage DC min. 18 V Operating voltage pc max. 55 V Current operating per contact max. 4 A Current operating per contact max. 4 A Current operating per contact max. 4 Per Manual Ma		
Packaging unit 1 Electrical data Capacity CX 20 ms Electrical data Supply Operating voltage AC 24 V Operating voltage AC max. 28.8 V Operating voltage DC max. 28.8 V Operating voltage DC max. 30 V Cut-off peak voltage max. 55 V Current operating per contact max. 4 A Current operating per contact max. 12 mA Diagnostics Velow Status indication LED yellow Device protection Electrical Verrent operating per contact max. Degree of protection Electrical Verrent operating per contact max. Begree of protection Electrical Verrent operation Electrical Degree of protection Electrical Verrent ope		
Electrical data 20 ms Electrical data Supply 24 V Operating voltage AC 24 V Operating voltage AC max. 28.8 V Operating voltage DC min. 19.2 V Operating voltage DC min. 18 V Operating voltage DC min. 18 V Operating postage DC max. 30 V Cut-off peak voltage max. 55 V Current operating per contact max. 4 A Current operating per contact max. 4 A Current consumption max. 12 mA Diagnostics Valor Status indication LED yellow Device protection [Electrical Yellow Degree of protection [EN IEC 6052) IP67 Additional condition protection degree inserted, screwed Pollution Degree 3 Rater surge voltage 0,8 kV Material group (IEC 60664-1) 1 Additional suppressor Diode, Z-Diode Mechanical data Material data Verzinkt Color housing black Material gasket PUR <t< td=""><td></td><td></td></t<>		
Capacity CX 20 ms Electrical data Supply Operating voltage AC 24 V Operating voltage AC min. 19.2 V Operating voltage BC max. 28.8 V Operating voltage DC min. 18 V Operating voltage DC max. 30 V Cut-off peak voltage max. 55 V Current operating per contact max. 4 A Current consumption max. 12 mA Diagnostics Vellow Device protection Electrical Vellow Device protection (EN IEC 60529) IP67 Additional condition protection degree inserted, screwed Politution Degree 3 Rated surge voltage 0.8 kV Material group (IEC 606641) 1 Additional suppressor Diode, Z-Diode Mechanical data Material data Verzinkt Cooking locking verzinkt Color housing black Material gasket PUR Locking material Seel Mechanical data Mounting data Mechanical data mounting deta		1
Electrical data Supply Operating voltage AC 24 V Operating voltage AC min. 19,2 V Operating voltage AC max. 28,8 V Operating voltage DC 24 V Operating voltage DC min. 18 V Operating voltage DC max. 30 V Cut-off peak voltage max. 55 V Current operating per contact max. 4 A Current consumption max. 12 mA Diagnostics Status indication LED yellow Device protection Electrical Device protection Electrical Degree of protection very protection		
Operating voltage AC 24 V Operating voltage AC min. 19,2 V Operating voltage AC max. 28,8 V Operating voltage DC 24 V Operating voltage DC min. 18 V Operating voltage DC max. 30 V Cut-off peak voltage max. 55 V Current operating per contact max. 4 A Current consumption max. 12 mA Diagnostics Status indication LED yellow Degree of protection Electrical Degree of protection (EN IEC 60529) IP67 Additional condition protection degree inserted, screwed Pollution Degree 3 Rated surge voltage 0,8 kV Material group (IEC 60664-1) 1 Additional suppressor Diode, Z-Diode Mechanical data Material data Verzinkt Color housing black Material gasket PUR Locking material Steel Mechanical data Mounting data Mounting method inserted, screwed Environmental characteristics Climatic	Capacity CX	20 ms
Operating voltage AC min. 19,2 V Operating voltage AC max. 28,8 V Operating voltage DC 24 V Operating voltage DC min. 18 V Operating voltage DC max. 30 V Cut-off peak voltage max. 55 V Current operating per contact max. 4 A Current consumption max. 12 mA Diagnostics Status indication LED yellow Device protection Electrical Degree of protection (EN IEC 60529) IP67 Additional condition protection degree inserted, screwed Pollution Degree 3 Rated surge voltage 0,8 kV Mechanical data Material data Coating locking verzinkt Coating locking verzinkt Coating locking verzinkt Color housing black Mechanical data Mounting data Mounting method inserted, screwed Mounting method inserted, screwed Envir	Electrical data Supply	
Operating voltage AC max. 28.8 V Operating voltage DC 24 V Operating voltage DC min. 18 V Operating voltage DC max. 30 V Cut-off peak voltage max. 55 V Current operating per contact max. 4 A Current consumption max. 12 mA Diagnostics Status indication LED yellow Device protection EElectrical Degree of protection EN IEC 60529) IP67 Additional condition protection degree inserted, screwed Pollution Degree 3 Rated surge voltage 0,8 kV Material group (IEC 60664-1) 1 Additional suppressor Diode, 2-Diode Mechanical data Material data Verzinkt Color housing black Material gasket PUR Locking material see Mechanical data Mounting data wounting method Mechanical data Mounting data inserted, screwed Environmental characteristics Climatics Coperating temperature min. -25 °C Operating t		24 V
Operating voltage DC 24 V Operating voltage DC min. 18 V Operating voltage DC max. 30 V Cut-off peak voltage max. 55 V Current consumption max. 4 A Current consumption max. 12 mA Diagnostics Status indication LED yellow Device protection Electrical Degree of protection (EN IEC 60529) IP67 Additional condition protection degree inserted, screwed Pollution Degree 3 Rated surge voltage 0,8 kV Material group (IEC 60664-1) I Additional suppressor Diode, Z-Diode Mechanical data Material data Coating locking verzinkt Color housing black Material gasket PUR Locking material Steel Mechanical data Mounting data Mounting method inserted, screwed Environmental characteristics Climatic Operating temperature min. -25 °C Operating temperature max. 24 V		19,2 V
Operating voltage DC min. 18 V Operating voltage DC max. 30 V Cut-off peak voltage max. 55 V Current operating per contact max. 4 A Current consumption max. 12 mA Diagnostics Status indication LED yellow Device protection Electrical Degree of protection (EN IEC 60529) IP67 Additional condition protection degree inserted, screwed Pollution Degree 3 Rated surge voltage 0,8 kV Material group (IEC 60684-1) I Additional suppressor Diode, Z-Diode Mechanical data Material data Coating locking verzinkt Color housing black Material gasket PUR Locking material Steel Mechanical data Mounting data Mounting method inserted, screwed Environmental characteristics Climatic Operating temperature min. -25 °C Operating temperature max. 85 °C		28,8 V
Operating voltage DC max. 55 V Current operating per contact max. 4 A Current consumption max. 12 mA Diagnostics Status indication LED yellow Device protection Electrical Degree of protection (EN IEC 60529) IP67 Additional condition protection degree inserted, screwed Pollution Degree 3 Rated surge voltage 0,8 kV Material group (IEC 60664-1) I Additional suppressor Diode, Z-Diode Mechanical data Material data Coating locking verzinkt Color housing black Material gasket PUR Locking material Steel Mechanical data Mounting data Mounting method inserted, screwed Environmental characteristics Climatic Coperating temperature min25 °C Operating temperature max. 85 °C		
Cut-off peak voltage max. 55 V Current operating per contact max. 4 A Current consumption max. 12 mA Diagnostics Status indication LED yellow Device protection [Electrical Degree of protection (EN IEC 60529) IP67 Additional condition protection degree inserted, screwed Pollution Degree 3 Rated surge voltage 0,8 kV Material group (IEC 60664-1) I Additional suppressor Diode, Z-Diode Mechanical data Material data Coating locking verzinkt Color housing black Material gasket PUR Locking material Steel Mechanical data Mounting data Mounting method inserted, screwed Environmental characteristics Climatic Operating temperature min. -25 °C Operating temperature max. 85 °C		18 V
Current operating per contact max. 12 mA Diagnostics Status indication LED yellow Device protection Electrical Degree of protection (EN IEC 60529) IP67 Additional condition protection degree inserted, screwed Pollution Degree 3 Rated surge voltage 0,8 kV Material group (IEC 6064-1) I Mechanical data Material data Coating locking verzinkt Color housing black Material gasket PUR Locking material Steel Mechanical data Mounting data Mounting method inserted, screwed Environmental characteristics Climatic Operating temperature min25 °C Operating temperature max. 85 °C		30 V
Current consumption max. 12 mA Diagnostics Status indication LED yellow Device protection Electrical Degree of protection (EN IEC 60529) IP67 Additional condition protection degree inserted, screwed Pollution Degree 3 Rated surge voltage 0,8 kV Material group (IEC 60664-1) I Additional suppressor Diode, Z-Diode Mechanical data Material data Coating locking verzinkt Color housing black Material gasket PUR Locking material Steel Mechanical data Mounting data Mounting method inserted, screwed Environmental characteristics Climatic Operating temperature min25 °C Operating temperature max. 85 °C		
Status indication LED yellow Device protection Electrical Degree of protection (EN ICC 60529) IP67 Additional condition protection degree inserted, screwed Pollution Degree 3 Rated surge voltage 0,8 kV Material group (IEC 60664-1) I Additional suppressor Diode, Z-Diode Mechanical data Material data Coating locking verzinkt Color housing black Material gasket PUR Locking material Steel Mechanical data Mounting data Mounting method inserted, screwed Environmental characteristics Climatic Operating temperature min25 °C Operating temperature max. 85 °C		
Status indication LED yellow Device protection Electrical Degree of protection (EN IEC 60529) IP67 Additional condition protection degree inserted, screwed Pollution Degree 3 Rated surge voltage 0,8 kV Material group (IEC 60664-1) I Additional suppressor Diode, Z-Diode Mechanical data Material data Coolor housing verzinkt Color housing black Material gasket PUR Locking material Steel Mechanical data Mounting data Mounting method inserted, screwed Environmental characteristics Climatic Operating temperature min. -25 °C Operating temperature max. 85 °C	Current consumption max.	12 mA
Device protection Electrical Degree of protection (EN IEC 60529)	Diagnostics	
Degree of protection (EN IEC 60529) IP67 Additional condition protection degree inserted, screwed Pollution Degree 3 Rated surge voltage 0,8 kV Material group (IEC 60664-1) I Additional suppressor Diode, Z-Diode Mechanical data Material data Coating locking verzinkt Color housing black Material gasket PUR Locking material Steel Mechanical data Mounting data Mounting method inserted, screwed Environmental characteristics Climatic Operating temperature min25 °C Operating temperature max. 85 °C	Status indication LED	yellow
Additional condition protection degree inserted, screwed Pollution Degree 3 Rated surge voltage 0,8 kV Material group (IEC 60664-1) I Additional suppressor Diode, Z-Diode Mechanical data Material data Coating locking verzinkt Color housing black Material gasket PUR Locking material Steel Mechanical data Mounting data Mounting method inserted, screwed Environmental characteristics Climatic Operating temperature min25 °C Operating temperature max. 85 °C	Device protection Electrical	
Pollution Degree 3 Rated surge voltage 0,8 kV Material group (IEC 60664-1) I Additional suppressor Diode, Z-Diode Mechanical data Material data Coating locking verzinkt Color housing black Material gasket PUR Locking material Steel Mechanical data Mounting data Mounting method inserted, screwed Environmental characteristics Climatic Operating temperature min25 °C Operating temperature max. 85 °C	Degree of protection (EN IEC 60529)	IP67
Rated surge voltage 0,8 kV Material group (IEC 60664-1) 1 Additional suppressor Diode, Z-Diode Mechanical data Material data Coating locking verzinkt Color housing black Material gasket PUR Locking material Steel Mechanical data Mounting data Mounting method inserted, screwed Environmental characteristics Climatic Operating temperature min25 °C Operating temperature max. 85 °C	Additional condition protection degree	inserted, screwed
Material group (IEC 60664-1) Additional suppressor Diode, Z-Diode Mechanical data Material data Coating locking verzinkt Color housing black Material gasket PUR Locking material Steel Mechanical data Mounting data Mounting method inserted, screwed Environmental characteristics Climatic Operating temperature min. -25 °C Operating temperature max. 85 °C	Pollution Degree	3
Mechanical data Material data Coating locking verzinkt Color housing black Material gasket PUR Locking material Steel Mechanical data Mounting data Mounting method inserted, screwed Environmental characteristics Climatic Operating temperature min25 °C Operating temperature max. 85 °C	Rated surge voltage	0,8 kV
Mechanical data Material data Coating locking verzinkt Color housing black Material gasket PUR Locking material Steel Mechanical data Mounting data Mounting method inserted, screwed Environmental characteristics Climatic Operating temperature min25 °C Operating temperature max. 85 °C	Material group (IEC 60664-1)	I
Coating locking verzinkt Color housing black Material gasket PUR Locking material Steel Mechanical data Mounting data Mounting method inserted, screwed Environmental characteristics Climatic Operating temperature min25 °C Operating temperature max. 85 °C	Additional suppressor	Diode, Z-Diode
Color housing black Material gasket PUR Locking material Steel Mechanical data Mounting data Mounting method inserted, screwed Environmental characteristics Climatic Operating temperature min25 °C Operating temperature max. 85 °C	Mechanical data Material data	
Material gasket PUR Locking material Steel Mechanical data Mounting data Mounting method inserted, screwed Environmental characteristics Climatic Operating temperature min25 °C Operating temperature max. 85 °C	Coating locking	verzinkt
Locking material Mechanical data Mounting data Mounting method inserted, screwed Environmental characteristics Climatic Operating temperature min25 °C Operating temperature max. 85 °C	Color housing	black
Mechanical data Mounting data Mounting method inserted, screwed Environmental characteristics Climatic Operating temperature min25 °C Operating temperature max. 85 °C	Material gasket	PUR
Mounting method inserted, screwed Environmental characteristics Climatic Operating temperature min25 °C Operating temperature max. 85 °C	Locking material	Steel
Environmental characteristics Climatic Operating temperature min25 °C Operating temperature max. 85 °C	Mechanical data Mounting data	
Operating temperature min25 °C Operating temperature max. 85 °C	Mounting method	inserted, screwed
Operating temperature max. 85 °C	Environmental characteristics Climatic	
	Operating temperature min.	-25 °C
Additional condition temperature range depending on cable quality	Operating temperature max.	85 °C
	Additional condition temperature range	depending on cable quality

The information in this Product-PDF has been compiled with the utmost care. Liability for the correctness completeness and topicality of the information is restricted to gross negligence. Version: 2024-05-04



stay connected

Note on strain relief	Protect the connectors by suitable measures from mechanical loads, e.g. by the usage of cable ties.
Note on bending radius	Attention: Observe the permissible bending radii when laying cables, as the IP protection class can be endangered by excessive bending forces.
Installation Cable	
Cable identification	617
Cable Type	_ <u>·</u>
Printing color of wire insulation	white (isolation black)
Jacket Color	black
Amount stranding	1
Stranding	4 wires twisted
wire arrangement	black 1, black 2, black 3, green-yellow
Cable weigth	77,66 g/m
Material jacket	PVC
Shore hardness jacket	80 ± 5 Shore A
reedom from ingredients (jacket)	lead-free, cadmium-free, CFC-free, silicone-free
Outer-diameter (jacket)	6,5 mm
Folerance outer diameter (sheath)	±5%
Material wire insulation	PVC
Amount wires	4
Outer diameter insulation	1,8 mm
Outer diameter tolerance core insulation	± 5 %
Shore hardness wire insulation	43 ± 5 Shore D
Material properties wire insulation	good machinability
ngredient freeness wire insulation	lead-free, cadmium-free, CFC-free, silicone-free
Printing color of wire insulation	white (isolation black)
Amount strands (wire)	24
Diameter of single wires	0,2 mm
Conductor crosssection (wire)	0,75 mm ²
Material conductor wire	Stranded copper wire, bare
Conductor type (wire)	Strand class 5
Max. rated voltage (conductor - conductor)	500 V
Max. rated voltage (conductor - ground)	300 V
Current load capacity (standard)	to DIN VDE 0298-4
Current load capacity min. wire	9,6 A
Electrical resistance line constant wire	26 Ω/km @ 20 °C
AC withstand voltage (wire - wire)	3 kV @ 60 s
Power frequency withstand voltage (wire - acket)	3 kV @ 60 s
Min. operating temperature (static)	-30 °C
Max. operating temperature (fixed)	70 °C
Operating temperature min. (dynamic)	-5 ℃
Operating temperature max. (dynamic)	70 °C
JV resistance	DIN EN ISO 4892-2 A
Flame resistance	IEC 60332-2-2 UL 1581 § 1090 UL 1581 § 1100 FT2
chemical resistance	Good, application-related testing
Gasoline resistance	Good, application-related testing
Dil resistance	DIN EN 60811-404 Good, application-related testing