

M12 male 0° / M12 female 0° A-cod. shielded

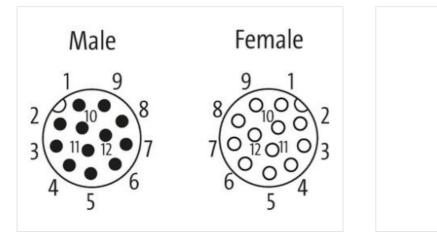
PUR 12x0.14 shielded bk UL/CSA+drag ch. 10m

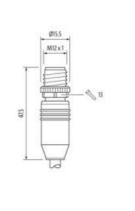
Male straight – female straight M12 – M12, 12-pole shielded Plastic housings with good resistance against chemicals and oils. The resistance to aggressive media should be individually tested for your application. Further details on request. Further cable lengths on request.

Link to Product



bro	wn	1 [(1	
blu	ie 👘		c 2	
3 i wh	iite İ	į į	—c 3 i	
4 gre	en		< 4	
pir	ık į			
6 yel	low !		C 6	
7 bla	ick 👘		-c 7	
8 📫 i gra	iy İ		c 8 i	
9 rec			—c 9	
i uio	let i			
gra	y/pink		1.	
	I/blue		1	
1 gra	y/pink	i i Shield	—c 10 —c 11 —c 12	

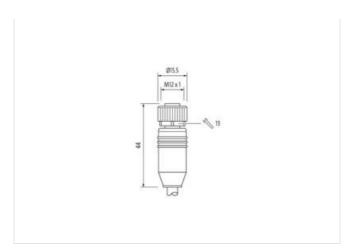




The information in this Product-PDF has been compiled with the utmost care. Liability for the correctness completeness and topicality of the information is restricted to gross negligence. Version: 2024-04-27

Murrelektronik GmbH | Falkenstraße 3 | 71570 Oppenweiler | Fon +49 (71 91) 47-0 | Fax +49 (71 91) 47-491000 | shop@murrelektronik.com | shop.murrelektronik.com





Product may differ from Image



		_
Cable length	10 m	
Side 1		
Tightening torque	0,6 Nm	
Mounting method	inserted, screwed	
Coating contact	gold plated	
Family construction form	M12	
Thread	M12 x 1	
Coding	A	
Material contact	Copper alloy	
Material	PUR	
No. of poles	12	
Width across flats	SW13	
Side 2		
Tightening torque	0,6 Nm	
Mounting method	inserted, screwed	
Coating contact	gold plated	
Family construction form	M12	
Thread	M12 x 1	
Coding	A	
Material contact	Copper alloy	
Material	PUR	
No. of poles	12	
Commercial data		
ECLASS-6.0	27279218	
ECLASS-6.1	27279218	
ECLASS-7.0	27279218	
ECLASS-8.0	27279218	
ECLASS-9.0	27060311	
ECLASS-10.1	27060311	
ECLASS-11.1	27060311	
ECLASS-12.0	27060311	
ETIM-5.0	EC001855	

The information in this Product-PDF has been compiled with the utmost care. Liability for the correctness completeness and topicality of the information is restricted to gross negligence. Version: 2024-04-27

Murrelektronik GmbH | Falkenstraße 3 | 71570 Oppenweiler | Fon +49 (71 91) 47-0 | Fax +49 (71 91) 47-491000 | shop@murrelektronik.com | shop.murrelektronik.com



customs tariff number	85444290
GTIN	4048879431903
Packaging unit	1
Electrical data Supply	
Operating voltage AC max.	30 V
Operating voltage DC max.	30 V
Operating voltage AC (UL-listed)	30 V
Operating voltage DC (UL-listed)	30 V
Current operating per contact max.	1,5 A
Diagnostics	
Status indication LED	no
Device protection Electrical	
Degree of protection (EN IEC 60529)	IP65, IP67, IP68, IP66K
Additional condition protection degree	inserted, screwed
Pollution Degree	3
Rated surge voltage	0,8 kV
Material group (IEC 60664-1)	
Mechanical data	
Contour for corrugated hose	without
Mechanical data Material data	
Coating locking	Nickeled
Material gasket	FKM
Locking material	Zinc die-casting
	Zine die-casting
Mechanical data Mounting data	
Mounting method	inserted, screwed, Shaking protection
Environmental characteristics Climatic	
Operating temperature min.	-25 °C
Operating temperature max.	85 °C
Additional condition temperature range	depending on cable quality
Conformity	
Product standard	DIN EN 61076-2-101 (M12)
Installation Cable	
Cable identification	706
Cable Type	3
Jacket Color	black
Type of Certificate	cURus
Amount stranding	1
Stranding	3 wires twisted
Amount stranding (type 2)	1
	1 9 wires around Stranding combination twisted
Amount stranding (type 2) Stranding (type 2) Cable shielding (type)	
Stranding (type 2)	9 wires around Stranding combination twisted
Stranding (type 2) Cable shielding (type)	9 wires around Stranding combination twisted copper braid, tinned
Stranding (type 2) Cable shielding (type) Cable shielding (coverage)	9 wires around Stranding combination twisted copper braid, tinned 80 %
Stranding (type 2) Cable shielding (type) Cable shielding (coverage) Banding	9 wires around Stranding combination twisted copper braid, tinned 80 % Fleece, Foil
Stranding (type 2) Cable shielding (type) Cable shielding (coverage) Banding wire arrangement	9 wires around Stranding combination twisted copper braid, tinned 80 % Fleece, Foil gray-pink, violet, red-blue, brown, red, gray, black, yellow, pink, green, white, blue
Stranding (type 2) Cable shielding (type) Cable shielding (coverage) Banding wire arrangement No. of bending cycles (C-track)	9 wires around Stranding combination twisted copper braid, tinned 80 % Fleece, Foil gray-pink, violet, red-blue, brown, red, gray, black, yellow, pink, green, white, blue 5 Mio. @ 25 °C
Stranding (type 2) Cable shielding (type) Cable shielding (coverage) Banding wire arrangement No. of bending cycles (C-track) Cable weigth Material jacket	9 wires around Stranding combination twisted copper braid, tinned 80 % Fleece, Foil gray-pink, violet, red-blue, brown, red, gray, black, yellow, pink, green, white, blue 5 Mio. @ 25 °C 67,1 g/m
Stranding (type 2) Cable shielding (type) Cable shielding (coverage) Banding wire arrangement No. of bending cycles (C-track) Cable weigth	9 wires around Stranding combination twisted copper braid, tinned 80 % Fleece, Foil gray-pink, violet, red-blue, brown, red, gray, black, yellow, pink, green, white, blue 5 Mio. @ 25 °C 67,1 g/m PUR
Stranding (type 2) Cable shielding (type) Cable shielding (coverage) Banding wire arrangement No. of bending cycles (C-track) Cable weigth Material jacket Shore hardness jacket	9 wires around Stranding combination twisted copper braid, tinned 80 % Fleece, Foil gray-pink, violet, red-blue, brown, red, gray, black, yellow, pink, green, white, blue 5 Mio. @ 25 °C 67,1 g/m PUR 90 ± 5 Shore A

The information in this Product-PDF has been compiled with the utmost care. Liability for the correctness completeness and topicality of the information is restricted to gross negligence. Version: 2024-04-27

Murrelektronik GmbH | Falkenstraße 3 | 71570 Oppenweiler | Fon +49 (71 91) 47-0 | Fax +49 (71 91) 47-491000 | shop@murrelektronik.com | shop.murrelektronik.com



Material wire insulation	PP
Amount wires	12
Outer diameter insulation	1 mm
Outer diameter tolerance core insulation	±5%
Shore hardness wire insulation	70 ± 5 Shore D
Ingredient freeness wire insulation	lead-free, cadmium-free, CFC-free, halogen-free, silicone-free
Amount strands (wire)	18
Diameter of single wires	0,1 mm
Conductor crosssection (wire)	0,14 mm ²
Material conductor wire	Stranded copper wire, bare
Conductor type (wire)	strand class 6
Traversing distance (C-track)	5 m @ 25 °C horizontal
Current load capacity (standard)	to DIN VDE 0298-4
Current load capacity min. wire	2 A
Electrical resistance line constant wire	138 Ω/km @ 20 °C
Nominal voltage power AC max.	300 V
AC withstand voltage power (wire - shield)	2 kV @ 60 s
Power frequency withstand voltage power (wire - jacket)	2 kV @ 60 s
AC withstand voltage power (wire - wire)	2 kV @ 60 s
Min. operating temperature (static)	-40 °C
Max. operating temperature (fixed)	80 °C / 90 °C @ 10000 h Operation
Operating temperature min. (dynamic)	-25 °C
Operating temperature max. (dynamic)	80 °C / 90 °C @ 10000 h Operation
UV resistance	DIN EN ISO 4892-2 A
Flame resistance	UL 1581 § 1100 FT2 IEC 60332-2-2 UL 1581 § 1090
chemical resistance	Good, application-related testing
Gasoline resistance	Good, application-related testing
Oil resistance	Good, application-related testing DIN EN 60811-404
Bending radius (fixed)	5 x Outer diameter
Bending radius (dynamic)	10 x Outer diameter
No. of torsion cycles	2 Mio.
Torsion speed	35 cycles/min
Torsion stress	± 30 °/m

The information in this Product-PDF has been compiled with the utmost care. Liability for the correctness completeness and topicality of the information is restricted to gross negligence. Version: 2024-04-27