

M12 male on top A-cod. / MSUD double valve B-10mm

PUR 3x0.75 bk UL/CSA 0m

Form B (10 mm) – M12, connector top entry 24 V AC ±20% / DC ±25% LED and suppression Connection cable L = 200 mm

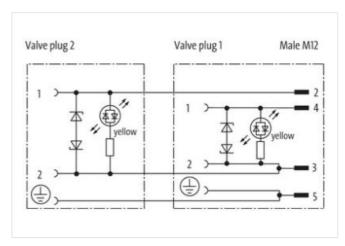
Plastic housings with good resistance against chemicals and oils.

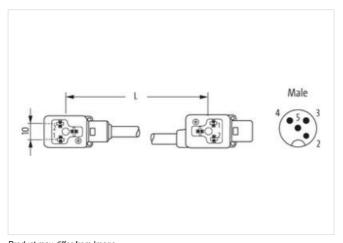
The resistance to aggressive media should be individually tested for your application. Further details on request.

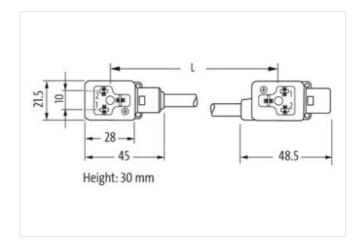
Link to Product

Illustration









Product may differ from Image



Side 1	
Tightening torque Thread	0,4 Nm
	M3
Side 2	



stay connected

Tightening torque	0,4 Nm
Thread	M3
Commercial data	
ECLASS-6.0	27143423
ECLASS-6.0	27279218
ECLASS-0.1	27279218
ECLASS-7.0	27279218
ECLASS-9.0	27060312
ECLASS-10.1	27060312
ECLASS-11.1	27060312
ECLASS-12.0	27060312
ETIM-5.0	EC001855
customs tariff number	85444290
GTIN	4048879143936
Packaging unit	1
Electrical data	
Drop-out delay time max.	20 ms
•	Lo mo
Electrical data Supply	
Operating voltage AC	24 V
Operating voltage AC min.	19,2 V
Operating voltage AC max.	28,8 V
Operating voltage DC	24 V
Operating voltage DC min.	18 V
Operating voltage DC max.	30 V
Cut-off peak voltage max.	55 V
Current operating per contact max. Current consumption max.	4 A 12 mA
	12 IIIA
Diagnostics	
Status indication LED	yellow
Device protection Electrical	
Degree of protection (EN IEC 60529)	IP67
Degree of protection (ISO 20653:2013)	IP66K
Additional condition protection degree	inserted, screwed
Mechanical data Material data	
Color housing	black
Material housing	Plastic
Mechanical data Mounting data	
Mounting method	inserted, screwed
Environmental characteristics Climatic	
·	05.00
Operating temperature min.	-25 °C
Operating temperature max.	85 °C
Additional condition temperature range	depending on cable quality
Important installation notes	
Note on strain relief	Protect the connectors by suitable measures from mechanical loads, e.g. by the usage of cable ties.
Note on bending radius	Attention: Observe the permissible bending radii when laying cables, as the IP protection class can be endangered by excessive bending forces.
Installation Cable	
wire arrangement	black 1, black 2, green-yellow
Cable identification	626

The information in this Product-PDF has been compiled with the utmost care. Liability for the correctness completeness and topicality of the information is restricted to gross negligence. Version: 2024-05-19



Printing color of wire insulation	white (isolation black)
Jacket Color	black
Type of Certificate	cURus
Amount stranding	1
Stranding	3 wires twisted
wire arrangement	black 1, black 2, green-yellow
Cable weigth	55,33 g/m
Material jacket	PUR
Shore hardness jacket	85 ± 5 Shore A
Freedom from ingredients (jacket)	lead-free, cadmium-free, CFC-free, silicone-free
Outer-diameter (jacket)	5,9 mm
Tolerance outer diameter (sheath)	±5%
Material inner jacket	PVC
Material wire insulation	PVC
Amount wires	3
Outer diameter insulation	1,8 mm
Outer diameter tolerance core insulation	±5%
Shore hardness wire insulation	43 ± 5 Shore D
Ingredient freeness wire insulation	lead-free, cadmium-free, CFC-free, silicone-free
Printing color of wire insulation	white (isolation black)
Amount strands (wire)	42
Diameter of single wires	0,15 mm
Conductor crosssection (wire)	0,75 mm ²
Material conductor wire	Stranded copper wire, bare
Conductor type (wire)	strand class 6
N	
Nominal voltage AC max.	300 V
Current load capacity (standard)	300 V to DIN VDE 0298-4
·	
Current load capacity (standard)	to DIN VDE 0298-4
Current load capacity (standard) Current load capacity min. wire	to DIN VDE 0298-4 12 A
Current load capacity (standard) Current load capacity min. wire Electrical resistance line constant wire	to DIN VDE 0298-4 12 A 26 Ω/km @ 20 °C
Current load capacity (standard) Current load capacity min. wire Electrical resistance line constant wire AC withstand voltage (wire - wire) Power frequency withstand voltage (wire -	to DIN VDE 0298-4 12 A 26 Ω/km @ 20 °C 2 kV @ 60 s
Current load capacity (standard) Current load capacity min. wire Electrical resistance line constant wire AC withstand voltage (wire - wire) Power frequency withstand voltage (wire - jacket)	to DIN VDE 0298-4 12 A 26 Ω/km @ 20 °C 2 kV @ 60 s 2 kV @ 60 s
Current load capacity (standard) Current load capacity min. wire Electrical resistance line constant wire AC withstand voltage (wire - wire) Power frequency withstand voltage (wire - jacket) Min. operating temperature (static)	to DIN VDE 0298-4 12 A 26 Ω/km @ 20 °C 2 kV @ 60 s 2 kV @ 60 s -30 °C
Current load capacity (standard) Current load capacity min. wire Electrical resistance line constant wire AC withstand voltage (wire - wire) Power frequency withstand voltage (wire - jacket) Min. operating temperature (static) Max. operating temperature (fixed)	to DIN VDE 0298-4 12 A 26 \(\Omega / \text{km} \) \(\omega \) 20 \(\cdot \) C 2 kV \(\omega \) 60 s 2 kV \(\omega \) 60 s -30 \(\cdot \) C 80 \(\cdot \) C
Current load capacity (standard) Current load capacity min. wire Electrical resistance line constant wire AC withstand voltage (wire - wire) Power frequency withstand voltage (wire - jacket) Min. operating temperature (static) Max. operating temperature (fixed) Operating temperature min. (dynamic)	to DIN VDE 0298-4 12 A 26 \(\Omega / \text{km} \) \(\omega \) 20 \(\cdot \)C 2 kV \(\omega \) 60 s 2 kV \(\omega \) 60 s -30 \(\cdot \)C 80 \(\cdot \)C
Current load capacity (standard) Current load capacity min. wire Electrical resistance line constant wire AC withstand voltage (wire - wire) Power frequency withstand voltage (wire - jacket) Min. operating temperature (static) Max. operating temperature (fixed) Operating temperature min. (dynamic) Operating temperature max. (dynamic)	to DIN VDE 0298-4 12 A 26 Ω/km @ 20 °C 2 kV @ 60 s 2 kV @ 60 s -30 °C 80 °C -5 °C
Current load capacity (standard) Current load capacity min. wire Electrical resistance line constant wire AC withstand voltage (wire - wire) Power frequency withstand voltage (wire - jacket) Min. operating temperature (static) Max. operating temperature (fixed) Operating temperature min. (dynamic) Operating temperature max. (dynamic) chemical resistance	to DIN VDE 0298-4 12 A 26 Ω/km @ 20 °C 2 kV @ 60 s 2 kV @ 60 s -30 °C 80 °C -5 °C 80 °C Good, application-related testing
Current load capacity (standard) Current load capacity min. wire Electrical resistance line constant wire AC withstand voltage (wire - wire) Power frequency withstand voltage (wire - jacket) Min. operating temperature (static) Max. operating temperature (fixed) Operating temperature min. (dynamic) Operating temperature max. (dynamic) chemical resistance Gasoline resistance	to DIN VDE 0298-4 12 A 26 \(\Omega / \text{km} \) \(\omega 20 \) \(\cdot \)C 2 kV \(\omega 60 \text{ s} \) 2 kV \(\omega 60 \text{ s} \) -30 \(\cdot \)C 80 \(\cdot \)C -5 \(\cdot \)C 80 \(\cdot \)C Good, application-related testing Good, application-related testing
Current load capacity (standard) Current load capacity min. wire Electrical resistance line constant wire AC withstand voltage (wire - wire) Power frequency withstand voltage (wire - jacket) Min. operating temperature (static) Max. operating temperature (fixed) Operating temperature min. (dynamic) Operating temperature max. (dynamic) chemical resistance Gasoline resistance	to DIN VDE 0298-4 12 A 26 \(\Omega / \text{km} \) \(\omega \) 20 \(\cdot \)C 2 kV \(\omega \) 60 s 2 kV \(\omega \) 60 s -30 \(\cdot \)C 80 \(\cdot \)C -5 \(\cdot \)C 80 \(\cdot \)C Good, application-related testing Good, application-related testing DIN EN 60811-404
Current load capacity (standard) Current load capacity min. wire Electrical resistance line constant wire AC withstand voltage (wire - wire) Power frequency withstand voltage (wire - jacket) Min. operating temperature (static) Max. operating temperature (fixed) Operating temperature min. (dynamic) Operating temperature max. (dynamic) chemical resistance Gasoline resistance Oil resistance Bending radius (fixed)	to DIN VDE 0298-4 12 A 26 \(\Omega / \text{km} \) \(\omega 20 \) \(\cdot \)C 2 kV \(\omega 60 \text{ s} \) -30 \(\cdot \)C 80 \(\cdot \)C -5 \(\cdot \)C 80 \(\cdot \)C Good, application-related testing Good, application-related testing DIN EN 60811-404 10 x Outer diameter
Current load capacity (standard) Current load capacity min. wire Electrical resistance line constant wire AC withstand voltage (wire - wire) Power frequency withstand voltage (wire - jacket) Min. operating temperature (static) Max. operating temperature (fixed) Operating temperature min. (dynamic) Operating temperature max. (dynamic) chemical resistance Gasoline resistance Oil resistance Bending radius (fixed) Bending radius (dynamic)	to DIN VDE 0298-4 12 A 26 Ω/km @ 20 °C 2 kV @ 60 s 2 kV @ 60 s -30 °C 80 °C -5 °C 80 °C Good, application-related testing Good, application-related testing DIN EN 60811-404 10 x Outer diameter