

## M12 male 0° A-cod. / MSUD valve plug C-8mm

PUR 3x0.75 ye UL/CSA+drag ch. 0.6m

Form C (8 mm) - M12, male straight 24 V AC  $\pm 20\%$  / DC  $\pm 25\%$  LED and suppression


Further cable lengths on request.

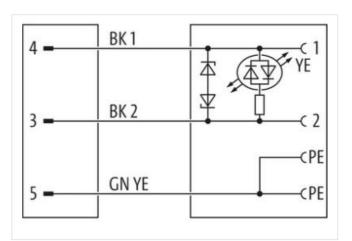
Plastic housings with good resistance against chemicals and oils.

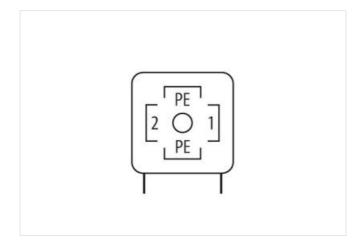
The resistance to aggressive media should be individually tested for your application. Further details on request.

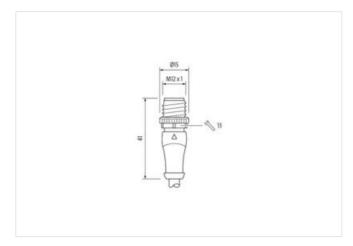
## **Link to Product**

## Illustration



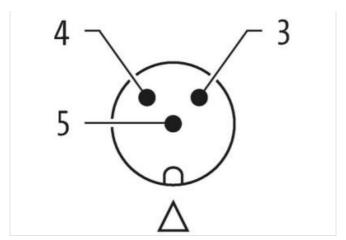


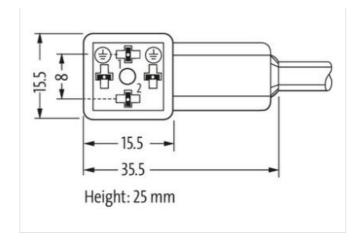






stay connected





Product may differ from Image









| Cable length                              | 0,6 m             |
|---|-------------------|
| Side 1                                    |                   |
| Tightening torque                         | 0,6 Nm            |
| Mounting method                           | inserted, screwed |
| Family construction form                  | M12               |
| Thread                                    | M12 x 1           |
| suitable for corrugated tube (internal Ø) | 10 mm             |
| Coding                                    | A                 |
| No. of poles                              | 3                 |
| Width across flats                        | SW13              |
| Degree of protection (EN IEC 60529)       | IP67              |
| Side 2                                    |                   |
| Tightening torque                         | 0,4 Nm            |
| Family construction form                  | MSUD C            |
| Thread                                    | M2.5              |
| No. of poles                              | 4                 |
| Degree of protection (EN IEC 60529)       | IP67              |
| Commercial data                           |                   |
| ECLASS-6.0                                | 27279218          |
| ECLASS-6.1                                | 27279218          |
| ECLASS-7.0                                | 27279218          |
| ECLASS-8.0                                | 27279218          |
| ECLASS-9.0                                | 27060312          |
| ECLASS-10.1                               | 27060312          |
| ECLASS-11.1                               | 27060312          |
| ECLASS-12.0                               | 27060312          |
| ETIM-5.0                                  | EC001855          |
| customs tariff number                     | 85444290          |
| GTIN                                      | 4048879146234     |
| Packaging unit                            | 1                 |
| Electrical data                           |                   |
| Capacity CX                               | 20 ms             |

The information in this Product-PDF has been compiled with the utmost care. Liability for the correctness completeness and topicality of the information is restricted to gross negligence. Version: 2024-05-10



stay connected

| Electrical data   Supply   |   |
|--|---|
| Operating voltage AC   | 24 V  |
| · · · ·  |   |
| Operating voltage AC min.  Operating voltage AC max.   | 19,2 V  |
| Operating voltage DC   | 28,8 V<br>24 V  |
|  | 18 V  |
| Operating voltage DC min.  | 30 V  |
| Operating voltage DC max.  | 55 V  |
| Current energing per centest may   | 4 A   |
| Current operating per contact max.   | 4 A   |
| Diagnostics  |   |
| Status indication LED  | yellow  |
| Device protection   Electrical   |   |
| Additional condition protection degree   | inserted, screwed   |
| Pollution Degree   | 3   |
| Rated surge voltage  | 0,8 kV  |
| Material group (IEC 60664-1)   | I   |
| Additional suppressor  | Z-Diode   |
| Mechanical data   Material data  |   |
| Coating locking  | Nickeled  |
| Color housing  | black   |
| Material housing   | Plastic   |
| Locking material   | Zinc die-casting  |
| Mechanical data   Mounting data  |   |
| Mounting method  | inserted, screwed   |
| Environmental characteristics   Climatic   |   |
| Operating temperature min.   | -25 °C  |
| Operating temperature max.   | 85 °C   |
| Additional condition temperature range   | depending on cable quality  |
| Important installation notes   |   |
| Note on strain relief  | Protect the connectors by suitable measures from mechanical loads, e.g. by the usage of cable ties.   |
| Note on bending radius   | <b>Attention:</b> Observe the permissible bending radii when laying cables, as the IP protection class can be endangered by excessive bending forces.                 |
| Conformity   |   |
| Product standard   | DIN EN 61076-2-101 (M12); DIN EN 175301-803 (Valve Plug)  |
| Installation   Cable   |   |
| Cable identification   | 036   |
| Cable Type   | 3   |
| Printing color of wire insulation  | white (isolation black)   |
| Jacket Color   | yellow  |
| Turns of Contificate   |   |
| Type of Certificate  | cURus   |
|  | cURus<br>1  |
| Amount stranding   |   |
| Amount stranding Stranding   | 1   |
| Amount stranding Stranding wire arrangement  | 1<br>3 wires twisted  |
| Amount stranding Stranding wire arrangement Traversing distance (C-track)  | 1 3 wires twisted black 1, black 2, green-yellow  |
| Amount stranding Stranding wire arrangement Traversing distance (C-track) Cable weigth   | 1 3 wires twisted black 1, black 2, green-yellow 10 m @ 25 °C   horizontal  |
| Amount stranding Stranding wire arrangement Traversing distance (C-track) Cable weigth Material jacket   | 1 3 wires twisted black 1, black 2, green-yellow 10 m @ 25 °C   horizontal 56,1 g/m   |
| Amount stranding Stranding wire arrangement Traversing distance (C-track) Cable weigth Material jacket Shore hardness jacket                                   | 1 3 wires twisted black 1, black 2, green-yellow 10 m @ 25 °C   horizontal 56,1 g/m PUR   |
| Amount stranding Stranding wire arrangement Traversing distance (C-track) Cable weigth Material jacket Shore hardness jacket Freedom from ingredients (jacket) | 1 3 wires twisted black 1, black 2, green-yellow 10 m @ 25 °C   horizontal 56,1 g/m PUR 90 ± 5 Shore A  |
| Amount stranding   | 1 3 wires twisted black 1, black 2, green-yellow 10 m @ 25 °C   horizontal 56,1 g/m PUR 90 ± 5 Shore A lead-free, cadmium-free, CFC-free, halogen-free, silicone-free |



| Amount wires                                      | 3  |
|---|--|
| Outer diameter insulation                         | 1,85 mm  |
| Outer diameter tolerance core insulation          | ± 5 %  |
| Shore hardness wire insulation                    | 70 ± 5 Shore D   |
| Ingredient freeness wire insulation               | lead-free, cadmium-free, CFC-free, halogen-free, silicone-free |
| Printing color of wire insulation                 | white (isolation black)  |
| Amount strands (wire)                             | 42   |
| Diameter of single wires                          | 0,15 mm  |
| Conductor crosssection (wire)                     | 0,75 mm²   |
| Material conductor wire                           | Stranded copper wire, bare                                     |
| Conductor type (wire)                             | strand class 6   |
| Nominal voltage AC max.                           | 300 V  |
| Current load capacity (standard)                  | to DIN VDE 0298-4  |
| Current load capacity min. wire                   | 12 A   |
| Electrical resistance line constant wire          | 26 Ω/km @ 20 °C  |
| AC withstand voltage (wire - wire)                | 2,5 kV @ 60 s  |
| Power frequency withstand voltage (wire - jacket) | 2,5 kV @ 60 s  |
| Min. operating temperature (static)               | -40 °C   |
| Max. operating temperature (fixed)                | 80 °C / 90 °C @ 10000 h Operation                              |
| Operating temperature min. (dynamic)              | -25 °C   |
| Operating temperature max. (dynamic)              | 80 °C / 90 °C @ 10000 h Operation                              |
| Flame resistance                                  | UL 1581 § 1100 FT2   UL 1581 § 1090   IEC 60332-2-2            |
| chemical resistance                               | Good, application-related testing                              |
| Gasoline resistance                               | Good, application-related testing                              |
| Oil resistance                                    | Good, application-related testing   DIN EN 60811-404           |
| Bending radius (fixed)                            | 5 x Outer diameter   |
| Bending radius (dynamic)                          | 10 x Outer diameter  |
| Travel speed (C-track)                            | 10 Mio. @ 25 °C  |
| No. of torsion cycles                             | 2 Mio.   |
| Torsion stress                                    | ± 180 °/m  |
| Torsion speed                                     | 35 cycles/min  |