

M12 male 0° A-cod. / MSUD valve plug B-10mm

PUR 3x0.75 bk UL/CSA+drag ch. 5m

Form B (10 mm) – M12, male straight 24 V AC ±20% / DC ±25% LED and suppression

Further cable lengths on request.

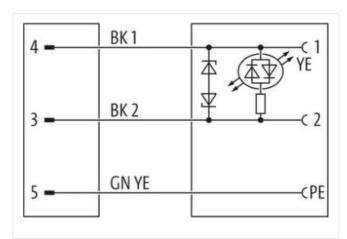
Plastic housings with good resistance against chemicals and oils.

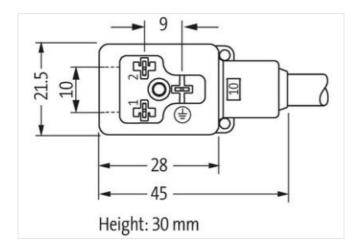
The resistance to aggressive media should be individually tested for your application. Further details on request.

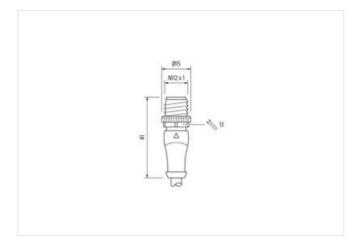
Link to Product

Illustration



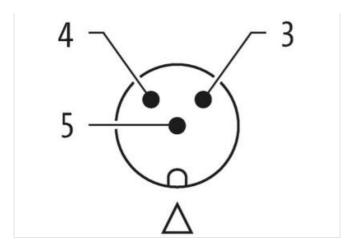


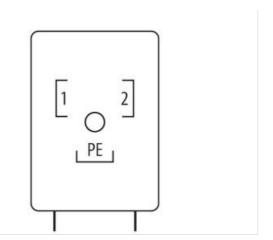






stay connected





Product may differ from Image









Cable length	5 m
Side 1	
Tightening torque	0,6 Nm
Family construction form	M12
Thread	M12 x 1
suitable for corrugated tube (internal Ø)	10 mm
Coding	A
No. of poles	3
Width across flats	SW13
Degree of protection (EN IEC 60529)	IP67
Side 2	
Tightening torque	0,4 Nm
Family construction form	MSUD B
Thread	M3
No. of poles	3
Degree of protection (EN IEC 60529)	IP67
Commercial data	
ECLASS-6.0	27279218
EGLASS-0.0	2/2/9210
ECLASS-6.1	27279218
ECLASS-6.1	27279218
ECLASS-6.1 ECLASS-7.0 ECLASS-8.0 ECLASS-9.0	27279218 27279218
ECLASS-6.1 ECLASS-7.0 ECLASS-8.0	27279218 27279218 27279218
ECLASS-6.1 ECLASS-7.0 ECLASS-8.0 ECLASS-9.0	27279218 27279218 27279218 27060312
ECLASS-6.1 ECLASS-7.0 ECLASS-8.0 ECLASS-9.0 ECLASS-10.1	27279218 27279218 27279218 27060312 27060312
ECLASS-6.1 ECLASS-7.0 ECLASS-8.0 ECLASS-9.0 ECLASS-10.1 ECLASS-11.1	27279218 27279218 27279218 27060312 27060312 27060312
ECLASS-6.1 ECLASS-7.0 ECLASS-8.0 ECLASS-9.0 ECLASS-10.1 ECLASS-11.1 ECLASS-12.0	27279218 27279218 27279218 27060312 27060312 27060312 27060312
ECLASS-6.1 ECLASS-7.0 ECLASS-8.0 ECLASS-9.0 ECLASS-10.1 ECLASS-11.1 ECLASS-12.0 ETIM-5.0 customs tariff number GTIN	27279218 27279218 27279218 27060312 27060312 27060312 27060312 EC001855
ECLASS-6.1 ECLASS-7.0 ECLASS-8.0 ECLASS-9.0 ECLASS-10.1 ECLASS-11.1 ECLASS-12.0 ETIM-5.0 customs tariff number	27279218 27279218 27279218 27060312 27060312 27060312 27060312 EC001855 85444290
ECLASS-6.1 ECLASS-7.0 ECLASS-8.0 ECLASS-9.0 ECLASS-10.1 ECLASS-11.1 ECLASS-12.0 ETIM-5.0 customs tariff number GTIN	27279218 27279218 27279218 27060312 27060312 27060312 27060312 EC001855 85444290 4048879147484
ECLASS-6.1 ECLASS-7.0 ECLASS-8.0 ECLASS-9.0 ECLASS-10.1 ECLASS-11.1 ECLASS-12.0 ETIM-5.0 customs tariff number GTIN Packaging unit	27279218 27279218 27279218 27060312 27060312 27060312 27060312 EC001855 85444290 4048879147484



stay connected

Operating voltage AC	24 V
Operating voltage AC min.	19,2 V
Operating voltage AC max.	28,8 V
Operating voltage DC	24 V
Operating voltage DC min.	18 V
Operating voltage DC max.	30 V
Cut-off peak voltage max.	55 V
Current operating per contact max.	4 A
Diagnostics	
Status indication LED	yellow
Device protection Electrical	
Additional condition protection degree	inserted, screwed
Rated surge voltage	0,8 kV
Material group (IEC 60664-1)	
Additional suppressor	Z-Diode
Mechanical data Material data	
Coating locking	Nickeled
Locking screw coating	verzinkt
Color housing	black
Material housing	Plastic
Locking material	Zinc die-casting
Mechanical data Mounting data	
Mounting method	inserted, screwed
Environmental characteristics Climatic	
Operating temperature min.	-25 °C
Operating temperature max.	85 °C
Additional condition temperature range	depending on cable quality
Important installation notes	
Note on strain relief	Protect the connectors by suitable measures from mechanical loads, e.g. by the usage of cable ties.
Note on bending radius	Attention: Observe the permissible bending radii when laying cables, as the IP protection class can be endangered by excessive bending forces.
Conformity	
Product standard	DIN EN 61076-2-101 (M12), DIN EN 175301-803 (MSUD)
Installation Cable	
Cable identification	636
Cable Type	3
Printing color of wire insulation	white (isolation black)
Jacket Color	black
Type of Certificate	cURus
Amount stranding	1
Stranding	3 wires twisted
wire arrangement	black 1, black 2, green-yellow
Traversing distance (C-track)	10 m @ 25 °C horizontal
Cable weigth	56,1 g/m
Material jacket	PUR
Shore hardness jacket	90 ± 5 Shore A
Onore naraness jacket	50 ± 5 Shore A
·	lead-free, cadmium-free, CFC-free, halogen-free, silicone-free
Freedom from ingredients (jacket)	
Freedom from ingredients (jacket) Outer-diameter (jacket)	lead-free, cadmium-free, CFC-free, halogen-free, silicone-free
Freedom from ingredients (jacket)	lead-free, cadmium-free, CFC-free, halogen-free, silicone-free 5,9 mm



Outer diameter insulation	1,85 mm
Outer diameter tolerance core insulation	± 5 %
Shore hardness wire insulation	70 ± 5 Shore D
Ingredient freeness wire insulation	lead-free, cadmium-free, CFC-free, halogen-free, silicone-free
Printing color of wire insulation	white (isolation black)
Amount strands (wire)	42
Diameter of single wires	0,15 mm
Conductor crosssection (wire)	0,75 mm ²
Material conductor wire	Stranded copper wire, bare
Conductor type (wire)	strand class 6
Nominal voltage AC max.	300 V
Current load capacity (standard)	to DIN VDE 0298-4
Current load capacity min. wire	12 A
Electrical resistance line constant wire	26 Ω/km @ 20 °C
AC withstand voltage (wire - wire)	2,5 kV @ 60 s
Power frequency withstand voltage (wire - jacket)	2,5 kV @ 60 s
Min. operating temperature (static)	-40 °C
Max. operating temperature (fixed)	80 °C / 90 °C @ 10000 h Operation
Operating temperature min. (dynamic)	-25 °C
Operating temperature max. (dynamic)	80 °C / 90 °C @ 10000 h Operation
UV resistance	DIN EN ISO 4892-2 A
Flame resistance	IEC 60332-2-2 UL 1581 § 1100 FT2 UL 1581 § 1090
chemical resistance	Good, application-related testing
Gasoline resistance	Good, application-related testing
Oil resistance	Good, application-related testing DIN EN 60811-404
Bending radius (fixed)	5 x Outer diameter
Bending radius (dynamic)	10 x Outer diameter
Travel speed (C-track)	10 Mio. @ 25 °C
No. of torsion cycles	2 Mio.
Torsion stress	± 180 °/m
Torsion speed	35 cycles/min