

M12 male 0° A-cod. / MSUD valve plug A-18mm

PVC 5x0.34 ye UL/CSA 4m

MSUD
Form A (18 mm) – M12, male straight
24 V DC ±25%
LED (yellow/green)
for pressure switches
Further cable lengths on request.

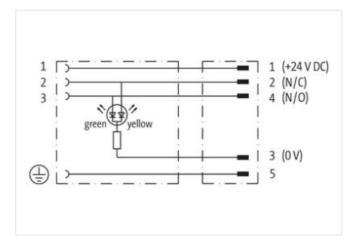
Plastic housings with good resistance against chemicals and oils.

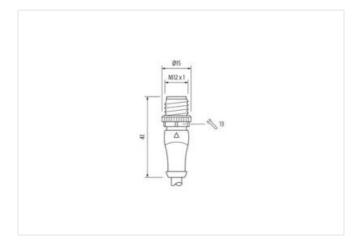
The resistance to aggressive media should be individually tested for your application. Further details on request.

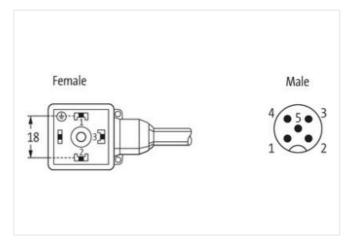
Link to Product

Illustration



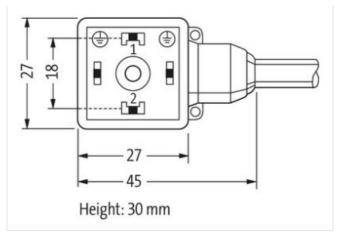








stay connected



Product may differ from Image



Cable length	4 m
Side 1	
Tightening torque	0,4 Nm
Family construction form	MSUD
Thread	M3
Material	PUR
Degree of protection (EN IEC 60529)	IP67
Side 2	
Tightening torque	0,6 Nm
Family construction form	M12
Thread	M12 x 1
suitable for corrugated tube (internal \emptyset)	10 mm
Material	PBT
Width across flats	SW13
Degree of protection (EN IEC 60529)	IP67
Commercial data	
ECLASS-6.0	27279218
ECLASS-7.0	27279218
ECLASS-8.0	27279218
ECLASS-9.0	27060311
ECLASS-10.1	27060312
ECLASS-11.1	27060312
ECLASS-12.0	27060312
ETIM-5.0	EC001855
customs tariff number	85444290
GTIN	4048879690126
Packaging unit	1
Electrical data Supply	
Operating voltage DC	24 V
Operating voltage DC min.	18 V
Operating voltage DC max.	30 V
Current operating per contact max.	4 A

The information in this Product-PDF has been compiled with the utmost care. Liability for the correctness completeness and topicality of the information is restricted to gross negligence. Version: 2024-05-20



stay connected

Current consumption max.	15 mA
Diagnostics	
Status indication LED	green, yellow
	groom, your
Device protection Electrical	
Additional condition protection degree	inserted, screwed
Pollution Degree	3
Rated surge voltage	0,8 kV
Material group (IEC 60664-1)	I
Mechanical data Material data	
Coating locking	Nickeled
Color housing	black
Material gasket	PUR
Material housing	Plastic
Locking material	Zinc die-casting
Mechanical data Mounting data	
Mounting method	inserted, screwed
Environmental characteristics Climatic	
	25 °C
Operating temperature min.	-25 °C 85 °C
Operating temperature max.	
Additional condition temperature range	depending on cable quality
Important installation notes	
Note on strain relief	Protect the connectors by suitable measures from mechanical loads, e.g. by the usage of cable ties.
Note on bending radius	Attention: Observe the permissible bending radii when laying cables, as the IP protection class can be endangered by excessive bending forces.
Installation Cable	
wire arrangement	brown, black, blue, white, green-yellow
Cable identification	015
Cable identification Cable Type	015 1
Cable Type	1
Cable Type Jacket Color	1 yellow
Cable Type Jacket Color Type of Certificate	1 yellow cURus
Cable Type Jacket Color Type of Certificate Amount stranding	1 yellow cURus 1
Cable Type Jacket Color Type of Certificate Amount stranding Stranding	1 yellow cURus 1 5 wires around Core filler twisted
Cable Type Jacket Color Type of Certificate Amount stranding Stranding Filler	1 yellow cURus 1 5 wires around Core filler twisted yes
Cable Type Jacket Color Type of Certificate Amount stranding Stranding Filler wire arrangement	1 yellow cURus 1 5 wires around Core filler twisted yes brown, black, blue, white, green-yellow
Cable Type Jacket Color Type of Certificate Amount stranding Stranding Filler wire arrangement Cable weigth	1 yellow cURus 1 5 wires around Core filler twisted yes brown, black, blue, white, green-yellow 48,4 g/m
Cable Type Jacket Color Type of Certificate Amount stranding Stranding Filler wire arrangement Cable weigth Material jacket	yellow cURus 1 5 wires around Core filler twisted yes brown, black, blue, white, green-yellow 48,4 g/m PVC
Cable Type Jacket Color Type of Certificate Amount stranding Stranding Filler wire arrangement Cable weigth Material jacket Shore hardness jacket	yellow cURus 1 5 wires around Core filler twisted yes brown, black, blue, white, green-yellow 48,4 g/m PVC 85 ± 5 Shore A
Cable Type Jacket Color Type of Certificate Amount stranding Stranding Filler wire arrangement Cable weigth Material jacket Shore hardness jacket Freedom from ingredients (jacket)	yellow cURus 1 5 wires around Core filler twisted yes brown, black, blue, white, green-yellow 48,4 g/m PVC 85 ± 5 Shore A lead-free, cadmium-free, CFC-free, silicone-free
Cable Type Jacket Color Type of Certificate Amount stranding Stranding Filler wire arrangement Cable weigth Material jacket Shore hardness jacket Freedom from ingredients (jacket) Outer-diameter (jacket)	yellow cURus 1 5 wires around Core filler twisted yes brown, black, blue, white, green-yellow 48,4 g/m PVC 85 ± 5 Shore A lead-free, cadmium-free, CFC-free, silicone-free 5,2 mm
Cable Type Jacket Color Type of Certificate Amount stranding Stranding Filler wire arrangement Cable weigth Material jacket Shore hardness jacket Freedom from ingredients (jacket) Outer-diameter (jacket) Tolerance outer diameter (sheath)	yellow cURus 1 5 wires around Core filler twisted yes brown, black, blue, white, green-yellow 48,4 g/m PVC 85 ± 5 Shore A lead-free, cadmium-free, CFC-free, silicone-free 5,2 mm ± 5 %
Cable Type Jacket Color Type of Certificate Amount stranding Stranding Filler wire arrangement Cable weigth Material jacket Shore hardness jacket Freedom from ingredients (jacket) Outer-diameter (jacket) Tolerance outer diameter (sheath) Material wire insulation	yellow cURus 1 5 wires around Core filler twisted yes brown, black, blue, white, green-yellow 48,4 g/m PVC 85 ± 5 Shore A lead-free, cadmium-free, CFC-free, silicone-free 5,2 mm ± 5 % PVC
Cable Type Jacket Color Type of Certificate Amount stranding Stranding Filler wire arrangement Cable weigth Material jacket Shore hardness jacket Freedom from ingredients (jacket) Outer-diameter (jacket) Tolerance outer diameter (sheath) Material wire insulation Amount wires	yellow cURus 1 5 wires around Core filler twisted yes brown, black, blue, white, green-yellow 48,4 g/m PVC 85 ± 5 Shore A lead-free, cadmium-free, CFC-free, silicone-free 5,2 mm ± 5 % PVC 5
Cable Type Jacket Color Type of Certificate Amount stranding Stranding Filler wire arrangement Cable weigth Material jacket Shore hardness jacket Freedom from ingredients (jacket) Outer-diameter (jacket) Tolerance outer diameter (sheath) Material wire insulation Amount wires Outer diameter insulation	yellow cURus 1 5 wires around Core filler twisted yes brown, black, blue, white, green-yellow 48,4 g/m PVC 85 ± 5 Shore A lead-free, cadmium-free, CFC-free, silicone-free 5,2 mm ± 5 % PVC 5 1,25 mm
Cable Type Jacket Color Type of Certificate Amount stranding Stranding Filler wire arrangement Cable weigth Material jacket Shore hardness jacket Freedom from ingredients (jacket) Outer-diameter (jacket) Tolerance outer diameter (sheath) Material wire insulation Amount wires Outer diameter insulation Outer diameter tolerance core insulation	yellow cURus 1 5 wires around Core filler twisted yes brown, black, blue, white, green-yellow 48,4 g/m PVC 85 ± 5 Shore A lead-free, cadmium-free, CFC-free, silicone-free 5,2 mm ± 5 % PVC 5 1,25 mm ± 5 %
Cable Type Jacket Color Type of Certificate Amount stranding Stranding Filler wire arrangement Cable weigth Material jacket Shore hardness jacket Freedom from ingredients (jacket) Outer-diameter (jacket) Tolerance outer diameter (sheath) Material wire insulation Amount wires Outer diameter tolerance core insulation Shore hardness wire insulation	yellow cURus 1 5 wires around Core filler twisted yes brown, black, blue, white, green-yellow 48,4 g/m PVC 85 ± 5 Shore A lead-free, cadmium-free, CFC-free, silicone-free 5,2 mm ± 5 % PVC 5 1,25 mm ± 5 % 45 ± 5 Shore D
Cable Type Jacket Color Type of Certificate Amount stranding Stranding Filler wire arrangement Cable weigth Material jacket Shore hardness jacket Freedom from ingredients (jacket) Outer-diameter (jacket) Tolerance outer diameter (sheath) Material wire insulation Amount wires Outer diameter insulation Outer diameter tolerance core insulation Shore hardness wire insulation Material properties wire insulation	yellow cURus 1 5 wires around Core filler twisted yes brown, black, blue, white, green-yellow 48,4 g/m PVC 85 ± 5 Shore A lead-free, cadmium-free, CFC-free, silicone-free 5,2 mm ± 5 % PVC 5 1,25 mm ± 5 % 45 ± 5 Shore D good machinability
Cable Type Jacket Color Type of Certificate Amount stranding Stranding Filler wire arrangement Cable weigth Material jacket Shore hardness jacket Freedom from ingredients (jacket) Outer-diameter (jacket) Tolerance outer diameter (sheath) Material wire insulation Amount wires Outer diameter insulation Outer diameter tolerance core insulation Shore hardness wire insulation Material properties wire insulation Ingredient freeness wire insulation	yellow cURus 1 5 wires around Core filler twisted yes brown, black, blue, white, green-yellow 48,4 g/m PVC 85 ± 5 Shore A lead-free, cadmium-free, CFC-free, silicone-free 5,2 mm ± 5 % PVC 5 1,25 mm ± 5 % 45 ± 5 Shore D good machinability lead-free, cadmium-free, CFC-free, silicone-free
Cable Type Jacket Color Type of Certificate Amount stranding Stranding Filler wire arrangement Cable weigth Material jacket Shore hardness jacket Freedom from ingredients (jacket) Outer-diameter (jacket) Tolerance outer diameter (sheath) Material wire insulation Amount wires Outer diameter insulation Outer diameter tolerance core insulation Shore hardness wire insulation Material properties wire insulation Ingredient freeness wire insulation Amount strands (wire)	yellow cURus 1 5 wires around Core filler twisted yes brown, black, blue, white, green-yellow 48,4 g/m PVC 85 ± 5 Shore A lead-free, cadmium-free, CFC-free, silicone-free 5,2 mm ± 5 % PVC 5 1,25 mm ± 5 % 45 ± 5 Shore D good machinability lead-free, cadmium-free, CFC-free, silicone-free
Cable Type Jacket Color Type of Certificate Amount stranding Stranding Filler wire arrangement Cable weigth Material jacket Shore hardness jacket Freedom from ingredients (jacket) Outer-diameter (jacket) Tolerance outer diameter (sheath) Material wire insulation Amount wires Outer diameter tolerance core insulation Shore hardness wire insulation Material properties wire insulation Ingredient freeness wire insulation Amount strands (wire) Diameter of single wires	yellow cURus 1 5 wires around Core filler twisted yes brown, black, blue, white, green-yellow 48,4 g/m PVC 85 ± 5 Shore A lead-free, cadmium-free, CFC-free, silicone-free 5,2 mm ± 5 % PVC 5 1,25 mm ± 5 % 45 ± 5 Shore D good machinability lead-free, cadmium-free, CFC-free, silicone-free 19 0,15 mm

The information in this Product-PDF has been compiled with the utmost care. Liability for the correctness completeness and topicality of the information is restricted to gross negligence. Version: 2024-05-20



Nominal voltage AC max.	300 V
Current load capacity (standard)	to DIN VDE 0298-4
Current load capacity min. wire	4,5 A
Electrical resistance line constant wire	57 Ω/km @ 20 °C
AC withstand voltage (wire - wire)	2 kV @ 60 s
Power frequency withstand voltage (wire - jacket)	2 kV @ 60 s
Min. operating temperature (static)	-30 °C
Max. operating temperature (fixed)	80 °C
Operating temperature min. (dynamic)	-5 °C
Operating temperature max. (dynamic)	80 °C
Flame resistance	UL 1581 § 1100 FT2 UL 1581 § 1090 IEC 60332-2-2
chemical resistance	Good, application-related testing
Gasoline resistance	Good, application-related testing
Oil resistance	DIN EN 60811-404 Good, application-related testing
Bending radius (fixed)	5 x Outer diameter
Bending radius (dynamic)	10 x Outer diameter