

Y-Distributor M12 male / M12 female 0° A-cod.


PUR 3x0.34 bk UL/CSA 4.5m

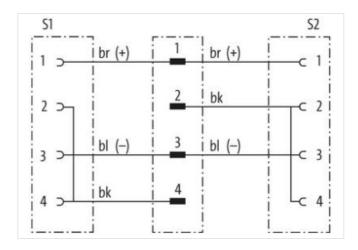
⚠ NOTICE ⚠ PRODUCT IS DISCONTINUED. PLEASE HAVE A LOOK AT THE ALTERNATIVE PRODUCTS.

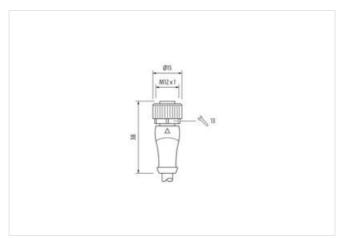
Y-connector M12 – M12, 4-pole Male straight – females straight bridged Art-No. 7005 - M12 Lite - (plastic hexagonal screw) on request Plastic housings with good resistance against chemicals and oils. The resistance to aggressive media should be individually tested for your application. Further details on request. Further cable lengths on request.

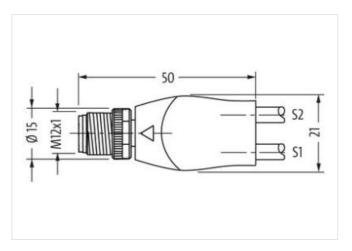
Link to Product

Illustration



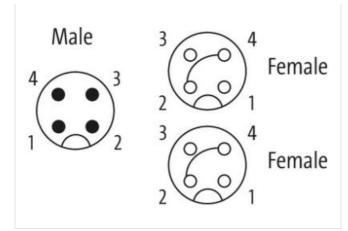






The information in this Product-PDF has been compiled with the utmost care. Liability for the correctness completeness and topicality of the information is restricted to gross negligence. Version: 2024-05-05





Product may differ from Image



Cable length	4,5 m	
Side 1		
Tightening torque	0,6 Nm	
Mounting method	inserted, screwed	
Family construction form	M12	
Thread	M12 x 1	
suitable for corrugated tube (internal \emptyset)	10 mm	
Coding	A	
Material	PUR	
Width across flats	SW13	
Degree of protection (EN IEC 60529)	IP65, IP66K, IP67	
Side 2		
Tightening torque	0,6 Nm	
Mounting method	inserted, screwed	
Family construction form	M12	
Thread	M12 x 1	
Coding	A	
Material	PUR	
Width across flats	SW13	
Degree of protection (EN IEC 60529)	IP65, IP66K, IP67	
Side 3		
Family construction form	M12	
Coding	A	
Commercial data		
ECLASS-6.0	27279218	
ECLASS-6.1	27279218	
ECLASS-7.0	27279218	
ECLASS-8.0	27279218	
ECLASS-9.0	27060313	
ECLASS-10.1	27060313	
ECLASS-11.1	27060313	
ECLASS-12.0	27060313	

The information in this Product-PDF has been compiled with the utmost care. Liability for the correctness completeness and topicality of the information is restricted to gross negligence. Version: 2024-05-05



ETIM-5.0	EC001855	
customs tariff number	85444290	
GTIN	4048879856584	
Packaging unit	1	
Electrical data Supply		
Operating voltage AC max.	250 V	
Operating voltage DC max.	250 V	
Operating voltage AC (UL-listed)	30 V	
Operating voltage DC (UL-listed)	30 V	
Current operating per contact max.	4 A	
Installation Connection		
Mounting set	M12 x 1	
Device protection Electrical		
Additional condition protection degree	inserted, screwed	
Pollution Degree	3	
Rated surge voltage	2,5 kV	
Material group (IEC 60664-1)		
Mechanical data Material data		
Coating locking	Nickeled	
Coating of fitting	nickel plated	
Material gasket	FKM	
Locking material	Zinc die-casting	
Material screw connection	Zinc die-casting	
Mechanical data Mounting data		
Mounting method	inserted, screwed, Shaking protection	
Environmental characteristics Climatic		
Operating temperature min.	-25 °C	
Operating temperature max.	85 °C	
Additional condition temperature range	depending on cable quality	
Conformity		
Product standard	DIN EN 61076-2-101 (M12)	
Cable		
Cable identification	623	
Cable Type	2 (PUR/PVC)	
Approval (cable)	UL (AWM-Style 20549/1731), CSA; CE conform	
Cable weight [g/m]	35,97 g	
Material wire	Cu wire, bare	
Resistor (core)	max. 57 Ω/km (20 °C)	
Single wire Ø (core)	0.1 mm	
Construction (core)	42× 0.1 mm (multi-strand wire class 6)	
Diameter (core)	3× 0.34 mm ²	
AWG	similar to AWG 22	
Material wire isolation	PVC	
Material property wire insulation	CFC-, cadmium-, silicone- and lead-free	
Shore hardness wire isolation	43 ±5 D	
Wire-Ø incl. isolation	1.25 mm ±5%	
Color/numbering of wires	black similar to RAL 9005	
Stranding combination	3 wires twisted	
Shield	no	
	PUR/PVC	

The information in this Product-PDF has been compiled with the utmost care. Liability for the correctness completeness and topicality of the information is restricted to gross negligence. Version: 2024-05-05



CFC-, halogen-, cadmium-, silicone- and lead-free, matt, low-adhesion, machine easy to process, abrasion-

Material property (jacket)	CFC-, halogen-, cadmium-, silicone- and lead-free, matt, low-adhesion, machine easy to process, abrasion- resistant, hydrolysis and microbial resistant		
Shore hardness jacket	80 ±5 A (PVC-under jacket); 85 ±5 A (PUR-jacket)		
Outer-Ø (jacket)	4.3 mm ±5%		
Color jacket	black		
chemical resistance	good resistance to oil, gasoline and chemicals		
Nominal voltage	UL 300 V AC		
Test voltage	2000 V AC		
Current load capacity	to DIN VDE 0298-4		
Temperature range (fixed)	-30+80 °C		
Temperature range (mobile)	-5+80 °C		
Bending radius (fixed)	10× outer Ø		
Bending radius (dynamic)	15× outer Ø		
No. of bending cycles (C-track)	max. 2 Mio. (25 °C)		
Travel speed (C-track)	max. 3.3 m/s		
Acceleration (C-track)	max. 5 m/s ²		

The information in this Product-PDF has been compiled with the utmost care. Liability for the correctness completeness and topicality of the information is restricted to gross negligence. Version: 2024-05-05