

M12 male 90° / M8 female 90° A-cod.

PUR 3x0.25 bk UL/CSA 5m

⚠ NOTICE ⚠ PRODUCT IS DISCONTINUED. PLEASE HAVE A LOOK AT THE ALTERNATIVE PRODUCTS.

Male 90° - female 90°

M12 - M8, 3-pole

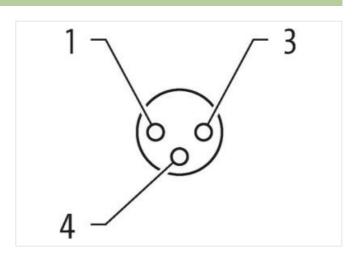
Plastic housings with good resistance against chemicals and oils.

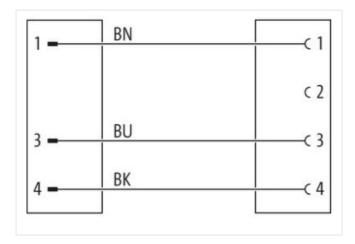
The resistance to aggressive media should be individually tested for your application. Further details on request. Further cable lengths on request.

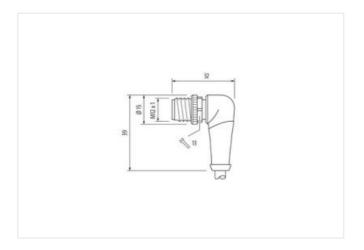
Link to Product

Illustration





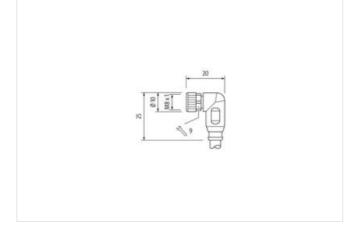






stay connected





Product may differ from Image











Cable length	5 m
Side 1	
Tightening torque	0,6 Nm
Mounting method	inserted, screwed
Family construction form	M12
Thread	M12 x 1
suitable for corrugated tube (internal Ø)	10 mm
Material	PUR
Width across flats	SW13
Degree of protection (EN IEC 60529)	IP66K, IP67
Side 2	
Tightening torque	0,4 Nm
Mounting method	inserted, screwed
Family construction form	M8
Thread	M8 x 1
suitable for corrugated tube (internal Ø)	6,5 mm
Material	PUR
Width across flats	SW9
Degree of protection (EN IEC 60529)	IP66K, IP67
Commercial data	
ECLASS-6.0	27279218
ECLASS-6.1	27279218
ECLASS-7.0	27279218
ECLASS-8.0	27279218
ECLASS-9.0	27060311
ECLASS-10.1	27060311
ECLASS-11.1	27060311
ECLASS-12.0	27060311
ETIM-5.0	EC001855
customs tariff number	85444290
GTIN	4048879158206
Packaging unit	1
EL 1 0 .	

Electrical data | Supply



stay connected

Operating voltage AC max.	50 V
Operating voltage DC max.	60 V
Operating voltage AC (UL-listed)	30 V
Operating voltage DC (UL-listed)	30 V
Current operating per contact max.	4 A
Device protection Electrical	
Additional condition protection degree	inserted, screwed
Pollution Degree	3
Rated surge voltage	1,5 kV
Material group (IEC 60664-1)	1
Mechanical data Material data	
Coating locking	Nickeled
Coating of fitting	nickel plated
Locking material	Zinc die-casting
Material screw connection	Zinc die-casting Zinc die-casting
	Ziric die-casting
Mechanical data Mounting data	
Mounting method	inserted, screwed, Shaking protection
Environmental characteristics Climatic	
Operating temperature min.	-25 °C
Operating temperature max.	85 °C
Additional condition temperature range	depending on cable quality
Conformity	
Product standard	DIN EN 61076-2-101 (M12), DIN EN 61076-2-114 (M8)
Installation Cable	
Cable identification	620
Cable Type	2
Jacket Color	black
Type of Certificate	cURus
Amount stranding	1
Stranding	3 wires twisted
Stranding wire arrangement	
	3 wires twisted
wire arrangement	3 wires twisted brown, black, blue
wire arrangement Cable weigth	3 wires twisted brown, black, blue 26,62 g/m
wire arrangement Cable weigth Material jacket	3 wires twisted brown, black, blue 26,62 g/m PUR
wire arrangement Cable weigth Material jacket Shore hardness jacket	3 wires twisted brown, black, blue 26,62 g/m PUR 85 ± 5 Shore A
wire arrangement Cable weigth Material jacket Shore hardness jacket Freedom from ingredients (jacket)	3 wires twisted brown, black, blue 26,62 g/m PUR 85 ± 5 Shore A lead-free, cadmium-free, CFC-free, silicone-free
wire arrangement Cable weigth Material jacket Shore hardness jacket Freedom from ingredients (jacket) Outer-diameter (jacket)	3 wires twisted brown, black, blue 26,62 g/m PUR 85 ± 5 Shore A lead-free, cadmium-free, CFC-free, silicone-free 4,3 mm
wire arrangement Cable weigth Material jacket Shore hardness jacket Freedom from ingredients (jacket) Outer-diameter (jacket) Tolerance outer diameter (sheath)	3 wires twisted brown, black, blue 26,62 g/m PUR 85 ± 5 Shore A lead-free, cadmium-free, CFC-free, silicone-free 4,3 mm ± 5 %
wire arrangement Cable weigth Material jacket Shore hardness jacket Freedom from ingredients (jacket) Outer-diameter (jacket) Tolerance outer diameter (sheath) Material wire insulation	3 wires twisted brown, black, blue 26,62 g/m PUR 85 ± 5 Shore A lead-free, cadmium-free, CFC-free, silicone-free 4,3 mm ± 5 % PVC
wire arrangement Cable weigth Material jacket Shore hardness jacket Freedom from ingredients (jacket) Outer-diameter (jacket) Tolerance outer diameter (sheath) Material wire insulation Amount wires	3 wires twisted brown, black, blue 26,62 g/m PUR 85 ± 5 Shore A lead-free, cadmium-free, CFC-free, silicone-free 4,3 mm ± 5 % PVC 3
wire arrangement Cable weigth Material jacket Shore hardness jacket Freedom from ingredients (jacket) Outer-diameter (jacket) Tolerance outer diameter (sheath) Material wire insulation Amount wires Outer diameter insulation	3 wires twisted brown, black, blue 26,62 g/m PUR 85 ± 5 Shore A lead-free, cadmium-free, CFC-free, silicone-free 4,3 mm ± 5 % PVC 3 1,25 mm
wire arrangement Cable weigth Material jacket Shore hardness jacket Freedom from ingredients (jacket) Outer-diameter (jacket) Tolerance outer diameter (sheath) Material wire insulation Amount wires Outer diameter insulation Outer diameter tolerance core insulation Shore hardness wire insulation Material properties wire insulation	3 wires twisted brown, black, blue 26,62 g/m PUR 85 ± 5 Shore A lead-free, cadmium-free, CFC-free, silicone-free 4,3 mm ± 5 % PVC 3 1,25 mm ± 5 %
wire arrangement Cable weigth Material jacket Shore hardness jacket Freedom from ingredients (jacket) Outer-diameter (jacket) Tolerance outer diameter (sheath) Material wire insulation Amount wires Outer diameter insulation Outer diameter tolerance core insulation Shore hardness wire insulation Material properties wire insulation Ingredient freeness wire insulation	3 wires twisted brown, black, blue 26,62 g/m PUR 85 ± 5 Shore A lead-free, cadmium-free, CFC-free, silicone-free 4,3 mm ± 5 % PVC 3 1,25 mm ± 5 % 43 ± 5 Shore D good machinability lead-free, cadmium-free, CFC-free, silicone-free
wire arrangement Cable weigth Material jacket Shore hardness jacket Freedom from ingredients (jacket) Outer-diameter (jacket) Tolerance outer diameter (sheath) Material wire insulation Amount wires Outer diameter insulation Outer diameter tolerance core insulation Shore hardness wire insulation Material properties wire insulation Ingredient freeness wire insulation Amount strands (wire)	3 wires twisted brown, black, blue 26,62 g/m PUR 85 ± 5 Shore A lead-free, cadmium-free, CFC-free, silicone-free 4,3 mm ± 5 % PVC 3 1,25 mm ± 5 % 43 ± 5 Shore D good machinability lead-free, cadmium-free, CFC-free, silicone-free 32
wire arrangement Cable weigth Material jacket Shore hardness jacket Freedom from ingredients (jacket) Outer-diameter (jacket) Tolerance outer diameter (sheath) Material wire insulation Amount wires Outer diameter insulation Outer diameter tolerance core insulation Shore hardness wire insulation Material properties wire insulation Ingredient freeness wire insulation Amount strands (wire) Diameter of single wires	3 wires twisted brown, black, blue 26,62 g/m PUR 85 ± 5 Shore A lead-free, cadmium-free, CFC-free, silicone-free 4,3 mm ± 5 % PVC 3 1,25 mm ± 5 % 43 ± 5 Shore D good machinability lead-free, cadmium-free, CFC-free, silicone-free 32 0,1 mm
wire arrangement Cable weigth Material jacket Shore hardness jacket Freedom from ingredients (jacket) Outer-diameter (jacket) Tolerance outer diameter (sheath) Material wire insulation Amount wires Outer diameter insulation Outer diameter tolerance core insulation Shore hardness wire insulation Material properties wire insulation Ingredient freeness wire insulation Amount strands (wire) Diameter of single wires Conductor crosssection (wire)	3 wires twisted brown, black, blue 26,62 g/m PUR 85 ± 5 Shore A lead-free, cadmium-free, CFC-free, silicone-free 4,3 mm ± 5 % PVC 3 1,25 mm ± 5 % 43 ± 5 Shore D good machinability lead-free, cadmium-free, CFC-free, silicone-free 32 0,1 mm 0,25 mm²
wire arrangement Cable weigth Material jacket Shore hardness jacket Freedom from ingredients (jacket) Outer-diameter (jacket) Tolerance outer diameter (sheath) Material wire insulation Amount wires Outer diameter insulation Outer diameter tolerance core insulation Shore hardness wire insulation Material properties wire insulation Ingredient freeness wire insulation Amount strands (wire) Diameter of single wires Conductor crosssection (wire) Material conductor wire	3 wires twisted brown, black, blue 26,62 g/m PUR 85 ± 5 Shore A lead-free, cadmium-free, CFC-free, silicone-free 4,3 mm ± 5 % PVC 3 1,25 mm ± 5 % 43 ± 5 Shore D good machinability lead-free, cadmium-free, CFC-free, silicone-free 32 0,1 mm 0,25 mm² Stranded copper wire, bare
wire arrangement Cable weigth Material jacket Shore hardness jacket Freedom from ingredients (jacket) Outer-diameter (jacket) Tolerance outer diameter (sheath) Material wire insulation Amount wires Outer diameter insulation Outer diameter tolerance core insulation Shore hardness wire insulation Ingredient freeness wire insulation Amount strands (wire) Diameter of single wires Conductor crosssection (wire) Material conductor wire Conductor type (wire)	3 wires twisted brown, black, blue 26,62 g/m PUR 85 ± 5 Shore A lead-free, cadmium-free, CFC-free, silicone-free 4,3 mm ± 5 % PVC 3 1,25 mm ± 5 % 43 ± 5 Shore D good machinability lead-free, cadmium-free, CFC-free, silicone-free 32 0,1 mm 0,25 mm² Stranded copper wire, bare strand class 6
wire arrangement Cable weigth Material jacket Shore hardness jacket Freedom from ingredients (jacket) Outer-diameter (jacket) Tolerance outer diameter (sheath) Material wire insulation Amount wires Outer diameter insulation Outer diameter tolerance core insulation Shore hardness wire insulation Material properties wire insulation Ingredient freeness wire insulation Amount strands (wire) Diameter of single wires Conductor crosssection (wire) Material conductor wire Conductor type (wire) Traversing distance (C-track)	3 wires twisted brown, black, blue 26,62 g/m PUR 85 ± 5 Shore A lead-free, cadmium-free, CFC-free, silicone-free 4,3 mm ± 5 % PVC 3 1,25 mm ± 5 % 43 ± 5 Shore D good machinability lead-free, cadmium-free, CFC-free, silicone-free 32 0,1 mm 0,25 mm² Stranded copper wire, bare strand class 6 5 m @ 25 °C horizontal
wire arrangement Cable weigth Material jacket Shore hardness jacket Freedom from ingredients (jacket) Outer-diameter (jacket) Tolerance outer diameter (sheath) Material wire insulation Amount wires Outer diameter insulation Outer diameter tolerance core insulation Shore hardness wire insulation Ingredient freeness wire insulation Amount strands (wire) Diameter of single wires Conductor crosssection (wire) Material conductor wire Conductor type (wire)	3 wires twisted brown, black, blue 26,62 g/m PUR 85 ± 5 Shore A lead-free, cadmium-free, CFC-free, silicone-free 4,3 mm ± 5 % PVC 3 1,25 mm ± 5 % 43 ± 5 Shore D good machinability lead-free, cadmium-free, CFC-free, silicone-free 32 0,1 mm 0,25 mm² Stranded copper wire, bare strand class 6

The information in this Product-PDF has been compiled with the utmost care. Liability for the correctness completeness and topicality of the information is restricted to gross negligence. Version: 2024-05-01



Current load capacity (standard)	to DIN VDE 0298-4
Current load capacity min. wire	4,5 A
Electrical resistance line constant wire	79 Ω/km @ 20 °C
AC withstand voltage (wire - wire)	2 kV @ 60 s
Power frequency withstand voltage (wire - jacket)	2 kV @ 60 s
Min. operating temperature (static)	-30 °C
Max. operating temperature (fixed)	80 °C
Operating temperature min. (dynamic)	-5 °C
Operating temperature max. (dynamic)	80 °C
UV resistance	DIN EN ISO 4892-2 A
Flame resistance	IEC 60332-2-2 UL 1581 § 1100 FT2 UL 1581 § 1090
chemical resistance	Good, application-related testing
Gasoline resistance	Good, application-related testing
Oil resistance	DIN EN 60811-404 Good, application-related testing
Bending radius (fixed)	10 x Outer diameter
Bending radius (dynamic)	15 x Outer diameter