

M12 male 90° / M8 female 90° A-cod.

PVC 3x0.25 gy UL/CSA 2m

Male 90° - female 90°

M12 - M8, 3-pole

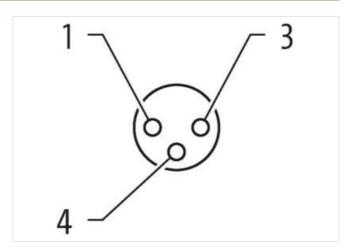
Plastic housings with good resistance against chemicals and oils.

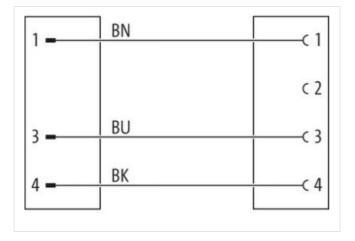
The resistance to aggressive media should be individually tested for your application. Further details on request. Further cable lengths on request.

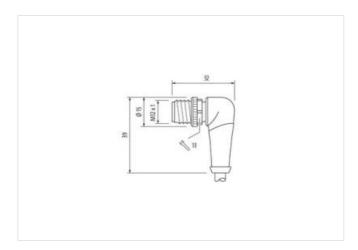
Link to Product

Illustration



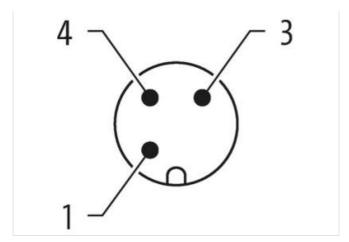








stay connected





Product may differ from Image











Side 1	
Fightening torque	0,6 Nm
Mounting method	inserted, screwed
Family construction form	M12
Fhread	M12 x 1
suitable for corrugated tube (internal Ø)	10 mm
Material	PUR
Vidth across flats	SW13
Degree of protection (EN IEC 60529)	IP66K, IP67
Side 2	
Fightening torque	0,4 Nm
Mounting method	inserted, screwed
amily construction form	M8
Thread	M8 x 1
suitable for corrugated tube (internal Ø)	6,5 mm
Material	PUR
Vidth across flats	SW9
Degree of protection (EN IEC 60529)	IP66K, IP67
Commercial data	
ECLASS-6.0	27279218
ECLASS-7.0	27279218
ECLASS-8.0	27279218
ECLASS-9.0	27060311
ECLASS-10.1	27060311
ECLASS-11.1	27060311
ECLASS-12.0	27060311
ETIM-5.0	EC001855
customs tariff number	85444290
ATIN	4048879158459
Packaging unit	1
Electrical data Supply	

The information in this Product-PDF has been compiled with the utmost care. Liability for the correctness completeness and topicality of the information is restricted to gross negligence. Version: 2024-04-27



stay connected

Operating voltage DC max. 60 V Operating voltage AG UL listed) 30 V Operating voltage AG UL visited) 30 V Operating voltage DC UL visited) 30 V Operating voltage per contact max. 4 A Pollution condition protection degree inserted, screwed Pollution Degree 3 Balled surge voltage 1,5 kV Material group (EG 6064-1) I Mechanical data Material data Machinal data	Operating voltage AC max.	50 V
Operating voltage AC (UII sieted) 30 V Current operating per contact max. 4 A Device protection Electrical Additional contains pretroined may be a provided or secure of perating per contact max. 4 A Device protection Electrical Additional contains protection degree inserted, servewed Potution Degree 3 Rated augue voltage 1,5 kW Additional contains protection degree 1,5 kW Additional contains protection degree 3 Rated augue voltage 1,5 kW Additional contains protection degree 3 Rated augue voltage 1,5 kW Additional contains Material data Locking material Material data Locking material Zinc die casting Material growe (and in Material data Locking material Zinc die casting Material serve connection Zinc die casting Material serve connection Zinc die casting Material serve connection Zinc die casting Material serve in material Material data Mounting data Mounting method Zinc die casting Material serve in method Zinc die casting Material Material Zinc die casting Material Material Zinc die casting Material Zinc die casting Zinc die casting Zinc die clorification Zinc die casting Zinc die casting Zinc die clorification Zinc die casting Zinc die casting Zinc die clorification Zinc die casting Zinc die casting Zinc die clorification Zinc die casting Zinc die casting Zinc die clorification Zinc die casting Zinc die casting Zinc die clorification Zinc die casting Zinc die casting Zinc die clorification Zinc die casting Zinc die cast	Operating voltage DC max.	60 V
Current prediction Electrical 4 A Device protection Electrical Actification condition protection degree 3 Pollution Degree 3 Rail day gay voltage 1,5 kV Mechanical data Material data Volume (EG 90064-1) I Mechanical data Material data Nokolad Contains of leviling Incide plated Locking in production Zinc die-casting Material across connection Zinc die-casting Mechanical data Mounting data Incide die across connection Zinc die-casting Mechanical data Mounting data Incide die across connection Zinc die-casting Mechanical data Mounting data Valume die across connection Zinc die-casting Mounting method Innered, screwed, Shaking protection Production of the partial protection of the partial protect		30 V
Device protection Electrical Additional condition protection degree Additional condition protection degree Pollution Degree Sared surge violage St. KV Material group (EC 60064-1)	Operating voltage DC (UL-listed)	30 V
Additional condition protection degree inserted, screwed Pollution Degree 3 Rated surge voltage 1,5 kV Material group (EC 60664-1) 1 Mechanical datal Material data Coating looking Nickeled Coating of fitting nickel plated Locking material Zino discessing Machanical datal Mounting data Inserted, screwed, Shaking protection Weether Coating of fitting Mounting method inserted, screwed, Shaking protection Weether Coating of fitting Pervisionmental characteristics Climatic Inserted, screwed, Shaking protection Pervisionmental characteristics Climatic Inserted, screwed, Shaking protection Pervision geneparature min. 25 °C Operating temperature max. 85 °C Additional condition interporature rare good pending on cable quality Protect the connectors by suitable measures from mechanical loads, e.g. by the usage of cable files. Note on banding radiu Attention: Closerver the permissible bending radii when laying cables, as the IP protection class can be analyzed by excessive bending torces. Conformity Product standard DIN EN 61076 2-101 (M12), DIN EN 61076 2-114 (M8) Institution Cable Cable identifi		4 A
Falted surge voltage 1,5 kV Rated surge voltage 1,5 kV Material group (EC 60664-1) 1 Mechanical data Material data Coating offining nickel plated Locking material Zinc die casting Material screw connection Zinc die zinc Zinc die casting Material screw connection Zinc die zinc Zinc Zinc Zinc Zinc Zinc Zinc Zinc Z	Device protection Electrical	
Rate of surge voltage 1,5 kV Material group (IEC 80684-1) 1 Mechanical datal Material data Mickeland Coating locking Nickeland Coating of fitting nickel plated Locking material Zinc die-casting Mechanical datal Mounting data Mounting method Environmental characteristics (Climatio Coperating temperature max Operating temperature max 25 °C Additional condition temperature range depending on cable quality Important installation notes Protect the connectors by suitable measures from mechanical loads, e.g. by the usage of cable ites. Note on strain relief Protect the connectors by suitable measures from mechanical loads, e.g. by the usage of cable ites. Note on brading radius Attention: Observe the permissible bending radii when laying cables, as the IP protection dass can be endangered by excessive bending forces. Conformity Protect The connectors by suitable measures from mechanical loads, e.g. by the usage of cable ites. Locket Color Protect The connectors by suitable measures from mechanical loads, e.g. by the usage of cable ites. Locket Color Protect The connectors by suitable measures from mechanical loads, e.g. by the usage of cable ites. Locket Color <td>Additional condition protection degree</td> <td>inserted, screwed</td>	Additional condition protection degree	inserted, screwed
Material group (IEC 80864 1) I Mechanical data (Material data Michaed Coating of fitting nickel plated Locking material Zinc die-casting Material screw connection Zinc die-casting Mechanical data (Mounting data) inserted, screwed, Shaking protection Environmental characteristics (Climate) Coperating temperature min. Operating temperature min. -25 °C Operating temperature max. 85 °C Additional condition temperature range depending on cable quality Important installation notes Protect the connectors by suitable measures from mechanical loads, e.g. by the usage of cable ties. Note on strain relief Protect the connectors by suitable measures from mechanical loads, e.g. by the usage of cable ties. Attention: Observe the permissible bending radii when laying cables, as the IP protection class can be endangered by excessive bending forces. Conformity Product standard Din EN 61076-2-101 (M12), DIN EN 61076-2-114 (M8) Installation Cable 210 Cable identification Cable 210 Cable (dentification Cable 210 Type of Certificate Cable weight 25.72 pin Amount str	Pollution Degree	3
Mechanical data Material data Mickeled Coating of Ritting nickel plated Code Coating of Ritting nickel plated Code Coating of Ritting Coating of Ritting Coating of Ritting Coating	Rated surge voltage	1,5 kV
Coating locking Nickeled Coating of fitting nickel pated Coding material Zinc dis-casting Mechanical catal Mounting data Mounting method Mounting method Inserted, screwed, Shaking protection Environmental characteristics Climatic Commander of the Commander of	Material group (IEC 60664-1)	
Coating of fitting nickel plated Locking material Zinc die casting Material serve vonnection Zinc die casting Mechanical data Mounting data Mounting method inserted, screwed, Shaking protection Environmental characteristics Climatic Coperating temperature min. 2.5° °C Operating temperature min. 2.5° °C Coperating temperature max. 85° °C Additional condition temperature range depending on cable quality Total part of the connectors by suitable measures from mechanical loads, e.g. by the usage of cable ites. Note on strain relef Protect the connectors by suitable measures from mechanical loads, e.g. by the usage of cable ites. Note on bending radius Attention: Observe the permissible bending radii when laying cables, as the IP protection class can be endangered by excessive bending forces. Conformity Product standard DIN EN 61076-2-101 (M12), DIN EN 61076-2-114 (M8) Installation (Cable Standard 210 Cable identification 210 20 Cable identification 210 20 Cable identification 210 20 Cable identification 120 120 Installation (Mechanical data Material data	
Locking material Zinc die-casting Material screw connection Zinc die-casting Mechanical data Mounting data Mounting method Inserted, screwed, Shaking protection Environmental characteristics Climatic Operating temperature min. 25 °C Operating temperature max. 85 °C Additional condition temperature range depending on cable quality Important installation notes Note on strain relief Protect the connectors by suitable measures from mechanical loads, e.g. by the usage of cable ities. Note on bending radius Attention: Cosserve the permissible bending radii when laying cables, as the IP protection class can be orderagened by excessive bending forces. Conformity Installation Cable Cab	Coating locking	Nickeled
Material screw connection Zinc die casting Mechanical data Mounting method Inserted, screwed, Shaking protection Environmental characteristics Climatic Coperating temperature min. 25 °C Operating temperature max. 85 °C Additional condition temperature max. 85 °C Additional condition temperature max. 85 °C Volument installation notes Viviant on strain relief Protect the connectors by suitable measures from mechanical loads, e.g. by the usage of cable lies. Note on strain relief Protect the connectors by suitable measures from mechanical loads, e.g. by the usage of cable lies. Attention: Observe the permissible bending radii when laying cables, as the IP protection class can be endangered by excessive bending forces. Conformity Product standard DIN En 61076-2-101 (M12), DIN En 61076-2-114 (M8) Installation Cable 20 Cable identification 210 Cable of Type 1 Jacket Color gray Type of Certificate cURUs Amount stranding 1 Stranding 3 wires twisted Wire arrangement brown, Dlack, blue Cable weight 29,37 g/	Coating of fitting	nickel plated
Mechanical data Mounting method inserted, screwed, Shaking protection Environmental characteristics Climatic Operating temperature min. -25 °C Operating temperature man. 85 °C Additional condition temperature range depending on cable quality Important installation notes Protect the connectors by suitable measures from mechanical loads, e.g. by the usage of cable ties. Note on strain relief Protect the connectors by suitable measures from mechanical loads, e.g. by the usage of cable ties. Note on strain relief Protect the connectors by suitable measures from mechanical loads, e.g. by the usage of cable ties. Note on strain relief Protect the connectors by suitable measures from mechanical loads, e.g. by the usage of cable ties. Note on strain relief Protect the connectors by suitable measures from mechanical loads, e.g. by the usage of cable ties. Note on strain relief Protect the connectors by suitable measures from mechanical loads, e.g. by the usage of cable ties. Attention: Observe the permissible bending radii when laying cables, as the IP protection class can be endangered by excessive bending forces. Conformity Attention: Observe the permissible bending radii when laying cables, as the IP protection class can be endangered by excessive bending forces. Cable cidentification 210 Attention: Observe the per	Locking material	Zinc die-casting
Mounting method inserted, screwed, Shaking protection Privionmental characteristics Climatic Operating temperature min. 25 °C Additional condition temperature range depending on cable quality Important installation notes Note on strain relief Protect the connectors by suitable measures from mechanical loads, e.g., by the usage of cable ties. Note on bending radius Attention: Observe the permissible bending radii when laying cables, as the IP protection class can be endangered by excessive bending forces. Conformity Product standard Din Note 61076-2-101 (M12), DIN EN 61076-2-114 (M8) Installation Cable C	Material screw connection	Zinc die-casting
Environmental characteristics Climatic Operating temperature min.	Mechanical data Mounting data	
Operating temperature min. -25 °C Operating temperature max. 85 °C Additional condition temperature max. 85 °C Additional condition temperature range Important installation notes Note on strain relief Protect the connectors by suitable measures from mechanical loads, e.g. by the usage of cable ties. Attention: Observe the permissible bending radii when laying cables, as the IP protection class can be endangered by excessive bending forces. Conformity Product standard DIN EN 61076-2-101 (M12), DIN EN 61076-2-114 (M8) Installation Cable Cable identification 210 Cable Type 1 Jacket Color gray Type of Certificate Amount stranding 1 Stranding 3 wires twisted wire arrangement brown, black, blue Cable weigh 29,37 g/m Material jacket PVC Shore hardness jacket PVC Shore hardness jacket PVC Shore hardness jacket PVC Shore identer (jacket) 4,5 mm Tolerance outer diameter (sheath) ± 5 % Material wire insulation PVC Amount wires 3 Outer diameter (solaron core insulation 1,25 mm Outer diameter (solaron core insulation Atterial wire insulation 1,25 mm Outer diameter (solaron core insulation Atterial properties wire insulation Material prope	Mounting method	inserted, screwed, Shaking protection
Operating temperature max. 85 °C Additional condition temperature range depending on cable quality Important installation notes Note on strain relief Protect the connectors by suitable measures from mechanical loads, e.g. by the usage of cable ties. Attention: Observe the permissible bending radii when laying cables, as the IP protection class can be endangered by excessive bending forces. Conformity Product standard DIN EN 61076-2-101 (M12), DIN EN 61076-2-114 (M8) Installation Cable Cable identification 210 Cable Type 1 Jacket Color gray Type of Certificate cURlus Amount stranding 1 Stranding 3 wires twisted wire arrangement brown, black, blue Cable weight 29,37 g/m Material jacket PVC Shore hardness jacket PVC Shore hardness jacket 85 ± 5 Shore A Freedom from ingredients (jacket) lead-free, cadmium-free, CFC-free, silicone-free Outer-diameter (jacket) ± 5% Material wire insulation PVC Amount wire insulation 1,25 mm Outer diameter tolerance core insulation good machinability ingredient service insulation good machinability ingredient freeness wire insulation lead-free, cadmium-free, CFC-free, silicone-free Amount wires 3 Outer diameter tolerance core insulation good machinability ingredient freeness wire insulation lead-free, cadmium-free, CFC-free, silicone-free Amount strands (wire) 14 Diameter of single wires 0,15 mm Conductor crosssection (wire) 0,25 mm²	Environmental characteristics Climatic	
Additional condition temperature range depending on cable quality Important installation notes Note on strain relief Protect the connectors by suitable measures from mechanical loads, e.g., by the usage of cable ties. Note on bending radius Attention: Observe the permissible bending radii when laying cables, as the IP protection class can be endangered by excessive bending forces. Conformity Product standard DIN EN 61076-2-101 (M12), DIN EN 61076-2-114 (M8) Installation Cable Cable identification 210	Operating temperature min.	-25 °C
Important installation notes Note on strain relief Protect the connectors by suitable measures from mechanical loads, e.g. by the usage of cable ties. Note on bending radius Attention: Observe the permissible bending radii when laying cables, as the IP protection class can be endangered by excessive bending forces. Conformity Product standard DIN EN 61076-2-101 (M12), DIN EN 61076-2-114 (M8) Installation Cable Cable dentification 210 Cable Type 1 Jacket Color gray Type of Certificate cURus Amount stranding 1 Stranding 3 wires twisted wire arrangement brown, black, blue Cable weigth 29,37 g/m Material jacket PVC Shore hardness jacket 85 ± 5 Shore A Freedom from ingredients (jacket) lead-free, cadmium-free, CFC-free, silicone-free Outer-diameter (jacket) 4,5 mm Tolerance outer diameter (seath) ± 5 % Material wire insulation 1,25 mm Outer diameter insulation 4,5 ± 5 Shore D Material properties wire insulation <t< td=""><td>Operating temperature max.</td><td>85 °C</td></t<>	Operating temperature max.	85 °C
Note on strain relief Protect the connectors by suitable measures from mechanical loads, e.g. by the usage of cable ties. Note on bending radius Attention: Observe the permissible bending radii when laying cables, as the IP protection class can be endangered by excessive bending forces. Conformity Product standard DIN EN 61076-2-101 (M12), DIN EN 61076-2-114 (M8) Installation Cable Cable identification 210 Cable Type 1 Jacket Color gray Type of Certificate cURus Amount stranding 1 Stranding 3 wires twisted wire arrangement brown, black, blue Cable weight 29,37 g/m Material jacket PVC Shore hardness jacket 85 ± 5 Shore A Freedom from ingredients (jacket) lead-free, cadmium-free, CFC-free, silicone-free Outer-diameter (sheath) ± 5 % Material wire insulation PVC Amount wires 3 Outer diameter isulation 1,25 mm Outer diameter isulation 45 ± 5 Shore D Material properties wire insulation good machinability Ingredient freeness wire insulation lead-free, cadmium-free, CFC-free, silicone-free Amount strands (wire) 1,4 Diameter of single wires 0,15 mm Conductor crosssection (wire) 0,25 mm ²	Additional condition temperature range	depending on cable quality
Attention: Observe the permissible bending radii when laying cables, as the IP protection class can be endangered by excessive bending forces. Contormity Product standard DIN EN 61076-2-101 (M12), DIN EN 61076-2-114 (M8) Installation Cable Cable identification 210 Cable Type 1 Jacket Color gray Type of Certificate cURus Amount stranding 1 Stranding 3 wires twisted wire arrangement brown, black, blue Cable weigth 29,37 g/m Material jacket PVC Shore hardness jacket 85 ± S S hore A Freedom from ingredients (jacket) lead-free, cadmium-free, CFC-free, silicone-free Outer-diameter (jacket) ± 5 % Material wire insulation PVC Amount wires 3 Outer diameter (sheath) ± 5 % Material wire insulation 1,25 mm Outer diameter tolerance core insulation 45 ± 5 S hore D Material properties wire insulation lead-free, cadmium-free, CFC-free, silicone-free Amount strands (wire) 1,45 mm Outer diameter tolerance core insulation good machinability Ingredient freeness wire insulation lead-free, cadmium-free, CFC-free, silicone-free Amount strands (wire) 0,15 mm Conductor crosssection (wire) 0,25 mm²	Important installation notes	
endangered by excessive bending forces: Product standard DIN EN 61076-2-101 (M12), DIN EN 61076-2-114 (M8) Installation Cable Cable Identification 210 Cable Type 1 Jacket Color gray Type of Certificate cURsus Amount stranding 1 Stranding 3 wires twisted wire arrangement brown, black, blue Cable weigth 29,37 g/m Material jacket PVC Shore hardness jacket 85 s Shore A Freedom from ingredients (jacket) 4,5 mm Tolerance outer diameter (sheath) ± 5 % Material wire insulation PVC Amount wires 3 Outer diameter insulation 45 ± 5 Shore D Material properties wire insulation good machinability Ingredient freeness wire insulation lead-free, cadmium-free, CFC-free, silicone-free Amount strands (wire) 14 Diameter of single wires 0,15 mm Conductor crosssection (wire) 0,25 mm² Conductor crosssection (wire) 0,25 mm²	Note on strain relief	Protect the connectors by suitable measures from mechanical loads, e.g. by the usage of cable ties.
Product standard DIN EN 61076-2-101 (M12), DIN EN 61076-2-114 (M8) Installation Cable Cable identification 210 Cable Type 1 Jacket Color gray Type of Certificate cURus Amount stranding 1 Stranding 3 wires twisted wire arrangement brown, black, blue Cable weigth 29,37 g/m Material jacket PVC Shore hardness jacket 85 ± 5 Shore A Freedom from ingredients (jacket) lead-free, cadmium-free, CFC-free, silicone-free Outer-diameter (jacket) 4,5 mm Tolerance outer diameter (sheath) ± 5 % Material wire insulation PVC Amount wires 3 Outer diameter insulation 1,25 mm Outer diameter tolerance core insulation ± 5 % Shore hardness wire insulation 45 ± 5 Shore D Material properties wire insulation 45 ± 5 Shore D Material ja properties wire insulation lead-free, cadmium-free, CFC-free, silicone-free Amount strands (wire) 14 D	Note on bending radius	
Product standard DIN EN 61076-2-101 (M12), DIN EN 61076-2-114 (M8) Installation Cable Cable identification 210 Cable Type 1 Jacket Color gray Type of Certificate cURus Amount stranding 1 Stranding 3 wires twisted wire arrangement brown, black, blue Cable weigth 29,37 g/m Material jacket PVC Shore hardness jacket 85 ± 5 Shore A Freedom from ingredients (jacket) lead-free, cadmium-free, CFC-free, silicone-free Outer-diameter (jacket) 4,5 mm Tolerance outer diameter (sheath) ± 5 % Material wire insulation PVC Amount wires 3 Outer diameter insulation 1,25 mm Outer diameter tolerance core insulation ± 5 % Shore hardness wire insulation 45 ± 5 Shore D Material properties wire insulation 45 ± 5 Shore D Material ja properties wire insulation lead-free, cadmium-free, CFC-free, silicone-free Amount strands (wire) 14 D	Conformity	
Cable identification 210 Cable Type 1 Jacket Color gray Type of Certificate cURus Amount stranding 1 Stranding 3 wires twisted wire arrangement brown, black, blue Cable weigth 29,37 g/m Material jacket PVC Shore hardness jacket 85 ± 5 Shore A Freedom from ingredients (jacket) lead-free, cadmium-free, CFC-free, silicone-free Outer-diameter (jacket) 4,5 mm Tolerance outer diameter (sheath) ± 5 % Material wire insulation PVC Amount wires 3 Outer diameter insulation 1,25 mm Outer diameter tolerance core insulation ± 5 % Shore hardness wire insulation 45 ± 5 Shore D Material properties wire insulation good machinability Ingredient freeness wire insulation lead-free, cadmium-free, CFC-free, silicone-free Amount strands (wire) 14 Diameter of single wires 0,15 mm Conductor crosssection (wire) 0,25 mm²		DIN EN 61076-2-101 (M12), DIN EN 61076-2-114 (M8)
Cable Type 1 Jacket Color gray Type of Certificate cURus Amount stranding 1 Stranding 3 wires twisted wire arrangement brown, black, blue Cable weigth 29,37 g/m Material jacket PVC Shore hardness jacket 85 ± 5 Shore A Freedom from ingredients (jacket) lead-free, cadmium-free, CFC-free, silicone-free Outer-diameter (jacket) 4,5 mm Tolerance outer diameter (sheath) ± 5 % Material wire insulation PVC Amount wires 3 Outer diameter insulation 1,25 mm Outer diameter tolerance core insulation ± 5 % Shore hardness wire insulation 45 ± 5 Shore D Material properties wire insulation good machinability Ingredient freeness wire insulation lead-free, cadmium-free, CFC-free, silicone-free Amount strands (wire) 14 Diameter of single wires 0,15 mm Conductor crosssection (wire) 0,25 mm²	Installation Cable	
Jacket Color gray Type of Certificate cURus Amount stranding 1 Stranding 3 wires twisted wire arrangement brown, black, blue Cable weigth 29,37 g/m Material jacket PVC Shore hardness jacket 85 ± 5 Shore A Freedom from ingredients (jacket) lead-free, cadmium-free, CFC-free, silicone-free Outer-diameter (jacket) 4,5 mm Tolerance outer diameter (sheath) ± 5 % Material wire insulation PVC Amount wires 3 Outer diameter tolerance core insulation ± 5 % Shore hardness wire insulation ± 5 % Shore hardness wire insulation 45 ± 5 Shore D Material properties wire insulation good machinability Ingredient freeness wire insulation lead-free, cadmium-free, CFC-free, silicone-free Amount strands (wire) 14 Diameter of single wires 0,15 mm Conductor crosssection (wire) 0,25 mm²	Cable identification	210
Jacket Color gray Type of Certificate cURus Amount stranding 1 Stranding 3 wires twisted wire arrangement brown, black, blue Cable weigth 29,37 g/m Material jacket PVC Shore hardness jacket 85 ± 5 Shore A Freedom from ingredients (jacket) lead-free, cadmium-free, CFC-free, silicone-free Outer-diameter (jacket) 4,5 mm Tolerance outer diameter (sheath) ± 5 % Material wire insulation PVC Amount wires 3 Outer diameter tolerance core insulation ± 5 % Shore hardness wire insulation ± 5 % Shore hardness wire insulation 45 ± 5 Shore D Material properties wire insulation good machinability Ingredient freeness wire insulation lead-free, cadmium-free, CFC-free, silicone-free Amount strands (wire) 14 Diameter of single wires 0,15 mm Conductor crosssection (wire) 0,25 mm²	Cable Type	1
Type of Certificate cURus Amount stranding 1 Stranding 3 wires twisted wire arrangement brown, black, blue Cable weigth 29,37 g/m Material jacket PVC Shore hardness jacket 85 ± 5 Shore A Freedom from ingredients (jacket) lead-free, cadmium-free, CFC-free, silicone-free Outer-diameter (jacket) 4,5 mm Tolerance outer diameter (sheath) ± 5 % Material wire insulation PVC Amount wires 3 Outer diameter tolerance core insulation 1,25 mm Outer diameter tolerance core insulation 45 ± 5 Shore D Material properties wire insulation good machinability Ingredient freeness wire insulation lead-free, cadmium-free, CFC-free, silicone-free Amount strands (wire) 14 Diameter of single wires 0,15 mm Conductor crosssection (wire) 0,25 mm²	•	gray
Stranding 3 wires twisted wire arrangement brown, black, blue Cable weigth 29,37 g/m Material jacket PVC Shore hardness jacket 85 ± 5 Shore A Freedom from ingredients (jacket) lead-free, cadmium-free, CFC-free, silicone-free Outer-diameter (jacket) 4,5 mm Tolerance outer diameter (sheath) ± 5 % Material wire insulation PVC Amount wires 3 Outer diameter insulation 1,25 mm Outer diameter tolerance core insulation ± 5 % Shore hardness wire insulation 45 ± 5 Shore D Material properties wire insulation good machinability Ingredient freeness wire insulation lead-free, cadmium-free, CFC-free, silicone-free Amount strands (wire) 14 Diameter of single wires 0,15 mm Conductor crosssection (wire) 0,25 mm²	Type of Certificate	cURus
wire arrangement brown, black, blue Cable weigth 29,37 g/m Material jacket PVC Shore hardness jacket 85 ± 5 Shore A Freedom from ingredients (jacket) lead-free, cadmium-free, CFC-free, silicone-free Outer-diameter (jacket) 4,5 mm Tolerance outer diameter (sheath) ± 5 % Material wire insulation PVC Amount wires 3 Outer diameter insulation 1,25 mm Outer diameter tolerance core insulation ± 5 % Shore hardness wire insulation 45 ± 5 Shore D Material properties wire insulation good machinability Ingredient freeness wire insulation lead-free, cadmium-free, CFC-free, silicone-free Amount strands (wire) 14 Diameter of single wires 0,15 mm Conductor crosssection (wire) 0,25 mm²	Amount stranding	1
Cable weigth 29,37 g/m Material jacket PVC Shore hardness jacket 85 ± 5 Shore A Freedom from ingredients (jacket) lead-free, cadmium-free, CFC-free, silicone-free Outer-diameter (jacket) 4,5 mm Tolerance outer diameter (sheath) ± 5 % Material wire insulation PVC Amount wires 3 Outer diameter insulation 1,25 mm Outer diameter tolerance core insulation ± 5 % Shore hardness wire insulation 45 ± 5 Shore D Material properties wire insulation good machinability Ingredient freeness wire insulation lead-free, cadmium-free, CFC-free, silicone-free Amount strands (wire) 14 Diameter of single wires 0,15 mm Conductor crosssection (wire) 0,25 mm²	Stranding	3 wires twisted
Material jacket PVC Shore hardness jacket 85 ± 5 Shore A Freedom from ingredients (jacket) lead-free, cadmium-free, CFC-free, silicone-free Outer-diameter (jacket) 4,5 mm Tolerance outer diameter (sheath) ± 5 % Material wire insulation PVC Amount wires 3 Outer diameter insulation 1,25 mm Outer diameter tolerance core insulation ± 5 % Shore hardness wire insulation 45 ± 5 Shore D Material properties wire insulation good machinability Ingredient freeness wire insulation lead-free, cadmium-free, CFC-free, silicone-free Amount strands (wire) 14 Diameter of single wires 0,15 mm Conductor crosssection (wire) 0,25 mm²	wire arrangement	brown, black, blue
Shore hardness jacket 85 ± 5 Shore A Freedom from ingredients (jacket) lead-free, cadmium-free, CFC-free, silicone-free Outer-diameter (jacket) 4,5 mm Tolerance outer diameter (sheath) ± 5 % Material wire insulation PVC Amount wires 3 Outer diameter insulation 1,25 mm Outer diameter tolerance core insulation ± 5 % Shore hardness wire insulation 45 ± 5 Shore D Material properties wire insulation good machinability Ingredient freeness wire insulation lead-free, cadmium-free, CFC-free, silicone-free Amount strands (wire) 14 Diameter of single wires 0,15 mm Conductor crosssection (wire) 0,25 mm²	Cable weigth	29,37 g/m
Freedom from ingredients (jacket) Outer-diameter (jacket) 4,5 mm Tolerance outer diameter (sheath) ± 5 % Material wire insulation PVC Amount wires 3 Outer diameter insulation 1,25 mm Outer diameter tolerance core insulation 5 % Shore hardness wire insulation Material properties wire insulation 45 ± 5 Shore D Material properties wire insulation Material properties wire insulation Ingredient freeness wire insulation Ingredient freeness wire insulation Amount strands (wire) 14 Diameter of single wires 0,15 mm Conductor crosssection (wire) 0,25 mm²	Material jacket	PVC
Outer-diameter (jacket) 4,5 mm Tolerance outer diameter (sheath) ± 5 % Material wire insulation PVC Amount wires 3 Outer diameter insulation 1,25 mm Outer diameter tolerance core insulation ± 5 % Shore hardness wire insulation 45 ± 5 Shore D Material properties wire insulation good machinability Ingredient freeness wire insulation lead-free, cadmium-free, CFC-free, silicone-free Amount strands (wire) 14 Diameter of single wires 0,15 mm Conductor crosssection (wire) 0,25 mm²	Shore hardness jacket	85 ± 5 Shore A
Tolerance outer diameter (sheath) ± 5 % Material wire insulation PVC Amount wires 3 Outer diameter insulation 1,25 mm Outer diameter tolerance core insulation ± 5 % Shore hardness wire insulation 45 ± 5 Shore D Material properties wire insulation good machinability Ingredient freeness wire insulation lead-free, cadmium-free, CFC-free, silicone-free Amount strands (wire) 14 Diameter of single wires 0,15 mm Conductor crosssection (wire) 0,25 mm²	Freedom from ingredients (jacket)	lead-free, cadmium-free, CFC-free, silicone-free
Material wire insulation PVC Amount wires 3 Outer diameter insulation 1,25 mm Outer diameter tolerance core insulation ± 5 % Shore hardness wire insulation 45 ± 5 Shore D Material properties wire insulation good machinability Ingredient freeness wire insulation lead-free, cadmium-free, CFC-free, silicone-free Amount strands (wire) 14 Diameter of single wires 0,15 mm Conductor crosssection (wire) 0,25 mm²	Outer-diameter (jacket)	4,5 mm
Amount wires 3 Outer diameter insulation 1,25 mm Outer diameter tolerance core insulation ± 5 % Shore hardness wire insulation 45 ± 5 Shore D Material properties wire insulation good machinability Ingredient freeness wire insulation lead-free, cadmium-free, CFC-free, silicone-free Amount strands (wire) 14 Diameter of single wires 0,15 mm Conductor crosssection (wire) 0,25 mm²	Tolerance outer diameter (sheath)	± 5 %
Outer diameter insulation 1,25 mm Outer diameter tolerance core insulation ± 5 % Shore hardness wire insulation 45 ± 5 Shore D Material properties wire insulation good machinability Ingredient freeness wire insulation lead-free, cadmium-free, CFC-free, silicone-free Amount strands (wire) 14 Diameter of single wires 0,15 mm Conductor crosssection (wire) 0,25 mm²	Material wire insulation	PVC
Outer diameter tolerance core insulation ± 5 % Shore hardness wire insulation 45 ± 5 Shore D Material properties wire insulation good machinability Ingredient freeness wire insulation lead-free, cadmium-free, CFC-free, silicone-free Amount strands (wire) 14 Diameter of single wires 0,15 mm Conductor crosssection (wire) 0,25 mm²	Amount wires	3
Shore hardness wire insulation 45 ± 5 Shore D Material properties wire insulation good machinability Ingredient freeness wire insulation lead-free, cadmium-free, CFC-free, silicone-free Amount strands (wire) 14 Diameter of single wires 0,15 mm Conductor crosssection (wire) 0,25 mm²	Outer diameter insulation	1,25 mm
Material properties wire insulation good machinability Ingredient freeness wire insulation lead-free, cadmium-free, CFC-free, silicone-free Amount strands (wire) 14 Diameter of single wires 0,15 mm Conductor crosssection (wire) 0,25 mm²	Outer diameter tolerance core insulation	±5%
Ingredient freeness wire insulation lead-free, cadmium-free, CFC-free, silicone-free Amount strands (wire) 14 Diameter of single wires 0,15 mm Conductor crosssection (wire) 0,25 mm²	Shore hardness wire insulation	45 ± 5 Shore D
Amount strands (wire) 14 Diameter of single wires 0,15 mm Conductor crosssection (wire) 0,25 mm²	Material properties wire insulation	good machinability
Diameter of single wires 0,15 mm Conductor crosssection (wire) 0,25 mm ²	Ingredient freeness wire insulation	lead-free, cadmium-free, CFC-free, silicone-free
Conductor crosssection (wire) 0,25 mm ²	Amount strands (wire)	14
	Diameter of single wires	0,15 mm
Material conductor wire Stranded copper wire, bare	Conductor crosssection (wire)	0,25 mm ²
TOPPE - WITH T		

The information in this Product-PDF has been compiled with the utmost care. Liability for the correctness completeness and topicality of the information is restricted to gross negligence. Version: 2024-04-27



Conductor type (wire)	Strand class 5
Current load capacity (standard)	to DIN VDE 0298-4
Current load capacity min. wire	4,5 A
Electrical resistance line constant wire	79 Ω/km @ 20 °C
Nominal voltage power AC max.	300 V
Power frequency withstand voltage power (wire - jacket)	2 kV @ 60 s
AC withstand voltage power (wire - wire)	2 kV @ 60 s
Min. operating temperature (static)	-30 °C
Max. operating temperature (fixed)	80 °C
Operating temperature min. (dynamic)	-5 °C
Operating temperature max. (dynamic)	80 °C
Flame resistance	UL 1581 § 1100 FT2 UL 1581 § 1090 IEC 60332-2-2
chemical resistance	Good, application-related testing
Gasoline resistance	Good, application-related testing
Oil resistance	DIN EN 60811-404 Good, application-related testing
Bending radius (fixed)	5 x Outer diameter
Bending radius (dynamic)	10 x Outer diameter