

M12 male 90° / M8 female 90° A-cod.

PUR 3x0.25 ye UL/CSA+drag ch. 2.5m

Male 90° - female 90°


M12 - M8, 3-pole

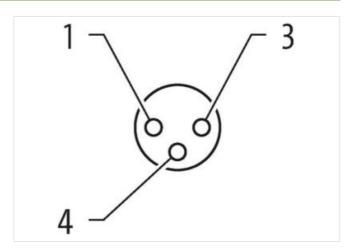
Plastic housings with good resistance against chemicals and oils.

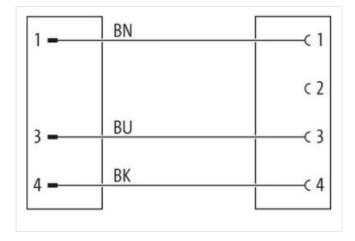
The resistance to aggressive media should be individually tested for your application. Further details on request. Further cable lengths on request.

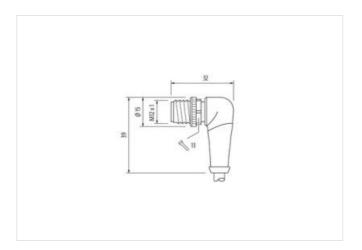
Link to Product

Illustration



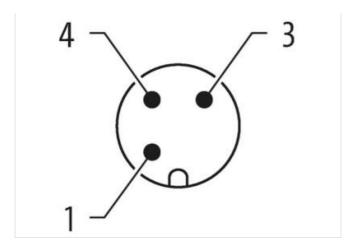








stay connected





Product may differ from Image











Cable length	2,5 m
Side 1	
Tightening torque	0,6 Nm
Mounting method	inserted, screwed
Family construction form	M12
Thread	M12 x 1
suitable for corrugated tube (internal Ø)	10 mm
Material	PUR
Width across flats	SW13
Degree of protection (EN IEC 60529)	IP66K, IP67
Side 2	
Tightening torque	0,4 Nm
Mounting method	inserted, screwed
Family construction form	M8
Thread	M8 x 1
suitable for corrugated tube (internal Ø)	6,5 mm
Material	PUR
Width across flats	SW9
Degree of protection (EN IEC 60529)	IP66K, IP67
Commercial data	
ECLASS-6.0	27279218
ECLASS-7.0	27279218
ECLASS-8.0	27279218
ECLASS-9.0	27060311
ECLASS-10.1	27060311
ECLASS-11.1	27060311
ECLASS-12.0	27060311
ETIM-5.0	EC001855
customs tariff number	85444290
GTIN	4048879158527
Packaging unit	1
Electrical data Supply	

The information in this Product-PDF has been compiled with the utmost care. Liability for the correctness completeness and topicality of the information is restricted to gross negligence. Version: 2024-04-28



stay connected

Current operating per contact max. 4 A Device projection Electrical Additional condition protection degree inserted, screwed Pollution Degree 3 Rated surge voltage 1,5 kV Mechanical distal Material datal ***Contagn (p. Colling (p.	Operating voltage AC max.	50 V
Operating per contact max. 4 A Powier operating per contact max. 4 A Additional condition protection (Electrical) Incented, screwed Pollution Degree 1,5 kV Additional group (IEC 50094-1) 1 Goating Inciving Nicklated Coating Inciving nicklated Goating Inciving Nicklated Coating of Inting nicklated Coating of Inting nicklated Coating of Inting nicklated Coating of Inting nicklated More and Inting Zinc de-casting Muterial screw commodion Zinc de-casting Muterial screw commodion Zinc de-casting Muterial screw commodion Since Casting Muterial screw commodion Zinc de-casting Muterial screw commodion Since Casting Protect the commodion of the perature range Bit Post Commoditive Important installation notes Protect the commodion is ye suitable measures from mechanical loads, e.g. by the usage of cable tess. Note on sharin of installation of the perature range Protect the commodion is ye suitable measures from mechanical loads, e.g. by the c	Operating voltage DC max.	60 V
Operating per contact max. 4 A Powier operating per contact max. 4 A Additional condition protection (Electrical) Incented, screwed Pollution Degree 1,5 kV Additional group (IEC 50094-1) 1 Goating Inciving Nicklated Coating Inciving nicklated Goating Inciving Nicklated Coating of Inting nicklated Coating of Inting nicklated Coating of Inting nicklated Coating of Inting nicklated More and Inting Zinc de-casting Muterial screw commodion Zinc de-casting Muterial screw commodion Zinc de-casting Muterial screw commodion Since Casting Muterial screw commodion Zinc de-casting Muterial screw commodion Since Casting Protect the commodion of the perature range Bit Post Commoditive Important installation notes Protect the commodion is ye suitable measures from mechanical loads, e.g. by the usage of cable tess. Note on sharin of installation of the perature range Protect the commodion is ye suitable measures from mechanical loads, e.g. by the c	Operating voltage AC (UL-listed)	30 V
Device protection Electrical Additional protection degree 1 inserted, screwed Pallusion Degree 3 Rated surge voltage 1,5 kV Material group (EC 90064-1) 1 Michanizal folial Methal data Webball of Methal data Coating footing Nickeled Coating of filting nickeled Coating of filting 2 nickeled Coating of filting 2 nickeled Coating of filting 2 nickeled Mounting method 2 nic de-casting Machanizal data Mounting data 2 nic de-casting Mechanizal data Mounting data 2 nickeled Environmental Characteristics Climate Protect the connectors by saltable measures from mechanizal loads, e.g. by the usage of cable letes. Perating temperature max 85 °C Additional condition temperature max 85 °C Note on sharing radius Protect the connectors by suitable measures from mechanical loads, e.g. by the usage of cable letes. Note on sharing relial Protect the connectors by suitable measures from mechanical loads, e.g. by the usage of cable letes. Note on sharing relial Protect the connectors by suitable measures from mechanical loads, e.g.	Operating voltage DC (UL-listed)	30 V
Additional condition protection degree inserted, screwed Pollution Degree 3 Alatidad surge voltage 1,5 NV Mechanical data (Mindral data) 1 Coating locking Nickeled Coating of fitting nickel plated Locking material 2m die-casting Mechanical data (Munting data) 2m die-casting Mechanical data (Munting data) Inserted, screwed, Shaking protection Environmental characteristics Climatic Inserted, screwed, Shaking protection Environmental theracteristics Climatic Commander (Mindral of Mindral of	Current operating per contact max.	4 A
Additional condition protection degree inserted, screwed Pollution Degree 3 Alatidad surge voltage 1,5 NV Mechanical data (Mindral data) 1 Coating locking Nickeled Coating of fitting nickel plated Locking material 2m die-casting Mechanical data (Munting data) 2m die-casting Mechanical data (Munting data) Inserted, screwed, Shaking protection Environmental characteristics Climatic Inserted, screwed, Shaking protection Environmental theracteristics Climatic Commander (Mindral of Mindral of	Device protection Electrical	
Failed surge voltage 1, 5 kV Marterial group [EG 69664-1) Machanical data Material data Coating loftling Nickel plated Coating loftling Nickel plated Locking material Zinc dis-easting Material group from the parterial Zinc dis-easting Material screw connection Zinc dis-easting Material conductor connection Zinc dis-easting Material screw connection Zinc dis-easting Material screw connection Zinc dis-easting Material screw connection Zinc dis-easting Mater		incerted screwed
Rate along you you know (along) 1,5 kV Material group (EC 8066+1) I Mechanical data (Material data) Misceled Coating locking Nickeled Coating of filting nickel plated Locking marterial Zinc de-casting Methanical data (Mounting data) Methanical data (Mounting data) Murning method Inserted, sorewed, Shaking protection Environmental characteristics (Climatic Coperating temperature max. 25 °C Apportung temperature max. 25 °C Appoint of condition temperature range depending on cable quality Protect the connectors by suitable measures from mechanical loads, e.g. by the usage of cable dises. Note on strain relief Protect the connectors by suitable measures from mechanical loads, e.g. by the usage of cable dises. Note on bending radius Aftention: Observe the permissible bending radii when laying cables, as the IP protection class can be endangered by excessive bending forces. Contornity Product standard Din EN 61076 2-101 (M12), DIN EN 61076 2-114 (M8) Installation (Cable Cable identification (Sale) Sale (Sale) Cable identification (Sale) Sale (Sale) Sale (Sale) Cable (Type of Cartificate) CUPus		<u> </u>
Material group (EC 60864.1) Mechanical data Material data Coating looking Nickeled Coating looking nickel plated Coating looking method Coating looking loo		
Mechanical data Material data Casting locking Nickeled Coating of filting Dickeling Nickeled Coating of filting Dickeling material Zinc dis-casting Material screw connection Zinc dis-casting Mechanical data Mounting data Mechanical data Mounting data Mechanical data Mounting data Mechanical data Mounting data		· · · · · · · · · · · · · · · · · · ·
Coating locking Nickeled Coating of fitting nickel plated Locking material Zinc die-casting Material screw connection Zinc die-casting Mechanical data Mounting data Inserted, screwed, Shaking protection Environmental characteristics Climatic Environmental characteristics Climatic Environmental characteristics Climatic ST *C Operating temperature min. 25 *C Operating temperature max. 85 *C Operating temperature max. 85 *C Additional condition temperature max. 85 *C Note on bending from statilation notes Attentions: Observe the permissible bending and when laying cables, as the IP protection class can be contangued by accessive bending forces. Conformity Attentions: Observe the permissible bending and when laying cables, as the IP protection class can be contangued by accessive bending forces. Conformity Todal catandard DIN En 61076-2-101 (M12), DIN En 61076-2-114 (M8) Installation Cable Attentions: Observe the permissible bending forces. Cable identification 030 Cable identification 030 Cable identification 030 Cable identifica	,	•
Coating of fitting nickle plated Locking material Zinc die-casting Metralis serve connection Zinc die-casting Mechanical data Mounting data Mechanical data Mounting data Mounting method inserted, screwed, Shaking protection Environmental characteristics Climatic Comparing temperature min. 2.5° °C Operating temperature min. 2.5° °C Operating temperature max. 85° °C Additional condition temperature range depending on cable quality Important installation notes Protect the connectors by suitable measures from mechanical loads, e.g., by the usage of cable ities. Note on bending radius Attention: Observe the permissible bending radii when laying cables, as the IP protection class can be entrapered by excessive bending forces. Conformity Product standard DIN EN 61076-2-101 (M12), DIN EN 61076-2-114 (M8) Institution Cable Cable interest of protection of protection (as a single bending radii when laying cables, as the IP protection class can be entrapered by excessive bending forces. Conformity Product standard DIN EN 61076-2-101 (M12), DIN EN 61076-2-114 (M8) Institution Cable Cable in Cable (Cable (Cable) (Cabl	·	
Locking material Zinc die casting Material screw connection Zinc die casting Mechanicol data Mounting data Mounting method inserted, screwed, Shaking protection Environmental characteristics Climatic Operating temperature min. -25 °C Operating temperature max. 85 °C Additional condition temperature range depending on cable quality Important installation notes Protect the connectors by suitable measures from mechanical loads, e.g. by the usage of cable fies. Note on briding radius Attention: Observe the permissible bending radii when laying cables, as the IP protection class can be endangered by excessive bending forces. Conformity Product standard DIN EN 61076-2-101 (M12), DIN EN 61076-2-114 (M8) Installation Cable Cable identification 039 Cable identification 039 Cable identification 030 Cable identification 039 Cable identification 030 Cable identification 039 Cable identification 04 Cable identification 039 Cable identification 04 Cable identification 04 04 04 Cable		
Material screw connection Zinc die-casting Mechanical data Mounting data Mounting method inserted, screwed, Shaking protection Environmental characteristics Climatic Operating temperature min. 25 °C Operating temperature max. 85 °C Additional condition temperature range depending on cable quality Important installation notes Very protect the connectors by suitable measures from mechanical loads, e.g., by the usage of cable ties. Note on strain relief Protect the connectors by suitable measures from mechanical loads, e.g., by the usage of cable ties. Attention: Observe the permissible bending radii when laying cables, as the IP protection class can be endangered by excessive bending forces. Conformity Very protect standard DIN EN 61076-2-101 (M12), DIN EN 61076-2-114 (M8) Installation Cable Substitution Cable Cable identification 930 Cable identification 930 Cable Type 3 substitution Cable Carried (Color yellow Type of Cortificate CURus Amount stranding 1 Stranding 3 wives twisted Wries arrangement brown, bla		·
Mechanical data Mounting method inserted, screwed, Shaking protection Environmental characteristics Climatic Deparating temperature min.		
Mounting method inserted, screwed, Shaking protection Poperating temperature min. -25 °C		Zinc die-casting
Environmental characteristics Climatic Operating temperature min.	Mechanical data Mounting data	
Operating temperature min. -25 °C Operating temperature max. 85 °C Additional condition temperature range depending on cable quality Important installation notes Total time connectors by suitable measures from mechanical loads, e.g. by the usage of cable ties. Note on strain relief Protect the connectors by suitable measures from mechanical loads, e.g. by the usage of cable ties. Note on bending radius Attention: Observe the permissible bending radii when laying cables, as the IP protection class can be endangered by excessive bending forces. Conformity Froduct standard DIN EN 61076-2-101 (M12), DIN EN 61076-2-114 (M8) Installation Cable Standard 30 Cable identification 030 3 Cable identification 33 3 Jacket Color yellow 3 Yipe of Certificate cURus 4 Amount stranding 1 1 Stranding 3 wires twisted 4 wire arrangement brown, black, blue Cable weight 26.4 g/m Material jacket PUR Shore hardness jacket 90 ± 5 Shore A Freed	Mounting method	inserted, screwed, Shaking protection
Operating temperature max. 85 °C Additional condition temperature range depending on cable quality Important installation notes Note on strain relief Protect the connectors by suitable measures from mechanical loads, e.g. by the usage of cable ties. Note on bending radius Attention: Observe the permissible bending radii when laying cables, as the IP protection class can be endangered by excessive bending forces. Conformity Product standard DIN EN 61076-2-101 (M12), DIN EN 61076-2-114 (M8) Installation Cable Cable identification 030 Cable Type 3 Jacket Color yellow Type of Certificate clusted clu	Environmental characteristics Climatic	
Operating temperature max. 85 °C Additional condition temperature range depending on cable quality Important installation notes Note on strain relief Protect the connectors by suitable measures from mechanical loads, e.g. by the usage of cable ties. Note on bending radius Attention: Observe the permissible bending radii when laying cables, as the IP protection class can be endangered by excessive bending forces. Conformity Product standard DIN EN 61076-2-101 (M12), DIN EN 61076-2-114 (M8) Installation [Cable Cable identification 030 Cable identification 030 Oggovernment Cable (contribute) 9 gillow Type of Cortificate cURus Amount stranding 1 Stranding Stranding 3 wires twisted Wrie arrangement brown, black, blue Cable weigh 26.4 g/m Material jacket PUR Shore hardness jacket 90 ± 5 Shore A Freedom from ingredients (jacket) lead-free, cadmium-free, CFC-free, halogen-free, silicone-free Outer diameter (jacket) 4,1 mm Tolerance outer diameter (sheath) ± 5 %	Operating temperature min.	-25 °C
Additional condition temperature range depending on cable quality Important installation notes Note on strain relief Protect the connectors by suitable measures from mechanical loads, e.g. by the usage of cable ties. Attention: Observe the permissible bending radii when laying cables, as the IP protection class can be endangered by excessive bending forces. Conformity Product standard DIN EN 61076-2-101 (M12), DIN EN 61076-2-114 (M8) Installation Cable Cable identification 030 Cable type 3 Jacket Color yellow Type of Certificate CURus Amount stranding 1 Stranding 3 wires twisted wire arrangement brown, black, blue Cable weight 26,4 0/m Material jacket PUR Shore hardness jacket 90 £ 5 Shore A Freedom from ingredients (jacket) lead-free, cadmium-free, CFC-free, halogen-free, silicone-free Outer-diameter (jacken) £ 5 M Atterial wire insulation PP Amount wires 3 Outer diameter insulation PP Amount wires 3 Outer diameter insulation 1.25 mm Outer diameter insulation 1.25 mm Duter diameter foressee wire insulation 1.		85 °C
Important installation notes Note on strain relief Protect the connectors by suitable measures from mechanical loads, e.g. by the usage of cable ties. Note on bending radius Attention: Observe the permissible bending radii when laying cables, as the IP protection class can be endangered by excessive bending forces. Conformity Product standard DIN EN 61076-2-101 (M12), DIN EN 61076-2-114 (M8) Installation Cable Cable dentification 030 Cable Type 3 Jacket Color yellow Type of Certificate cURus Amount stranding 1 Stranding 3 wires twisted wire arrangement brown, black, blue Cable weigth 26.4 g/m Material jacket PUR Shore hardness jacket 90 ± 5 Shore A Freedom from ingredients (jacket) lead-free, cadmium-free, CFC-free, halogen-free, silicone-free Outer-diameter (jacket) 4,1 mm Tolerance outer diameter (sheath) ± 5 % Material wire insulation PP Amount wires 3 Outer diameter insulation 1,25 mm		
Note on strain relief Protect the connectors by suitable measures from mechanical loads, e.g. by the usage of cable ties. Attention: Observe the permissible bending radii when laying cables, as the IP protection class can be endangered by excessive bending forces. Product standard DIN En 61076-2-101 (M12), DIN EN 61076-2-114 (M8) Installation Cable Cable identification 030 Cable Type 3 Jacket Color yellow Type of Certificate cURus Amount stranding 1 Stranding 3 wires twisted wire arrangement brown, black, blue Cable weight 26,4 g/m Attential soket 9UR Shore hardness jacket 90±5 Shore A Freedom from ingredients (jacket) lead-free, cadmium-free, CFC-free, halogen-free, silicone-free Amount wires 3 Outer diameter (sheath) ±5 % Shore hardness wire insulation 1,25 mm Outer diameter tolerance core insulation 1 1,25 mm Canductor rowssection (wire) 32 Diameter of single wires 0,1 mm Canductor crosssection (wire) 0,25 mm² Material conductor wire, bare Stranded copper wire, bare	, , , , , , , , , , , , , , , , , , ,	
Attention: Observe the permissible bending radii when laying cables, as the IP protection class can be endangered by excessive bending forces. Conformity Product standard Installation Cable Cable identification O30 Cable Type 3 Jacket Color yellow Type of Certificate Cable avangement Cable with a swing and swing a swing talked with a swing and swing and swing at the swing at		Protect the connectors by quitable macaurae from mechanical leads, a.g. by the upage of cable tion
Contentity Product standard DIN EN 61076-2-101 (M12), DIN EN 61076-2-114 (M8) Installation Cable Cable Identification 030 Cable Identification 030 Jacket Color yellow Type of Certificate cURus Amount stranding 1 Stranding 3 wires twisted wire arrangement brown, black, blue Cable weigth 26,4 g/m Material jacket PUR Shore hardness jacket 90 ± 5 Shore A Freedom from ingredients (jacket) lead-free, cadmium-free, CFC-free, halogen-free, silicone-free Outer-claimeter (jacket) 4,1 mm Tolerance outer diameter (sheath) ± 5 % Material wire insulation PP Amount wires 3 Outer claimeter insulation 1,25 mm Outer diameter tolerance core insulation 5 5 % Shore hardness wire insulation 70 ± 5 Shore D Ingredient freeness wire insulation 1 = 5 % Shore hardness wire insulation 1 = 5 % Shore hardness wire insulation 2 = 2	Note on strain relier	
Product standard DIN EN 61076-2-101 (M12), DIN EN 61076-2-114 (M8) Installation Cable Cable identification 030 Cable Type 3 Jacket Color yellow Type of Certificate CURus Amount stranding 1 Stranding 3 wires twisted wire arrangement brown, black, blue Cable weigth 26,4 g/m Material jacket PUR Shore hardness jacket 90 ± 5 Shore A Freedom from ingredients (jacket) lead-free, cadmium-free, CFC-free, halogen-free, silicone-free Outer-diameter (jacket) 4,1 mm Tolerance outer diameter (sheath) ± 5 % Material wire insulation PP Amount wires 3 Outer diameter tolerance core insulation ± 5 % Shore hardness wire insulation ± 5 % Shore hardness wire insulation 2 ± 5 Shore D Ingredient freeness wire insulation 2 ± 5 Shore D Ingredient freeness wire insulation 2 ± 5 Shore D Diameter of single wires 0,1 mm Conductor crossse	Note on bending radius	
Product standard DIN EN 61076-2-101 (M12), DIN EN 61076-2-114 (M8) Installation Cable Cable identification 030 Cable Type 3 Jacket Color yellow Type of Certificate CURus Amount stranding 1 Stranding 3 wires twisted wire arrangement brown, black, blue Cable weigth 26,4 g/m Material jacket PUR Shore hardness jacket 90 ± 5 Shore A Freedom from ingredients (jacket) lead-free, cadmium-free, CFC-free, halogen-free, silicone-free Outer-diameter (jacket) 4,1 mm Tolerance outer diameter (sheath) ± 5 % Material wire insulation PP Amount wires 3 Outer diameter tolerance core insulation ± 5 % Shore hardness wire insulation ± 5 % Shore hardness wire insulation 2 ± 5 Shore D Ingredient freeness wire insulation 2 ± 5 Shore D Ingredient freeness wire insulation 2 ± 5 Shore D Diameter of single wires 0,1 mm Conductor crossse	Conformity	
Cable identification 030 Cable Type 3 Jacket Color yellow Type of Certificate cURus Amount stranding 1 Stranding 3 wires twisted wire arrangement brown, black, blue Cable weigth 26,4 g/m Material jacket PUR Shore hardness jacket 90 ± 5 Shore A Freedom from ingredients (jacket) lead-free, cadmium-free, CFC-free, halogen-free, silicone-free Outer-diameter (jacket) 4,1 mm Tolerance outer diameter (sheath) ± 5 % Material wire insulation PP Amount wires 3 Outer diameter insulation 1,25 mm Outer diameter tolerance core insulation ± 5 % Shore hardness wire insulation 70 ± 5 Shore D Ingredient freeness wire insulation 70 ± 5 Shore D Ingredient freeness wire insulation 9 and free, cadmium-free, CFC-free, halogen-free, silicone-free Amount strands (wire) 32 Diameter of single wires 0,1 mm Conductor crossection (wire) 0,25 mm² <td></td> <td>DIN EN 61076-2-101 (M12), DIN EN 61076-2-114 (M8)</td>		DIN EN 61076-2-101 (M12), DIN EN 61076-2-114 (M8)
Cable Type 3 Jacket Color yellow Type of Certificate cURus Amount stranding 1 Stranding 3 wires twisted wire arrangement brown, black, blue Cable weigth 26,4 g/m Material jacket PUR Shore hardness jacket 90 ± 5 Shore A Freedom from ingredients (jacket) lead-free, cadmium-free, CFC-free, halogen-free, silicone-free Outer-diameter (jacket) 4,1 mm Tolerance outer diameter (sheath) ± 5 % Material wire insulation PP Amount wires 3 Outer diameter insulation 1,25 mm Outer diameter swire insulation 7 ± 5 Shore D Ingredient freeness wire insulation 70 ± 5 Shore D Ingredient freeness wire insulation 1ead-free, cadmium-free, CFC-free, halogen-free, silicone-free Amount strands (wire) 32 Diameter of single wires 0,1 mm Conductor crosssection (wire) 0,25 mm² Material conductor wire Stranded copper wire, bare	Installation Cable	
Cable Type 3 Jacket Color yellow Type of Certificate cURus Amount stranding 1 Stranding 3 wires twisted wire arrangement brown, black, blue Cable weigth 26,4 g/m Material jacket PUR Shore hardness jacket 90 ± 5 Shore A Freedom from ingredients (jacket) lead-free, cadmium-free, CFC-free, halogen-free, silicone-free Outer-diameter (jacket) 4,1 mm Tolerance outer diameter (sheath) ± 5 % Material wire insulation PP Amount wires 3 Outer diameter insulation 1,25 mm Outer diameter swire insulation 7 ± 5 Shore D Ingredient freeness wire insulation 70 ± 5 Shore D Ingredient freeness wire insulation 1ead-free, cadmium-free, CFC-free, halogen-free, silicone-free Amount strands (wire) 32 Diameter of single wires 0,1 mm Conductor crosssection (wire) 0,25 mm² Material conductor wire Stranded copper wire, bare	Cable identification	030
Jacket Color yellow Type of Certificate cURus Amount stranding 1 Stranding 3 wires twisted wire arrangement brown, black, blue Cable weigth 26,4 g/m Material jacket PUR Shore hardness jacket 90 ± 5 Shore A Freedom from ingredients (jacket) lead-free, cadmium-free, CFC-free, halogen-free, silicone-free Outer-diameter (jacket) 4,1 mm Tolerance outer diameter (sheath) ± 5 % Material wire insulation PP Amount wires 3 Outer diameter insulation 1,25 mm Outer diameter tolerance core insulation ± 5 % Shore hardness wire insulation 70 ± 5 Shore D Ingredient freeness wire insulation lead-free, cadmium-free, CFC-free, halogen-free, silicone-free Amount strands (wire) 32 Diameter of single wires 0,1 mm Conductor crosssection (wire) 0,25 mm² Material conductor wire Stranded copper wire, bare		
Type of Certificate cURus Amount stranding 1 Stranding 3 wires twisted wire arrangement brown, black, blue Cable weigth 26,4 g/m Material jacket PUR Shore hardness jacket 90 ± 5 Shore A Freedom from ingredients (jacket) lead-free, cadmium-free, CFC-free, halogen-free, silicone-free Outer-diameter (jacket) 4,1 mm Tolerance outer diameter (sheath) ± 5 % Material wire insulation PP Amount wires 3 Outer diameter tolerance core insulation 1,25 mm Outer diameter tolerance core insulation ± 5 % Shore hardness wire insulation 70 ± 5 Shore D Ingredient freeness wire insulation lead-free, cadmium-free, CFC-free, halogen-free, silicone-free Amount strands (wire) 32 Diameter of single wires 0,1 mm Conductor crosssection (wire) 0,25 mm² Material conductor wire Stranded copper wire, bare		vellow
Amount stranding 1 Stranding 3 wires twisted wire arrangement brown, black, blue Cable weigth 26,4 g/m Material jacket PUR Shore hardness jacket 90 ± 5 Shore A Freedom from ingredients (jacket) lead-free, cadmium-free, CFC-free, halogen-free, silicone-free Outer-diameter (jacket) 4,1 mm Tolerance outer diameter (sheath) ± 5 % Material wire insulation PP Amount wires 3 Outer diameter tolerance core insulation 1,25 mm Outer diameter tolerance core insulation ± 5 % Shore hardness wire insulation 70 ± 5 Shore D Ingredient freeness wire insulation lead-free, cadmium-free, CFC-free, halogen-free, silicone-free Amount strands (wire) 32 Diameter of single wires 0,1 mm Conductor crosssection (wire) 0,25 mm² Material conductor wire Stranded copper wire, bare		·
Stranding 3 wires twisted wire arrangement brown, black, blue Cable weigth 26,4 g/m Material jacket PUR Shore hardness jacket 90 ± 5 Shore A Freedom from ingredients (jacket) lead-free, cadmium-free, CFC-free, halogen-free, silicone-free Outer-diameter (jacket) 4,1 mm Tolerance outer diameter (sheath) ± 5 % Material wire insulation PP Amount wires 3 Outer diameter insulation 1,25 mm Outer diameter tolerance core insulation ± 5 % Shore hardness wire insulation 70 ± 5 Shore D Ingredient freeness wire insulation lead-free, cadmium-free, CFC-free, halogen-free, silicone-free Amount strands (wire) 32 Diameter of single wires 0,1 mm Conductor crosssection (wire) 0,25 mm² Material conductor wire Stranded copper wire, bare		1
wire arrangement brown, black, blue Cable weigth 26,4 g/m Material jacket PUR Shore hardness jacket 90 ± 5 Shore A Freedom from ingredients (jacket) lead-free, cadmium-free, CFC-free, halogen-free, silicone-free Outer-diameter (jacket) 4,1 mm Tolerance outer diameter (sheath) ± 5 % Material wire insulation PP Amount wires 3 Outer diameter insulation 1,25 mm Outer diameter tolerance core insulation ± 5 % Shore hardness wire insulation 70 ± 5 Shore D Ingredient freeness wire insulation lead-free, cadmium-free, CFC-free, halogen-free, silicone-free Amount strands (wire) 32 Diameter of single wires 0,1 mm Conductor crosssection (wire) 0,25 mm² Material conductor wire Stranded copper wire, bare		3 wires twisted
Cable weigth 26,4 g/m Material jacket PUR Shore hardness jacket 90 ± 5 Shore A Freedom from ingredients (jacket) lead-free, cadmium-free, CFC-free, halogen-free, silicone-free Outer-diameter (jacket) 4,1 mm Tolerance outer diameter (sheath) ± 5 % Material wire insulation PP Amount wires 3 Outer diameter insulation 1,25 mm Outer diameter tolerance core insulation 25 % Shore hardness wire insulation 70 ± 5 Shore D Ingredient freeness wire insulation Ingredient freeness wire insulation Amount strands (wire) 32 Diameter of single wires 0,1 mm Conductor crosssection (wire) 0,25 mm² Material conductor wire Stranded copper wire, bare		
Material jacketPURShore hardness jacket90 ± 5 Shore AFreedom from ingredients (jacket)lead-free, cadmium-free, CFC-free, halogen-free, silicone-freeOuter-diameter (jacket)4,1 mmTolerance outer diameter (sheath)± 5 %Material wire insulationPPAmount wires3Outer diameter insulation1,25 mmOuter diameter tolerance core insulation± 5 %Shore hardness wire insulation70 ± 5 Shore DIngredient freeness wire insulationlead-free, cadmium-free, CFC-free, halogen-free, silicone-freeAmount strands (wire)32Diameter of single wires0,1 mmConductor crosssection (wire)0,25 mm²Material conductor wireStranded copper wire, bare	<u> </u>	26,4 g/m
Shore hardness jacket90 ± 5 Shore AFreedom from ingredients (jacket)lead-free, cadmium-free, CFC-free, halogen-free, silicone-freeOuter-diameter (jacket)4,1 mmTolerance outer diameter (sheath)± 5 %Material wire insulationPPAmount wires3Outer diameter insulation1,25 mmOuter diameter tolerance core insulation± 5 %Shore hardness wire insulation70 ± 5 Shore DIngredient freeness wire insulationlead-free, cadmium-free, CFC-free, halogen-free, silicone-freeAmount strands (wire)32Diameter of single wires0,1 mmConductor crosssection (wire)0,25 mm²Material conductor wireStranded copper wire, bare		-
Freedom from ingredients (jacket) lead-free, cadmium-free, CFC-free, halogen-free, silicone-free Outer-diameter (jacket) 4,1 mm Tolerance outer diameter (sheath) ± 5 % Material wire insulation PP Amount wires 3 Outer diameter insulation 1,25 mm Outer diameter tolerance core insulation ± 5 % Shore hardness wire insulation 70 ± 5 Shore D Ingredient freeness wire insulation lead-free, cadmium-free, CFC-free, halogen-free, silicone-free Amount strands (wire) 32 Diameter of single wires 0,1 mm Conductor crosssection (wire) 0,25 mm² Material conductor wire Stranded copper wire, bare	Shore hardness jacket	
Outer-diameter (jacket)4,1 mmTolerance outer diameter (sheath)± 5 %Material wire insulationPPAmount wires3Outer diameter insulation1,25 mmOuter diameter tolerance core insulation± 5 %Shore hardness wire insulation70 ± 5 Shore DIngredient freeness wire insulationlead-free, cadmium-free, CFC-free, halogen-free, silicone-freeAmount strands (wire)32Diameter of single wires0,1 mmConductor crosssection (wire)0,25 mm²Material conductor wireStranded copper wire, bare	·	
Tolerance outer diameter (sheath) ± 5 % Material wire insulation PP Amount wires 3 Outer diameter insulation 1,25 mm Outer diameter tolerance core insulation ± 5 % Shore hardness wire insulation 70 ± 5 Shore D Ingredient freeness wire insulation lead-free, cadmium-free, CFC-free, halogen-free, silicone-free Amount strands (wire) 32 Diameter of single wires 0,1 mm Conductor crosssection (wire) 0,25 mm² Material conductor wire Stranded copper wire, bare	Outer-diameter (jacket)	
Material wire insulation PP Amount wires 3 Outer diameter insulation 1,25 mm Outer diameter tolerance core insulation ± 5 % Shore hardness wire insulation 70 ± 5 Shore D Ingredient freeness wire insulation lead-free, cadmium-free, CFC-free, halogen-free, silicone-free Amount strands (wire) 32 Diameter of single wires 0,1 mm Conductor crosssection (wire) 0,25 mm² Material conductor wire Stranded copper wire, bare		· · · · · · · · · · · · · · · · · · ·
Amount wires Outer diameter insulation Outer diameter tolerance core insulation 5 % Shore hardness wire insulation 70 ± 5 Shore D Ingredient freeness wire insulation lead-free, cadmium-free, CFC-free, halogen-free, silicone-free Amount strands (wire) Diameter of single wires O,1 mm Conductor crosssection (wire) O,25 mm² Material conductor wire Stranded copper wire, bare		
Outer diameter tolerance core insulation ± 5 % Shore hardness wire insulation 70 ± 5 Shore D Ingredient freeness wire insulation lead-free, cadmium-free, CFC-free, halogen-free, silicone-free Amount strands (wire) 32 Diameter of single wires 0,1 mm Conductor crosssection (wire) 0,25 mm² Material conductor wire Stranded copper wire, bare		3
Shore hardness wire insulation 70 ± 5 Shore D Ingredient freeness wire insulation lead-free, cadmium-free, CFC-free, halogen-free, silicone-free Amount strands (wire) 32 Diameter of single wires 0,1 mm Conductor crosssection (wire) 0,25 mm² Material conductor wire Stranded copper wire, bare	Outer diameter insulation	1,25 mm
Ingredient freeness wire insulation lead-free, cadmium-free, CFC-free, halogen-free, silicone-free Amount strands (wire) 32 Diameter of single wires 0,1 mm Conductor crosssection (wire) 0,25 mm² Material conductor wire Stranded copper wire, bare		±5%
Amount strands (wire) 32 Diameter of single wires 0,1 mm Conductor crosssection (wire) 0,25 mm² Material conductor wire Stranded copper wire, bare	Outer diameter tolerance core insulation	
Diameter of single wires 0,1 mm Conductor crosssection (wire) 0,25 mm² Material conductor wire Stranded copper wire, bare		70 ± 5 Shore D
Conductor crosssection (wire) 0,25 mm² Material conductor wire Stranded copper wire, bare		
Material conductor wire Stranded copper wire, bare	Shore hardness wire insulation Ingredient freeness wire insulation	lead-free, cadmium-free, CFC-free, halogen-free, silicone-free
	Shore hardness wire insulation Ingredient freeness wire insulation	lead-free, cadmium-free, CFC-free, halogen-free, silicone-free 32
Conductor type (wire) strand class 6	Shore hardness wire insulation Ingredient freeness wire insulation Amount strands (wire) Diameter of single wires	lead-free, cadmium-free, CFC-free, halogen-free, silicone-free 32 0,1 mm
	Shore hardness wire insulation Ingredient freeness wire insulation Amount strands (wire) Diameter of single wires Conductor crosssection (wire)	lead-free, cadmium-free, CFC-free, halogen-free, silicone-free 32 0,1 mm 0,25 mm ²

The information in this Product-PDF has been compiled with the utmost care. Liability for the correctness completeness and topicality of the information is restricted to gross negligence. Version: 2024-04-28



Traversing distance (C-track)	10 m @ 25 °C horizontal
Current load capacity (standard)	to DIN VDE 0298-4
Current load capacity min. wire	4,5 A
Electrical resistance line constant wire	79 Ω/km @ 20 °C
Nominal voltage power AC max.	300 V
Power frequency withstand voltage power (wire - jacket)	2,5 kV @ 60 s
AC withstand voltage power (wire - wire)	2,5 kV @ 60 s
Min. operating temperature (static)	-40 °C
Max. operating temperature (fixed)	80 °C / 90 °C @ 10000 h Operation
Operating temperature min. (dynamic)	-25 °C
Operating temperature max. (dynamic)	80 °C / 90 °C @ 10000 h Operation
Flame resistance	IEC 60332-2-2 UL 1581 § 1100 FT2 UL 1581 § 1090
chemical resistance	Good, application-related testing
Gasoline resistance	Good, application-related testing
Oil resistance	Good, application-related testing DIN EN 60811-404
No. of bending cycles (C-track)	10 Mio. @ 25 °C
Bending radius (fixed)	5 x Outer diameter
Bending radius (dynamic)	10 x Outer diameter
No. of torsion cycles	2 Mio.
Torsion speed	35 cycles/min
Torsion stress	± 180 °/m