

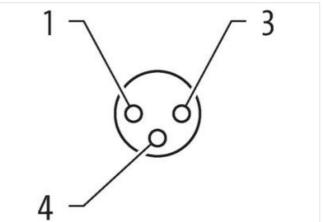
## M12 male 0° / M8 female 90° A-cod. LED

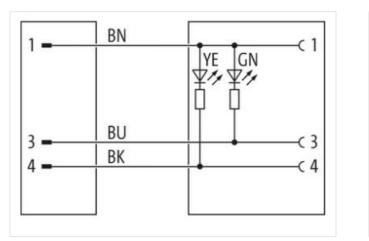
PUR 3x0.25 bk UL/CSA+drag ch. 6m

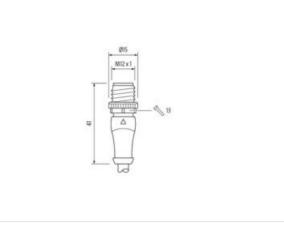
Male straight – female 90° M12 – M8, 3-pole LED (yellow/green) Plastic housings with good resistance against chemicals and oils. The resistance to aggressive media should be individually tested for your application. Further details on request. Further cable lengths on request.

## Link to Product









The information in this Product-PDF has been compiled with the utmost care. Liability for the correctness completeness and topicality of the information is restricted to gross negligence. Version: 2024-04-30





Product may differ from Image



| Cable length   | 6 m               |
|--|-------------------|
| Side 1   |                   |
| Tightening torque                                    | 0,6 Nm            |
| Mounting method                                      | inserted, screwed |
| Coating contact                                      | gold plated       |
| Family construction form                             | M12               |
| Thread   | M12 x 1           |
| suitable for corrugated tube (internal Ø)            | 10 mm             |
| Material contact                                     | Copper alloy      |
| Material   | PUR               |
| No. of poles   | 3                 |
| Width across flats                                   | SW13              |
| Degree of protection (EN IEC 60529)                  | IP66K, IP67       |
| Side 2   |                   |
| Tightening torque                                    | 0,4 Nm            |
| Mounting method                                      | inserted, screwed |
| Coating contact                                      | gold plated       |
| Family construction form                             | M8                |
| Thread   | M8 x 1            |
| suitable for corrugated tube (internal $\emptyset$ ) | 6,5 mm            |
| Material contact                                     | Copper alloy      |
| Material   | PUR               |
| No. of poles   | 3                 |
| Width across flats                                   | SW9               |
| Degree of protection (EN IEC 60529)                  | IP66K, IP67       |
| Commercial data                                      |                   |
| ECLASS-6.0   | 27279218          |
| ECLASS-7.0   | 27279218          |
| ECLASS-8.0   | 27279218          |
| ECLASS-9.0   | 27060311          |
| ECLASS-10.1  | 27060311          |
| ECLASS-11.1  | 27060311          |

The information in this Product-PDF has been compiled with the utmost care. Liability for the correctness completeness and topicality of the information is restricted to gross negligence. Version: 2024-04-30



| ECLASS-12.0                              | 27060311   |
|--|--|
| ETIM-5.0                                 | EC001855   |
| customs tariff number                    | 85444290   |
| GTIN                                     | 4048879159234  |
| Packaging unit                           | 1  |
| Electrical data   Supply                 |  |
|  |  |
| Operating voltage DC                     | 24 V   |
| Operating voltage DC min.                | 18 V   |
| Operating voltage DC max.                | 30 V   |
| Operating voltage DC max. (UL-listed)    | 30 V   |
| Current operating per contact max.       | 4 A  |
| Current consumption max.                 | 5 mA   |
| Diagnostics                              |  |
| Status indication LED                    | green, yellow  |
| Device protection   Electrical           |  |
| Additional condition protection degree   | inserted, screwed  |
| Pollution Degree                         | 3  |
| Rated surge voltage                      | 0,8 kV   |
| Material group (IEC 60664-1)             |  |
| Mechanical data   Material data          |  |
| Coating locking                          | Nickeled   |
| Coating of fitting                       | nickel plated  |
| Material gasket                          | EKM  |
| Locking material                         | Zinc die-casting   |
| Material screw connection                | Zinc die-casting   |
| Mechanical data   Mounting data          |  |
| Mounting method                          | inserted, screwed, Shaking protection                          |
| Environmental characteristics   Climatic |  |
|  |  |
| Operating temperature min.               | -25 °C   |
| Operating temperature max.               | 85 °C  |
| Additional condition temperature range   | depending on cable quality                                     |
| Conformity                               |  |
| Product standard                         | DIN EN 61076-2-101 (M12), DIN EN 61076-2-114 (M8)              |
| Installation   Cable                     |  |
| Cable identification                     | 630  |
| Cable Type                               | 3  |
| Jacket Color                             | black  |
| Type of Certificate                      | cURus  |
| Amount stranding                         | 1  |
| Stranding                                | 3 wires twisted  |
| wire arrangement                         | brown, black, blue   |
| Cable weigth                             | 26,4 g/m   |
| Material jacket                          | PUR  |
| Shore hardness jacket                    | 90 ± 5 Shore A   |
| Freedom from ingredients (jacket)        | lead-free, cadmium-free, CFC-free, halogen-free, silicone-free |
| Outer-diameter (jacket)                  | 4,1 mm   |
| Tolerance outer diameter (sheath)        | ±5%  |
| Material wire insulation                 | PP   |
| Amount wires                             | 3  |
| Outer diameter insulation                | 1,25 mm  |
| Outer diameter tolerance core insulation | ±5%  |
|  |  |

The information in this Product-PDF has been compiled with the utmost care. Liability for the correctness completeness and topicality of the information is restricted to gross negligence. Version: 2024-04-30



| Shore hardness wire insulation                          | 70 ± 5 Shore D   |
|---|--|
| Ingredient freeness wire insulation                     | lead-free, cadmium-free, CFC-free, halogen-free, silicone-free |
| Amount strands (wire)                                   | 32   |
| Diameter of single wires                                | 0,1 mm   |
| Conductor crosssection (wire)                           | 0,25 mm <sup>2</sup>   |
| Material conductor wire                                 | Stranded copper wire, bare                                     |
| Conductor type (wire)                                   | strand class 6   |
| No. of bending cycles (C-track)                         | 10 Mio. @ 25 °C  |
| Traversing distance (C-track)                           | 10 m @ 25 °C   horizontal                                      |
| Current load capacity (standard)                        | to DIN VDE 0298-4  |
| Current load capacity min. wire                         | 4,5 A  |
| Electrical resistance line constant wire                | 79 Ω/km @ 20 °C  |
| Nominal voltage power AC max.                           | 300 V  |
| Power frequency withstand voltage power (wire - jacket) | 2,5 kV @ 60 s  |
| AC withstand voltage power (wire - wire)                | 2,5 kV @ 60 s  |
| Min. operating temperature (static)                     | -40 °C   |
| Max. operating temperature (fixed)                      | 80 °C / 90 °C @ 10000 h Operation                              |
| Operating temperature min. (dynamic)                    | -25 °C   |
| Operating temperature max. (dynamic)                    | 80 °C / 90 °C @ 10000 h Operation                              |
| UV resistance   | DIN EN ISO 4892-2 A  |
| Flame resistance  | UL 1581 § 1090   UL 1581 § 1100 FT2   IEC 60332-2-2            |
| chemical resistance                                     | Good, application-related testing                              |
| Gasoline resistance                                     | Good, application-related testing                              |
| Oil resistance  | Good, application-related testing   DIN EN 60811-404           |
| Bending radius (fixed)                                  | 5 x Outer diameter   |
| Bending radius (dynamic)                                | 10 x Outer diameter  |
| No. of torsion cycles                                   | 2 Mio.   |
| Torsion speed   | 35 cycles/min  |
| Torsion stress  | ± 180 °/m  |

The information in this Product-PDF has been compiled with the utmost care. Liability for the correctness completeness and topicality of the information is restricted to gross negligence. Version: 2024-04-30