

## M12 male 0° / M8 female 90° A-cod. LED

PUR 3x0.25 ye UL/CSA+robot+drag ch. 0.3m

Male straight – female 90° Zinc die casting, save-cover coated M12 – M8, 3-pole LED (yellow/green)

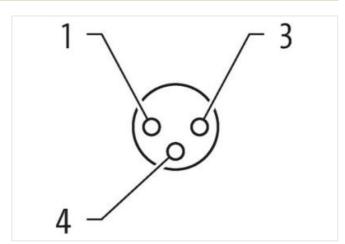
Plastic housings with good resistance against chemicals and oils.

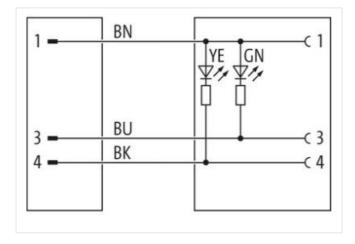
The resistance to aggressive media should be individually tested for your application. Further details on request. Further cable lengths on request.

## **Link to Product**

## Illustration





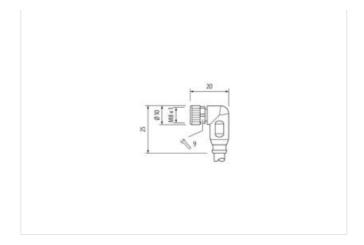






stay connected





Product may differ from Image











Cable length	0,3 m
Side 1	
Tightening torque	0,6 Nm
Mounting method	inserted, screwed
Coating contact	gold plated
Family construction form	M12
Thread	M12 x 1
suitable for corrugated tube (internal Ø)	10 mm
Material contact	Copper alloy
Material	PUR
No. of poles	3
Width across flats	SW13
Degree of protection (EN IEC 60529)	IP66K, IP67
Side 2	
Tightening torque	0,4 Nm
Mounting method	inserted, screwed
Coating contact	gold plated
Family construction form	M8
Thread	M8 x 1
suitable for corrugated tube (internal Ø)	6,5 mm
Material contact	Copper alloy
Material	PUR
No. of poles	3
Width across flats	SW9
Degree of protection (EN IEC 60529)	IP66K, IP67
Commercial data	
ECLASS-6.0	27279218
ECLASS-7.0	27279218
ECLASS-8.0	27279218
ECLASS-9.0	27060311
ECLASS-10.1	27060311
ECLASS-11.1	27060311



stay connected

ECLASS-12.0	27060311
ETIM-5.0	EC001855
customs tariff number	85444290
GTIN	4048879159852
Packaging unit	1
Electrical data   Supply	
Operating voltage DC	24 V
Operating voltage DC min.	18 V
Operating voltage DC max.	30 V
Operating voltage DC max. (UL-listed)	30 V
Current operating per contact max.	4 A
Current consumption max.	5 mA
Diagnostics	
-	graph valley.
Status indication LED	green, yellow
Device protection   Electrical	
Additional condition protection degree	inserted, screwed
Pollution Degree	3
Rated surge voltage	0,8 kV
Material group (IEC 60664-1)	l .
Mechanical data   Material data	
Coating locking	safe-cover coated
Coating of fitting	nickel plated
Material gasket	FKM
Locking material	Zinc die-casting
Material screw connection	Zinc die-casting
Mechanical data   Mounting data	
Mounting method	inserted, screwed, Shaking protection
Environmental characteristics   Climatic	
Operating temperature min.	-25 °C
Operating temperature max.	85 °C
Additional condition temperature range	depending on cable quality
	doponding on dable quality
Important installation notes	appointing on stable quality
Important installation notes	
Important installation notes  Note on strain relief  Note on bending radius	Protect the connectors by suitable measures from mechanical loads, e.g. by the usage of cable ties.  Attention: Observe the permissible bending radii when laying cables, as the IP protection class can be
Note on strain relief  Note on bending radius	Protect the connectors by suitable measures from mechanical loads, e.g. by the usage of cable ties.
Note on strain relief  Note on bending radius  Conformity	Protect the connectors by suitable measures from mechanical loads, e.g. by the usage of cable ties.  Attention: Observe the permissible bending radii when laying cables, as the IP protection class can be endangered by excessive bending forces.
Note on strain relief  Note on bending radius  Conformity  Product standard	Protect the connectors by suitable measures from mechanical loads, e.g. by the usage of cable ties.  Attention: Observe the permissible bending radii when laying cables, as the IP protection class can be
Note on strain relief  Note on bending radius  Conformity  Product standard  Installation   Cable	Protect the connectors by suitable measures from mechanical loads, e.g. by the usage of cable ties.  Attention: Observe the permissible bending radii when laying cables, as the IP protection class can be endangered by excessive bending forces.  DIN EN 61076-2-101 (M12), DIN EN 61076-2-114 (M8)
Note on strain relief  Note on bending radius  Conformity  Product standard  Installation   Cable  Cable identification	Protect the connectors by suitable measures from mechanical loads, e.g. by the usage of cable ties.  Attention: Observe the permissible bending radii when laying cables, as the IP protection class can be endangered by excessive bending forces.  DIN EN 61076-2-101 (M12), DIN EN 61076-2-114 (M8)
Note on strain relief  Note on bending radius  Conformity  Product standard  Installation   Cable  Cable identification  Cable Type	Protect the connectors by suitable measures from mechanical loads, e.g. by the usage of cable ties.  Attention: Observe the permissible bending radii when laying cables, as the IP protection class can be endangered by excessive bending forces.  DIN EN 61076-2-101 (M12), DIN EN 61076-2-114 (M8)
Note on strain relief  Note on bending radius  Conformity  Product standard  Installation   Cable  Cable identification  Cable Type  Jacket Color	Protect the connectors by suitable measures from mechanical loads, e.g. by the usage of cable ties.  Attention: Observe the permissible bending radii when laying cables, as the IP protection class can be endangered by excessive bending forces.  DIN EN 61076-2-101 (M12), DIN EN 61076-2-114 (M8)  050  5  yellow
Note on strain relief  Note on bending radius  Conformity  Product standard  Installation   Cable  Cable identification  Cable Type  Jacket Color  Type of Certificate	Protect the connectors by suitable measures from mechanical loads, e.g. by the usage of cable ties.  Attention: Observe the permissible bending radii when laying cables, as the IP protection class can be endangered by excessive bending forces.  DIN EN 61076-2-101 (M12), DIN EN 61076-2-114 (M8)  050  5  yellow  cURus
Note on strain relief  Note on bending radius  Conformity  Product standard  Installation   Cable  Cable identification  Cable Type  Jacket Color  Type of Certificate  Amount stranding	Protect the connectors by suitable measures from mechanical loads, e.g. by the usage of cable ties.  Attention: Observe the permissible bending radii when laying cables, as the IP protection class can be endangered by excessive bending forces.  DIN EN 61076-2-101 (M12), DIN EN 61076-2-114 (M8)  050 5 yellow cURus
Note on strain relief  Note on bending radius  Conformity  Product standard  Installation   Cable  Cable identification  Cable Type  Jacket Color  Type of Certificate  Amount stranding  Stranding	Protect the connectors by suitable measures from mechanical loads, e.g. by the usage of cable ties.  Attention: Observe the permissible bending radii when laying cables, as the IP protection class can be endangered by excessive bending forces.  DIN EN 61076-2-101 (M12), DIN EN 61076-2-114 (M8)  050  5  yellow cURus 1 3 wires twisted
Note on strain relief  Note on bending radius  Conformity  Product standard  Installation   Cable  Cable identification  Cable Type  Jacket Color  Type of Certificate  Amount stranding  Stranding  wire arrangement	Protect the connectors by suitable measures from mechanical loads, e.g. by the usage of cable ties.  Attention: Observe the permissible bending radii when laying cables, as the IP protection class can be endangered by excessive bending forces.  DIN EN 61076-2-101 (M12), DIN EN 61076-2-114 (M8)  050  5  yellow cURus 1  3 wires twisted brown, black, blue
Note on strain relief  Note on bending radius  Conformity  Product standard  Installation   Cable  Cable identification  Cable Type  Jacket Color  Type of Certificate  Amount stranding  Stranding  wire arrangement  Cable weigth	Protect the connectors by suitable measures from mechanical loads, e.g. by the usage of cable ties.  Attention: Observe the permissible bending radii when laying cables, as the IP protection class can be endangered by excessive bending forces.  DIN EN 61076-2-101 (M12), DIN EN 61076-2-114 (M8)  050  5  yellow  cURus  1  3 wires twisted  brown, black, blue  26,4 g/m
Note on strain relief  Note on bending radius  Conformity  Product standard  Installation   Cable  Cable identification  Cable Type  Jacket Color  Type of Certificate  Amount stranding  Stranding  wire arrangement  Cable weigth  Material jacket	Protect the connectors by suitable measures from mechanical loads, e.g. by the usage of cable ties.  Attention: Observe the permissible bending radii when laying cables, as the IP protection class can be endangered by excessive bending forces.  DIN EN 61076-2-101 (M12), DIN EN 61076-2-114 (M8)  050  5  yellow cURus 1  3 wires twisted brown, black, blue 26,4 g/m PUR
Note on strain relief  Note on bending radius  Conformity  Product standard  Installation   Cable  Cable identification  Cable Type  Jacket Color  Type of Certificate  Amount stranding  Stranding  wire arrangement  Cable weigth  Material jacket  Shore hardness jacket	Protect the connectors by suitable measures from mechanical loads, e.g. by the usage of cable ties.  Attention: Observe the permissible bending radii when laying cables, as the IP protection class can be endangered by excessive bending forces.  DIN EN 61076-2-101 (M12), DIN EN 61076-2-114 (M8)  050  5  yellow cURus 1  3 wires twisted brown, black, blue 26,4 g/m PUR 58 ± 3 Shore D
Note on strain relief  Note on bending radius  Conformity  Product standard  Installation   Cable  Cable identification  Cable Type  Jacket Color  Type of Certificate  Amount stranding  Stranding  wire arrangement  Cable weigth  Material jacket	Protect the connectors by suitable measures from mechanical loads, e.g. by the usage of cable ties.  Attention: Observe the permissible bending radii when laying cables, as the IP protection class can be endangered by excessive bending forces.  DIN EN 61076-2-101 (M12), DIN EN 61076-2-114 (M8)  050  5  yellow cURus 1  3 wires twisted brown, black, blue 26,4 g/m PUR

The information in this Product-PDF has been compiled with the utmost care. Liability for the correctness completeness and topicality of the information is restricted to gross negligence. Version: 2024-04-30



Material wire insulation	PP
Amount wires	3
Outer diameter insulation	1,25 mm
Outer diameter tolerance core insulation	±5%
Shore hardness wire insulation	74 ± 3 Shore D
Ingredient freeness wire insulation	lead-free, cadmium-free, CFC-free, halogen-free, silicone-free
Amount strands (wire)	32
Diameter of single wires	0,1 mm
Conductor crosssection (wire)	0,25 mm <sup>2</sup>
Material conductor wire	Stranded copper wire, bare
Conductor type (wire)	strand class 6
Traversing distance (C-track)	5 m @ 25 °C   horizontal
Current load capacity (standard)	to DIN VDE 0298-4
Current load capacity min. wire	4,5 A
Electrical resistance line constant wire	79 Ω/km @ 20 °C
Nominal voltage power AC max.	300 V
Power frequency withstand voltage power (wire - jacket)	2,5 kV @ 60 s
AC withstand voltage power (wire - wire)	2,5 kV @ 60 s
Min. operating temperature (static)	-40 °C
Max. operating temperature (fixed)	80 °C / 90 °C @ 10000 h Operation
Operating temperature min. (dynamic)	-25 °C
Operating temperature max. (dynamic)	80 °C / 90 °C @ 10000 h Operation
Flame resistance	UL 1581 § 1090   UL 1581 § 1100 FT2   IEC 60332-2-2
chemical resistance	Good, application-related testing
Gasoline resistance	Good, application-related testing
Oil resistance	DIN EN 60811-404   Good, application-related testing
No. of bending cycles (C-track)	10 Mio. @ 25 °C
Bending radius (fixed)	5 x Outer diameter
Bending radius (dynamic)	10 x Outer diameter
No. of torsion cycles	1 Mio.
Torsion speed	35 cycles/min
Torsion stress	± 360 °/m