

M12 male 0° / M8 female 0° A-cod.

PUR 3x0.25 gy UL/CSA+drag ch. 6m

Male straight - female straight

M12 - M8, 3-pole

Art-No. 7005 - M12 Lite - (plastic hexagonal screw) on request

Art-No. 7005 - M8 Lite - (plastic hexagonal screw) on request


Plastic housings with good resistance against chemicals and oils.

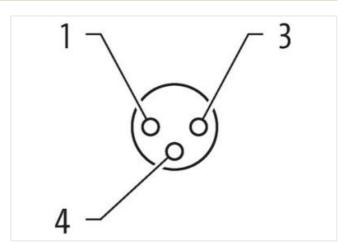
The resistance to aggressive media should be individually tested for your application. Further details on request.

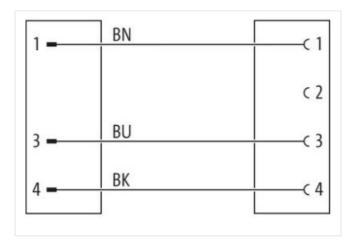
Further cable lengths on request.

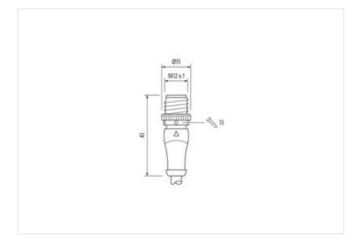
Link to Product

Illustration





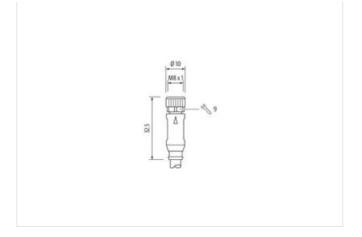






stay connected





Product may differ from Image



Cable length





6 m





Side 1	
Tightening torque	0,6 Nm
Mounting method	inserted, screwed
Family construction form	M12
Thread	M12 x 1
suitable for corrugated tube (internal Ø)	10 mm
Coding	A
Material	PUR
Width across flats	SW13
Degree of protection (EN IEC 60529)	IP65, IP66K, IP67
Side 2	
Tightening torque	0,4 Nm
Mounting method	inserted, screwed
Family construction form	M8
Thread	M8 x 1
suitable for corrugated tube (internal Ø)	6,5 mm
Coding	A
Material	PUR
Width across flats	SW9
Commercial data	
ECLASS-6.0	27279218
ECLASS-7.0	27279218
ECLASS-8.0	27279218
ECLASS-9.0	27060311
ECLASS-10.1	27060311
ECLASS-11.1	27060311
ECLASS-12.0	27060311
ETIM-5.0	EC001855
customs tariff number	85444290
GTIN	4048879412001
Packaging unit	1



stay connected

Deverating voltage AC max. 90 V Deverating voltage AC max. 90 V Deverating voltage AC (UL-listed) 30 V Deverating voltage AC (UL-listed) 40 V Deverating development AC (UL-listed) 40 V DEVELopment AC (UL-li	Electrical data Supply	
Departing voltage DC max.	,	50 V
Departing voltage AC (UL lister) 30 V perating voltage DC (UL-lister) 30 V Device protection Electrical Voltage of Control El	· • •	
Development providing o DC (UL islator) 30 V Jurnett operating per contact max. 4 A A A Device protection Electrical Middional condition protection degree Inserted, screwed Politico Degree 3 Assert of Degree 3 Asterdiar group (IEC 00064+1) I Mechanical data Mechanical data Mechanical data Doating locking Nickeled Doating locking Nickeled Doating locking Nickeled Doating individed Protect Protect Doating individed Protect Protect Adelerial gasker From Doating individed Protect Adelerial gasker Protect Benefit Pro		
Device protection Electrical Additional confident protection of precion of	1 0 0 ()	
Device protection Electrical		
Additional condition protection degree inserted, screwed featerial group (EC 50664-1) I Mochanical data Material data Sulface surge voltage 1,5 kV Mochanical data Material data Sulface Material data Material data Sulface Material data Material data Sulface Sulface Sulface Sulface Sulface Sulface Sulface Sulface Sulface Mochanical data Material data Sulface Sulface Sulface Sulface Sulface Sulface Mochanical data Material data Sulface Sulface Sulface Sulface Sulface Sulface Mochanical data Mounting data Mounting method Inserted, screwed, Shaking protection Environmental characteristics Climatic Sulface Sulface Sulface Sulface		
State Surge voltage 3 1.5 kV	•	
Rated surge voltage 1,5 kV Authorial group (EC 60664-1) r Authorial group (EC 60664-1) r Coating locking Nickeled Coating of fitting nickel plated Authorial growth Service (Coating of Service) Research Service (Coating Service) Research Service (Coating Service) Research Service) Research Service) Research Service (Coating Service) Research Se	<u> </u>	`
Attention: Oberang Jeruperature max. Solotion protein persperature max. Solotion protein persperature max. Solotion protein persperature max. Solotion protein persperature max. Solotion and persperature max. Solotion persperature max. Solotion and persperature max. Soloti		
Mechanical data Material data Nickeled Coating of fitting nickel plated Autorial gasket FKM Cocking material Zinc die casting Mechanical data Mounting data Mounting method Mechanical data Mounting data Mounting method Environmental characteristics Climatic Departing temporature min. Operating temporature max. 85 °C Operating temporature max. 85 °C Modificional condition temperature range depending on cable quality Important installation notes Mounting method Note on strain roller Protect the connectors by suitable measures from mechanical loads, e.g. by the usage of cable ties. Note on strain roller Protect the connectors by suitable measures from mechanical loads, e.g. by the usage of cable ties. Note on bending radius Attention: Observe the permissible bending radii when laying cables, as the IP protection class can be endangered by excessive bending forces. Conformity Tractical standard DIN EN 61076-2-101 (M12), DIN EN 61076-2-114 (M8) Installation Cable Sale identification 230 Sale identification 230 Sale identification 230	<u> </u>	1,5 kV
Coating locking Nickeled Coating of fitting nickel plated Macherial gasket FKM Cocking material Zinc die-casting Mechanical data Mounting data Winderbander data Mounting data Mechanical data Mounting data Inserted, screwed, Shaking protection Environmental characteristics Climatic Departing temperature min. Oberating temperature man. 25 °C Oberating temperature man. 65 °C Oberating temperature man. 65 °C Vole on the stallation notes Protect the connectors by suitable measures from mechanical loads, e.g. by the usage of cable ties. Note on bending radius Attention: Observe the permissible bending radii when laying cables, as the IP protection class can be endangered by excessive bending forces. Contomity Product standard DIN EN 61076-2-101 (M12), DIN EN 61076-2-114 (M8) Installation Cable Sale is represented to the standing of the	Material group (IEC 60664-1)	
Coating of filting Alsterial gasket FKM Cocking material Zinc die-casting Alsterial gasket Adounting method Inserted, screwed, Shaking protection Environmental characteristics Climatic Departing temperature min. 25 °C Departing temperature max. 455 °C Departing temperature m	Mechanical data Material data	
Aderial gasket	Coating locking	Nickeled
Asterial sprew connection Zinc die-casting Altareial sprew connection Zinc die-casting Mechanical data Mounting data Mechanical data Mounting data Mechanical data Mounting data Mechanical data Mounting data Environmental characteristics Climatic Diperating temperature min25 °C Sperating temperature max. 85 °C depending on cable quality Important installation notes Who on strain relief Protect the connectors by suitable measures from mechanical loads, e.g. by the usage of cable ties. Altention: Observe the permissible bending radii when laying cables, as the IP protection class can be endangered by excessive bending forces. Conformity Product standard DIN EN 61076-2-101 (M12), DIN EN 61076-2-114 (M8) Installation Cable Zable identification 230 Zable Type 3 Zable Type 4 Zable weight 5 Zable Weight 5 Zable Weight 5 Zable Weight 5 Zable John 5 Zable Weight 5 Zable John 5 Zable John 5 Zable John 5 Zable Weight 5 Z	Coating of fitting	nickel plated
Material screw connection Zinc die-casting Mechanical data Mounting data Mounting method inserted, screwed, Shaking protection Environmental characteristics Climatic Deparating temperature min25 °C Deparating temperature max. 85 °C Additional condition temperature range depending on cable quality Important installation notes Note on strain relief Protect the connectors by suitable measures from mechanical loads, e.g. by the usage of cable ties. Attention: Observe the permissible bending radii when laying cables, as the IP protection class can be endangered by excessive bending forces. Conformity Product standard DIN EN 61076-2-101 (M12), DIN EN 61076-2-114 (M8) Installation Cable Cable identification 230 Cable Type 3 Cable identification 230 Cable Type 3 Stranding 1 Stranding 1 Stranding 1 Stranding 3 wires twisted Wire arrangement brown, black, blue Traversing distance (C-track) 10 nr @ 25 °C horizontal Sable weight 26,4 g/m Material jacket PUR Shore hardness jacket 90 ± 5 Shore A Freedom from Ingredients (jacket) Lead-free, cadmium-free, CFC-free, halogen-free, silicone-free Duter diameter (jacket) 1,25 mm Duter diameter insulation PP Amount wires 3 Shore D meredients wire insulation 1,25 mm Colorance outer diameter (sebath) 1,25 mm Duter diameter relarance core insulation 1,25 mm Colorance outer diameter (sebath) 1,25 mm Duter diameter insulation 1,25 mm Duter diameter insulation 1,25 mm Colorance Sundardess wire insulat	Material gasket	FKM
Mechanical data Mounting data Mounting method inserted, screwed, Shaking protection Environmental characteristics Climate Deparating temperature min.	Locking material	Zinc die-casting
Inserted, screwed, Shaking protection Environmental characteristics Climatic Operating temperature min. 25 °C Operating temperature max. 85 °C Additional condition temperature range depending on cable quality Important installation notes Vote on strain relief Protect the connectors by suitable measures from mechanical loads, e.g. by the usage of cable ties. Attention: Observe the permissible bending radii when laying cables, as the IP protection class can be endangered by excessive bending forces. Conformity Product standard DIN EN 61076-2-101 (M12), DIN EN 61076-2-114 (M8) Installation Cable Cable identification 230 Cable identification 33 Salek Color gray Type of Certificate cURus Amount stranding 1 Stranding 3 vires twisted Vire arrangement brown, black, blue Traversing distance (C-track) 10 m @ 25 °C horizontal Zable weight 26.4 g/m Auterial jacket PUR Shore hardness jacket 99 ± 5 % Auterial wire insulation PP Auterial image insulation PP Auterial image couter diameter (sheath) ± 5 % Auterial wire insulation PP Auterial diameter (sheath) ± 5 % Auterial wire insulation PP Auterial diameter (sheath) ± 5 % Auterial diameter folerance core insulation 1,25 mm Duter diameter insulation 1,25 mm Auterial glader to learnee core insulation 50 ± 5 % Shore hardness wire insulation 1,25 mm Auterial product field ender (sheath) 1,25 mm Duter diameter insulation 1,25 mm Auterial graderine residuation 1,25 mm Duter diameter insulation 1,25 mm Auterianess wire insulation 1,25 mm Duter diameter services wire insulation 1,25 mm Auterianess wire i	Material screw connection	Zinc die-casting
Inserted, screwed, Shaking protection Environmental characteristics Climatic Operating temperature min. 25 °C Operating temperature max. 85 °C Additional condition temperature range depending on cable quality Important installation notes Vote on strain relief Protect the connectors by suitable measures from mechanical loads, e.g. by the usage of cable ties. Attention: Observe the permissible bending radii when laying cables, as the IP protection class can be endangered by excessive bending forces. Conformity Product standard DIN EN 61076-2-101 (M12), DIN EN 61076-2-114 (M8) Installation Cable Cable identification 230 Cable identification 33 Salek Color gray Type of Certificate cURus Amount stranding 1 Stranding 3 vires twisted Vire arrangement brown, black, blue Traversing distance (C-track) 10 m @ 25 °C horizontal Zable weight 26.4 g/m Auterial jacket PUR Shore hardness jacket 99 ± 5 % Auterial wire insulation PP Auterial image insulation PP Auterial image couter diameter (sheath) ± 5 % Auterial wire insulation PP Auterial diameter (sheath) ± 5 % Auterial wire insulation PP Auterial diameter (sheath) ± 5 % Auterial diameter folerance core insulation 1,25 mm Duter diameter insulation 1,25 mm Auterial glader to learnee core insulation 50 ± 5 % Shore hardness wire insulation 1,25 mm Auterial product field ender (sheath) 1,25 mm Duter diameter insulation 1,25 mm Auterial graderine residuation 1,25 mm Duter diameter insulation 1,25 mm Auterianess wire insulation 1,25 mm Duter diameter services wire insulation 1,25 mm Auterianess wire i	Mechanical data Mounting data	
Environmental characteristics Climatic Operating temperature min.	, ,	inserted screwed Shaking protection
Deparating temperature min. Deparating temperature max. 85 °C depending on cable quality Important installation notes Note on brain relief Note on bending radius Attention: Observe the permissible bending radii when laying cables, as the IP protection class can be endangered by excessive bending forces. Conformity Product standard DIN EN 61076-2-101 (M12), DIN EN 61076-2-114 (M8) Installation Cable Cable identification 230 Cable Type 3 Cable Type 4 Carrier Clorificate Culfus Amount stranding 1 Stranding 1 Stranding 1 Stranding 1 Stranding 1 Stranding 1 Cable Weigh 26.4 g/m Atterial jacket PUR Shore hardness jacket PUR Collect diameter (jacket) 4,1 mm Collerance outer diameter (sheath) 2.5 % Material wire insulation PP Material wire insulation 1,25 mm Duter diameter (senses) 1,25 mm Duter diameter insulation 70 ± 5 Shore D Ingredient (reeness wire insulation 1 bead-free, cadmium-free, CFC-free, halogen-free, silicone-free Colleged Internets wire insulation 1 partieurs of the proper insulation 1 partieurs of the proper insulation 1 partieurs insulati		inserted, sciewed, channy protection
Deparating temperature max. 85 °C depending on cable quality	Environmental characteristics Climatic	
Important installation notes Note on strain relief Protect the connectors by suitable measures from mechanical loads, e.g. by the usage of cable ties. Attention: Observe the permissible bending radii when laying cables, as the IP protection class can be endangered by excessive bending forces. Conformity Product standard DIN EN 61076-2-101 (M12), DIN EN 61076-2-114 (M8) Installation Cable Zable identification 230 Zable Type 3 Zable Type 3 Zakekt Color gray Type of Certificate cURus Amount stranding 1 Traversing distance (C-track) 10 m @ 25 °C horizontal Zable weigth 26,4 g/m Auterial jacket PUR Sabre hardness jacket 90 ± 5 Shore A Freedom from ingredients (jacket) Lead-free, cadmium-free, CFC-free, halogen-free, silicone-free Duter diameter (sheath) ± 5 % Material wire insulation 70 ± 5 Shore D Ingredient freeness wire insulation 10 1 1-25 Shore D Ingredient freeness wire insulation 10 1-25 Shore A The product standard 10 1-25 Shore D Ingredient freeness wire insulation 10 1-25 Shore D	Operating temperature min.	-25 °C
Important installation notes Note on strain relief Protect the connectors by suitable measures from mechanical loads, e.g. by the usage of cable ties. Attention: Observe the permissible bending radii when laying cables, as the IP protection class can be endangered by excessive bending forces. Conformity Product standard DIN EN 61076-2-101 (M12), DIN EN 61076-2-114 (M8) Installation Cable Cable identification 230 Cable Type 3 Cable Type 3 Cable Type 3 Cable Type 1 Currificate CURUS Amount stranding 1 Stranding 3 wires twisted Wire arrangement brown, black, blue Traversing distance (C-track) 10 m @ 25 °C horizontal Abaterial jacket PUR Shore hardness jacket 90±5 Shore A Treedom from ingredients (jacket) lead-free, cadmium-free, CFC-free, halogen-free, silicone-free Amount wires 3 Duter diameter (sheath) ± 5 % Adaterial wire insulation PP Amount wires 3 Duter diameter insulation 1,25 mm Duter diameter insulation 1,25 shore D Engredient freeness wire insulation 1 lead-free, cadmium-free, CFC-free, halogen-free, silicone-free Amount strands (wire) 32	Operating temperature max.	85 °C
Attention: Observe the permissible bending radii when laying cables, as the IP protection class can be endangered by excessive bending forces. Conformity Product standard DIN EN 61076-2-101 (M12), DIN EN 61076-2-114 (M8) Installation Cable Zable identification 230 Zable Type 3 Jacket Color gray Type of Certificate cURus Amount stranding 1 Stranding 3 wires twisted Vire arrangement brown, black, blue Traversing distance (C-track) 10 m @ 25 °C horizontal Zable wight 26,4 g/m Adaterial jacket PUR Shore hardness jacket 90 ± 5 Shore A Freedom from ingredients (jacket) 1ead-free, cadmium-free, CFC-free, halogen-free, silicone-free Amount wires 3 Duter diameter (sheath) 1,25 mm Duter diameter tolerance core insulation 70 ± 5 Shore D Ingredient freeness wire insulation 1ead-free, cadmium-free, CFC-free, halogen-free, silicone-free Amount strands (wire) 32	Additional condition temperature range	depending on cable quality
Attention: Observe the permissible bending radii when laying cables, as the IP protection class can be endangered by excessive bending forces. Conformity Product standard DIN EN 61076-2-101 (M12), DIN EN 61076-2-114 (M8) Installation Cable Sable identification 230 Cable identification 230 Cable identification 230 Cable (Color gray Street Color gray 3 a wires twisted Street Color gray Street Color gray Street Color gray 10 mg 25 °C horizontal Color Government brown, black, blue Traversing distance (C-track) 10 mg 25 °C horizontal Color Government	Important installation notes	
endangered by excessive bending forces. Conformity Product standard DIN EN 61076-2-101 (M12), DIN EN 61076-2-114 (M8) Installation Cable Cable identification 230 Cable Type 3 Jacket Color gray Type of Certificate cURus Amount stranding 1 Stranding 3 wires twisted Amount stranding 1 Stranding 3 wires twisted Vire arrangement brown, black, blue Treversing distance (C-track) 10 m @ 25 °C horizontal Cable weight 26,4 g/m Material jacket PUR Shore hardness jacket 90 ± 5 Shore A Freedom from ingredients (jacket) lead-free, cadmium-free, CFC-free, halogen-free, silicone-free Material wire insulation PP Amount wires 3 Duter diameter (sheath) ± 5 % Shore hardness wire insulation 1,25 mm Jouer diameter inversional lead-free, cadmium-free, CFC-free, halogen-free, silicone-free Chrount wires 3 Shore hardness wire insulation 1,25 mm Jouer diameter rolerance core insulation 1,25 shore D Ingredient freeness wire insulation lead-free, cadmium-free, CFC-free, halogen-free, silicone-free Amount strands (wire) 32	Note on strain relief	Protect the connectors by suitable measures from mechanical loads, e.g. by the usage of cable ties.
Product standard DIN EN 61076-2-101 (M12), DIN EN 61076-2-114 (M8) Installation Cable Cable identification 230 Cable Type 3 Cacket Color gray Cype of Certificate cURus Amount stranding 1 Traversing distance (C-track) 10 m @ 25 °C horizontal Cable weight 26,4 g/m Material jacket PUR Shore hardness jacket 90 ± 5 Shore A Freedom from ingredients (jacket) 1,1 mm Folerance outer diameter (jacket) ± 5 % Material wire insulation PP Amount wires 3 Couler diameter tolerance core insulation 70 ± 5 Shore D Ingredient freeness wire insulation lead-free, cadmium-free, CFC-free, halogen-free, silicone-free Amount strands (wire) 32	Note on bending radius	
Table identification 230 Sable identification 230 Sable Type 3 Sacket Color gray Type of Certificate cURus Amount stranding 1 Stranding 3 wires twisted Vire arrangement brown, black, blue Traversing distance (C-track) 10 m @ 25 °C horizontal Sable weigth 26,4 g/m Material jacket PUR Shore hardness jacket 90 ± 5 Shore A Freedom from ingredients (jacket) lead-free, cadmium-free, CFC-free, halogen-free, silicone-free Duter-diameter (jacket) ± 5 % Material wire insulation PP Amount wires 3 Shore hardness wire insulation 70 ± 5 Shore D Ingredient freeness wire insulation lead-free, cadmium-free, CFC-free, halogen-free, silicone-free Amount strands (wire) 32	Conformity	
Table identification 230 Sable identification 230 Sable Type 3 Sacket Color gray Type of Certificate cURus Amount stranding 1 Stranding 3 wires twisted Vire arrangement brown, black, blue Traversing distance (C-track) 10 m @ 25 °C horizontal Sable weigth 26,4 g/m Material jacket PUR Shore hardness jacket 90 ± 5 Shore A Freedom from ingredients (jacket) lead-free, cadmium-free, CFC-free, halogen-free, silicone-free Duter-diameter (jacket) ± 5 % Material wire insulation PP Amount wires 3 Shore hardness wire insulation 70 ± 5 Shore D Ingredient freeness wire insulation lead-free, cadmium-free, CFC-free, halogen-free, silicone-free Amount strands (wire) 32	Product standard	DIN EN 61076-2-101 (M12). DIN EN 61076-2-114 (M8)
Cable identification 230 Cable Type 3 Cable Type 5 Cable Type 5 Cable Type 5 Cable Type 5 Cable Type 6 Cable Color Gray Cable Color Gray Cable Color Cable Cabl		
Cable Type 3 Jacket Color gray Type of Certificate cURus Amount stranding 1 Stranding 3 wires twisted Wrie arrangement brown, black, blue Traversing distance (C-track) 10 m @ 25 °C horizontal Cable weigth 26,4 g/m Material jacket PUR Shore hardness jacket 90 ± 5 Shore A Freedom from ingredients (jacket) lead-free, cadmium-free, CFC-free, halogen-free, silicone-free Waterial wire insulation PP Amount wires 3 Duter diameter (sheath) ± 5 % Shore hardness wire insulation 1,25 mm Duter diameter tolerance core insulation 5 % Shore hardness wire insulation 1 lead-free, cadmium-free, CFC-free, halogen-free, silicone-free Shore hardness wire insulation 1,25 mm Duter diameter tolerance core insulation 2 5 % Shore hardness wire insulation 1,25 Shore D Ingredient freeness wire insulation lead-free, cadmium-free, CFC-free, halogen-free, silicone-free Amount strands (wire) 32	·	
Jacket Color gray Type of Certificate cURus Amount stranding 1 Stranding 3 wires twisted brown, black, blue Traversing distance (C-track) 10 m @ 25 °C horizontal Cable weigth 26,4 g/m Material jacket PUR Shore hardness jacket 90 ± 5 Shore A Freedom from ingredients (jacket) lead-free, cadmium-free, CFC-free, halogen-free, silicone-free Duter-diameter (jacket) 4,1 mm Tolerance outer diameter (sheath) ± 5 % Material wire insulation PP Amount wires 3 Duter diameter tolerance core insulation 1,25 mm Duter diameter tolerance core insulation 70 ± 5 Shore D Ingredient freeness wire insulation lead-free, cadmium-free, CFC-free, halogen-free, silicone-free Amount strands (wire) 32		
CURUS Amount stranding Stranding 3 wires twisted brown, black, blue Traversing distance (C-track) 10 m @ 25 °C horizontal Cable weigth Acterial jacket PUR Shore hardness jacket 90 ± 5 Shore A Freedom from ingredients (jacket) Lead-free, cadmium-free, CFC-free, halogen-free, silicone-free Duter-diameter (jacket) Anount wires 3 Duter diameter insulation PP Amount wires 3 Duter diameter tolerance core insulation 70 ± 5 Shore D Ingredient freeness wire insulation Page 1,25 mm Lead-free, cadmium-free, CFC-free, halogen-free, silicone-free Amount strands (wire) 32	• • • • • • • • • • • • • • • • • • • •	
Amount stranding 1 Stranding 3 wires twisted brown, black, blue Traversing distance (C-track) 10 m @ 25 °C horizontal Cable weigth 26,4 g/m Material jacket PUR Shore hardness jacket 90 ± 5 Shore A Freedom from ingredients (jacket) lead-free, cadmium-free, CFC-free, halogen-free, silicone-free Duter-diameter (jacket) 4,1 mm Tolerance outer diameter (sheath) ± 5 % Material wire insulation PP Amount wires 3 Duter diameter insulation 1,25 mm Duter diameter tolerance core insulation 50 % Shore hardness wire insulation 70 ± 5 Shore D Ingredient freeness wire insulation lead-free, cadmium-free, CFC-free, halogen-free, silicone-free Amount strands (wire) 32		
Stranding 3 wires twisted brown, black, blue Traversing distance (C-track) 10 m @ 25 °C horizontal Cable weigth 26,4 g/m Material jacket PUR Shore hardness jacket 90 ± 5 Shore A Freedom from ingredients (jacket) lead-free, cadmium-free, CFC-free, halogen-free, silicone-free Duter-diameter (jacket) 4,1 mm Tolerance outer diameter (sheath) ± 5 % Material wire insulation PP Amount wires 3 Duter diameter insulation 1,25 mm Duter diameter tolerance core insulation ± 5 % Shore hardness wire insulation 70 ± 5 Shore D Ingredient freeness wire insulation lead-free, cadmium-free, CFC-free, halogen-free, silicone-free	<u> </u>	
brown, black, blue Traversing distance (C-track) 10 m @ 25 °C horizontal 26,4 g/m Material jacket PUR Shore hardness jacket 90 ± 5 Shore A Freedom from ingredients (jacket) Lead-free, cadmium-free, CFC-free, halogen-free, silicone-free Duter-diameter (jacket) Anount wires 3 Duter diameter insulation PP Anount wires 3 Duter diameter tolerance core insulation 1,25 mm Duter diameter tolerance core insulation 70 ± 5 Shore D Ingredient freeness wire insulation lead-free, cadmium-free, CFC-free, halogen-free, silicone-free Anount strands (wire) 32	<u> </u>	
Traversing distance (C-track) 10 m @ 25 °C horizontal 26,4 g/m Material jacket PUR Shore hardness jacket 90 ± 5 Shore A Freedom from ingredients (jacket) Lead-free, cadmium-free, CFC-free, halogen-free, silicone-free Duter-diameter (jacket) 4,1 mm Folerance outer diameter (sheath) 4 ± 5 % Material wire insulation PP Amount wires 3 Duter diameter insulation 1,25 mm Duter diameter tolerance core insulation 25 % Shore hardness wire insulation 70 ± 5 Shore D Ingredient freeness wire insulation lead-free, cadmium-free, CFC-free, halogen-free, silicone-free Amount strands (wire) 32		
Cable weigth 26,4 g/m Material jacket PUR Shore hardness jacket 90 ± 5 Shore A Freedom from ingredients (jacket) lead-free, cadmium-free, CFC-free, halogen-free, silicone-free Outer-diameter (jacket) 4,1 mm Folerance outer diameter (sheath) ± 5 % Material wire insulation PP Amount wires 3 Outer diameter insulation 1,25 mm Outer diameter tolerance core insulation ± 5 % Shore hardness wire insulation 70 ± 5 Shore D Ingredient freeness wire insulation lead-free, cadmium-free, CFC-free, halogen-free, silicone-free Amount strands (wire) 32	<u> </u>	
Material jacket PUR Shore hardness jacket 90 ± 5 Shore A Freedom from ingredients (jacket) lead-free, cadmium-free, CFC-free, halogen-free, silicone-free Duter-diameter (jacket) 4,1 mm Folerance outer diameter (sheath) ± 5 % Material wire insulation PP Amount wires 3 Duter diameter insulation 1,25 mm Duter diameter tolerance core insulation ± 5 % Shore hardness wire insulation 70 ± 5 Shore D Ingredient freeness wire insulation lead-free, cadmium-free, CFC-free, halogen-free, silicone-free Amount strands (wire) 32		`
Shore hardness jacket 90 ± 5 Shore A Freedom from ingredients (jacket) lead-free, cadmium-free, CFC-free, halogen-free, silicone-free Outer-diameter (jacket) 4,1 mm Folerance outer diameter (sheath) ± 5 % Material wire insulation PP Amount wires 3 Outer diameter insulation 1,25 mm Outer diameter tolerance core insulation ± 5 % Shore hardness wire insulation 70 ± 5 Shore D Ingredient freeness wire insulation lead-free, cadmium-free, CFC-free, halogen-free, silicone-free Amount strands (wire) 32		-
Freedom from ingredients (jacket) Lead-free, cadmium-free, CFC-free, halogen-free, silicone-free Louter-diameter (jacket) 4,1 mm Louter-diameter (sheath) ± 5 % Louter-diameter insulation PP Amount wires 3 Louter diameter insulation 1,25 mm Louter diameter tolerance core insulation 25 % Louter diameter tolerance core insulation 1,25 mm Louter diameter tolerance core insulation To ± 5 Shore D Lougedient freeness wire insulation Ingredient freeness wire insulation Amount strands (wire) 32	·	
Outer-diameter (jacket) Auterial wire insulation PP Amount wires 3 Outer diameter insulation 1,25 mm Outer diameter tolerance core insulation 25 % Shore hardness wire insulation 70 ± 5 Shore D Ingredient freeness wire insulation Amount strands (wire) 32	•	
Folerance outer diameter (sheath) ± 5 % Material wire insulation PP Amount wires 3 Duter diameter insulation 1,25 mm Duter diameter tolerance core insulation ± 5 % Shore hardness wire insulation 70 ± 5 Shore D Ingredient freeness wire insulation lead-free, cadmium-free, CFC-free, halogen-free, silicone-free Amount strands (wire) 32		· · · · · · · · · · · · · · · · · · ·
Material wire insulation PP Amount wires 3 Outer diameter insulation 1,25 mm Outer diameter tolerance core insulation ±5 % Shore hardness wire insulation 70 ± 5 Shore D Ingredient freeness wire insulation lead-free, cadmium-free, CFC-free, halogen-free, silicone-free Amount strands (wire) 32		
Amount wires 3 Outer diameter insulation 1,25 mm Outer diameter tolerance core insulation ± 5 % Shore hardness wire insulation 70 ± 5 Shore D Ingredient freeness wire insulation lead-free, cadmium-free, CFC-free, halogen-free, silicone-free Amount strands (wire) 32		
Duter diameter insulation 1,25 mm Duter diameter tolerance core insulation ± 5 % Shore hardness wire insulation 70 ± 5 Shore D Ingredient freeness wire insulation lead-free, cadmium-free, CFC-free, halogen-free, silicone-free Amount strands (wire) 32		
Duter diameter tolerance core insulation ± 5 % Shore hardness wire insulation 70 ± 5 Shore D Ingredient freeness wire insulation lead-free, cadmium-free, CFC-free, halogen-free, silicone-free Amount strands (wire) 32		
Shore hardness wire insulation 70 ± 5 Shore D ngredient freeness wire insulation lead-free, cadmium-free, CFC-free, halogen-free, silicone-free Amount strands (wire) 32		· · · · · · · · · · · · · · · · · · ·
ngredient freeness wire insulation lead-free, cadmium-free, CFC-free, halogen-free, silicone-free Amount strands (wire) 32		
Amount strands (wire) 32	Shore hardness wire insulation	
· /		
3:	Ingredient freeness wire insulation	
Diameter of single wires 0,1 mm	Amount strands (wire)	32

The information in this Product-PDF has been compiled with the utmost care. Liability for the correctness completeness and topicality of the information is restricted to gross negligence. Version: 2024-05-05



Conductor crosssection (wire)	0,25 mm ²
Material conductor wire	Stranded copper wire, bare
Conductor type (wire)	strand class 6
Nominal voltage AC max.	300 V
Current load capacity (standard)	to DIN VDE 0298-4
Current load capacity min. wire	4,5 A
Electrical resistance line constant wire	79 Ω/km @ 20 °C
AC withstand voltage (wire - wire)	2,5 kV @ 60 s
Power frequency withstand voltage (wire - jacket)	2,5 kV @ 60 s
Min. operating temperature (static)	-40 °C
Max. operating temperature (fixed)	80 °C / 90 °C @ 10000 h Operation
Operating temperature min. (dynamic)	-25 °C
Operating temperature max. (dynamic)	80 °C / 90 °C @ 10000 h Operation
Flame resistance	IEC 60332-2-2 UL 1581 § 1090 UL 1581 § 1100 FT2
chemical resistance	Good, application-related testing
Gasoline resistance	Good, application-related testing
Oil resistance	Good, application-related testing DIN EN 60811-404
Bending radius (fixed)	5 x Outer diameter
Bending radius (dynamic)	10 x Outer diameter
Travel speed (C-track)	10 Mio. @ 25 °C
No. of torsion cycles	2 Mio.
Torsion stress	± 180 °/m
Torsion speed	35 cycles/min