

M12 male 0° / M12 female 0° A-cod.

PUR AWG24+22 shielded vt UL/CSA+drag ch. 0.2m


DeviceNet, CANopen Male straight – female straight M12 – M12, 5-pole A-coded shielded

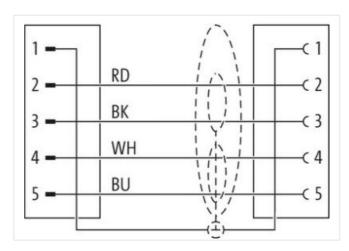
Plastic housings with good resistance against chemicals and oils.

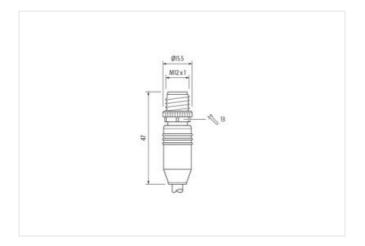
The resistance to aggressive media should be individually tested for your application. Further details on request. Further cable lengths on request.

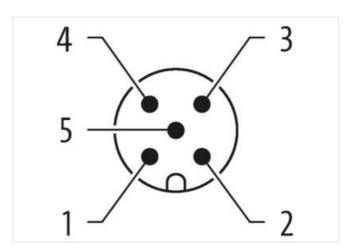
Link to Product

Illustration



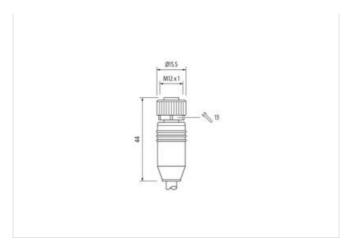


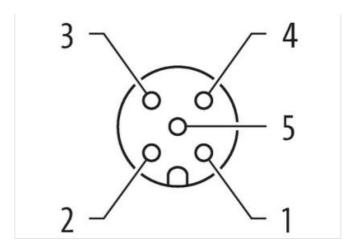






stay connected





Product may differ from Image



Cable length





0,2 m







Cable leligili	0,2 111
Side 1	
Tightening torque	0,6 Nm
Mounting method	inserted, screwed
Family construction form	M12
Thread	M12 x 1
Cable outlet	straight
Coding	A
Material	PUR
Width across flats	SW13
Degree of protection (EN IEC 60529)	IP65, IP66K, IP67
Side 2	
Tightening torque	0,6 Nm
Mounting method	inserted, screwed
Family construction form	M12
Thread	M12 x 1
Cable outlet	straight
Coding	A
Material	PUR
Width across flats	SW13
Commercial data	
ECLASS-6.0	27279218
ECLASS-6.1	27060307
ECLASS-7.0	27060307
ECLASS-8.0	27060307
ECLASS-9.0	27060307
ECLASS-10.1	27060307
ECLASS-11.1	27060307
ECLASS-12.0	27060307
ETIM-5.0	EC001855
customs tariff number	85444290
GTIN	4048879165068

The information in this Product-PDF has been compiled with the utmost care. Liability for the correctness completeness and topicality of the information is restricted to gross negligence. Version: 2024-05-03



stay connected

Packaging unit	1
Electrical data Supply	
Operating voltage AC max.	60 V
Operating voltage DC max.	60 V
Operating voltage AC (UL-listed)	30 V
Operating voltage DC (UL-listed)	30 V
Current operating per contact max.	4 A
Installation Connection	
Mounting set	M12 x 1
Device protection Electrical	
Additional condition protection degree	inserted, screwed
Pollution Degree	3
Rated surge voltage	1,5 kV
Material group (IEC 60664-1)	130 KV
,	
Mechanical data	94
Contour for corrugated hose	without
Mechanical data Material data	
Coating locking	Nickeled
Coating of fitting	nickel plated
Material gasket	FKM
Locking material	Zinc die-casting
Material screw connection	Zinc die-casting
Mechanical data Mounting data	
Mounting method	inserted, screwed, Shaking protection
Environmental characteristics Climatic	
Operating temperature min.	-25 °C
Operating temperature max.	85 °C
Additional condition temperature range	depending on cable quality
Important installation notes	
Note on strain relief	Protect the connectors by suitable measures from mechanical loads, e.g. by the usage of cable ties.
Note on bending radius	Attention: Observe the permissible bending radii when laying cables, as the IP protection class can be endangered by excessive bending forces.
Conformity	
Product standard	DIN EN 61076-2-101 (M12)
Installation Cable	
Cable identification	803
Jacket Color	violet
Type of Certificate	cURus
Amount stranding	1
Stranding	2 wires twisted
Amount stranding (type 2)	1
Stranding (type 2)	2 Stranded joints twisted
Cable shielding (type)	copper braid, tinned
Cable shielding (coverage)	65 %
Banding	Foil
Drain wire (cross-section)	22 AWG
wire arrangement	(white, blue), (black, red)
Traversing distance (C-track)	5 m
Cable weigth	63,12 g/m
Material jacket	PUR
Shore hardness jacket	90 ± 5 Shore A

The information in this Product-PDF has been compiled with the utmost care. Liability for the correctness completeness and topicality of the information is restricted to gross negligence. Version: 2024-05-03



stay connected

Outer-diameter (jacket) 6,9 mm Tolerance outer diameter (sheath) ± 5 % Material wire insulation PE Amount wires 2 Outer diameter insulation 2,1 mm Outer diameter tolerance core insulation ± 5 % Shore hardness wire insulation 64 ± 5 Shore D Ingredient freeness wire insulation lead-free, CFC-free, halogen-free Amount strands (wire) 19 Diameter of single wires 24 AWG Conductor crosssection (wire) 24 AWG Oralid virie (cross-section) 22 AWG Material conductor wire copper stranded wire, tinned Electrical function wire Data Material vire insulation (Data) PE Outer diameter wire insulation (Data) P. Tolerance outer diameter wire insulation (Data) 1.5 mm Tolerance outer diameter wire insulation (Data) 1.5 mm Tolerance outer diameter wire insulation (Data) 1.5 mm Tolerance outer diameter wire insulation (Data) 2.2 AWG Conductor crossessetion wire (Data) 2 Diameter of single wires (Data) 2.	
Material wire insulation PE Amount wires 2 Outer diameter insulation 2,1 mm Outer diameter tolerance core insulation ± 5 % Shore hardness wire insulation 64 ± 5 Shore D Ingredient freeness wire insulation lead-free, CFC-free, halogen-free Amount strands (wire) 19 Diameter of single wires 24 AWG Conductor crosssection (wire) 24 AWG Drain wire (cross-section) 22 AWG Material conductor wire copper stranded wire, tinned Electrical function wire Data Material wire insulation (Data) PE Outer diameter wire insulation (Data) 1,5 mm Tolerance outer diameter wire insulation (Data) lead-free, CFC-free, halogen-free Amount wires (Data) 2 Amount strands wire (Data) 19 Diameter of single wires (Data) 22 AWG Conductor crosssection wire (Data) 22 AWG Conductor crosssection wire (Data) 22 AWG Material conductor wire (Data) 20 Apper stranded wire, tinned Electrical function wire (Data) 20 Apper stranded wire, tinned Electrical function wire (Data) copper stranded wire, tinned Electrical function wire (Data) copper stranded wire, tinned Electrical	
Amount wires 2 Outer diameter insulation 2,1 mm Outer diameter tolerance core insulation ± 5 % Shore hardness wire insulation 64 ± 5 Shore D Ingredient freeness wire insulation lead-free, CFC-free, halogen-free Amount strands (wire) 19 Diameter of single wires 24 AWG Conductor cross-section (wire) 24 AWG Drain wire (cross-section) 22 AWG Material conductor wire copper stranded wire, tinned Electrical function wire Data Material wire insulation (Data) PE Outer diameter wire insulation (Data) 1,5 mm Tolerance outer diameter wire insulation (Data) 1,5 mm Tolerance outer diameter wire insulation (Data) lead-free, CFC-free, halogen-free Amount wires (Data) 2 Amount wires (Data) 19 Diameter of single wires (Data) 19 Diameter of single wires (Data) 22 AWG Conductor or wire (Data) 22 AWG Material conductor wire (Data) 22 AWG Conductor wire (Data) 20 per stranded wire, tinned Electrical function wire (Data) 20 per st	
Outer diameter insulation 2,1 mm Outer diameter tolerance core insulation ± 5 % Shore hardness wire insulation 64 ± 5 Shore D Ingredient freeness wire insulation lead-free, CFC-free, halogen-free Amount strands (wire) 19 Diameter of single wires 24 AWG Conductor cross-section (wire) 24 AWG Drain wire (cross-section) 22 AWG Material conductor wire copper stranded wire, tinned Electrical function wire Data Material wire insulation (Data) PE Outer diameter wire insulation (Data) 1,5 mm Tolerance outer diameter wire insulation (Data) 1,5 mm Tolerance outer diameter wire insulation (Data) ± 53 % Ingredient freeness wire insulation (Data) 1,5 mm Tolerance outer diameter wire insulation (Data) ± 2 Amount wires (Data) 2 Ingredient freeness wire insulation (Data) 19 Diameter of single wires (Data) 2 Conductor cross-section wire (Data) 22 AWG Conductor wire (Data) 20 AWG Material conductor wire (Data)	
Outer diameter tolerance core insulation ± 5 % Shore hardness wire insulation 64 ± 5 Shore D Ingredient freeness wire insulation lead-free, CFC-free, halogen-free Amount strands (wire) 19 Diameter of single wires 24 AWG Conductor crosssection (wire) 24 AWG Drain wire (cross-section) 22 AWG Material conductor wire copper stranded wire, tinned Electrical function wire Data Material wire insulation (Data) PE Outer diameter wire insulation (Data) 1,5 mm Tolerance outer diameter wire insulation (Data) 1,5 mm Tolerance outer diameter wire insulation (Data) 1ead-free, CFC-free, halogen-free Amount vires (Data) 2 Amount strands wire (Data) 19 Diameter of single wires (Data) 22 AWG Conductor crosssection wire (Data) 22 AWG Material conductor wire (Data) 22 AWG Nominal voltage AC max. 300 V Nominal voltage AC max. 300 V Current load capacity (standard) to DIN VDE 0298-4 Current load capacity min. Wire (Data) 6 A Electrical function	
Shore hardness wire insulation 64 ± 5 Shore D Ingredient freeness wire insulation lead-free, CFC-free, halogen-free Amount strands (wire) 19 Diameter of single wires 24 AWG Conductor crosssection (wire) 24 AWG Drain wire (cross-section) 22 AWG Material conductor wire copper stranded wire, tinned Electrical function wire Data Material wire insulation (Data) PE Outer diameter wire insulation (Data) PE Outer diameter wire insulation (Data) 1,5 mm Tolerance outer diameter wire insulation (Data) 1,5 mm Tolerance outer diameter wire insulation (Data) lead-free, CFC-free, halogen-free Amount strands wire (Data) 2 Amount strands wire (Data) 2 Diameter of single wires (Data) 22 AWG Conductor crosssection wire (Data) 22 AWG Material conductor wire (Data) copper stranded wire, tinned Electrical function wire (Data) copper stranded wire, tinned Electrical function wire (data) Power Nominal voltage AC max. 300 V Current load capacity (standard) to DIN VDE 0298-4	
Shore hardness wire insulation 64 ± 5 Shore D Ingredient freeness wire insulation lead-free, CFC-free, halogen-free Amount strands (wire) 19 Diameter of single wires 24 AWG Conductor crosssection (wire) 24 AWG Drain wire (cross-section) 22 AWG Material conductor wire copper stranded wire, tinned Electrical function wire Data Material wire insulation (Data) PE Outer diameter wire insulation (Data) PE Outer diameter wire insulation (Data) 1,5 mm Tolerance outer diameter wire insulation (Data) 1,5 mm Tolerance outer diameter wire insulation (Data) lead-free, CFC-free, halogen-free Amount strands wire (Data) 2 Amount strands wire (Data) 2 Diameter of single wires (Data) 22 AWG Conductor crosssection wire (Data) 22 AWG Material conductor wire (Data) copper stranded wire, tinned Electrical function wire (Data) copper stranded wire, tinned Electrical function wire (data) Power Nominal voltage AC max. 300 V Current load capacity (standard) to DIN VDE 0298-4	
Ingredient freeness wire insulation lead-free, CFC-free, halogen-free Amount strands (wire) 19 Diameter of single wires 24 AWG Conductor crosssection (wire) 24 AWG Drain wire (cross-section) 22 AWG Material conductor wire copper stranded wire, tinned Electrical function wire Data Material wire insulation (Data) PE Outer diameter wire insulation (Data) 1,5 mm Tolerance outer diameter wire insulation (Data) ± 53 % Ingredient freeness wire insulation (Data) lead-free, CFC-free, halogen-free Amount wires (Data) 2 Amount strands wire (Data) 19 Diameter of single wires (Data) 22 AWG Conductor crosssection wire (Data) 22 AWG Material conductor wire (Data) copper stranded wire, tinned Electrical function wire (data) Power Nominal voltage AC max. 300 V Current load capacity (standard) to DIN VDE 0298-4 Current load capacity min. wire 4,5 A Current load capacity min. wire Data Electrical function wire (Data) Power Characteristic impedance 120 Ω ± 10 % @ 1 MHz Electrical resistance line constant wire 78 Ω/km Electrical resistance line constant wire 78 Ω/km Electrical resistance lone constant wire 78 Ω/km Electrical resistance coating wire (Data) 54 Ω/km Electrical resistance coating wire (Data) 54 Ω/km Electrical resistance coating wire (Data) 54 Ω/km	
Amount strands (wire) Diameter of single wires 24 AWG Conductor crosssection (wire) 22 AWG Drain wire (cross-section) 22 AWG Material conductor wire Data Material wire insulation (Data) PE Outer diameter wire insulation (Data) 1,5 mm Tolerance outer diameter wire insulation (Data) Ingredient freeness wire insulation (Data) Amount wires (Data) Diameter of single wires (Data) Conductor crosssection wire (Data) Diameter of single wires (Data) Conductor wire (Data) Diameter of single wires (Data) Conductor wire (Data) Diameter of single wires (Data) Diameter of single wires (Data) Conductor wire (Data) Diameter of single wires (Data) Copper stranded wire, tinned Electrical function wire (Data) Copper stranded wire, tinned Electrical function wire (Data) Current load capacity (standard) to DIN NDE 0298-4 Current load capacity min. wire 4,5 A Current load capacity min. wire Data Electrical function wire Data Electrical function wire (Data) Power Characteristic impedance 120 Ω ± 10 % @ 1 MHz Electrical resistance line constant wire 78 Ω/km Electrical resistance lone constant wire 78 Ω/km Electrical resistance coating wire (Data) 54 Ω/km Electrical resistance coating wire (Data) 54 Ω/km	
Diameter of single wires 24 AWG Conductor crosssection (wire) 24 AWG Drain wire (cross-section) 22 AWG Material conductor wire copper stranded wire, tinned Electrical function wire Data Material wire insulation (Data) PE Outer diameter wire insulation (Data) 1,5 mm Tolerance outer diameter wire insulation (Data) lead-free, CFC-free, halogen-free Amount wires (Data) 2 Amount strands wire (Data) 19 Diameter of single wires (Data) 22 AWG Conductor crosssection wire (Data) 22 AWG Conductor crosssection wire (Data) 22 AWG Electrical function wire (data) Power Nominal voltage AC max. 300 V Current load capacity min. wire 4,5 A Current load capacity min. wire (Data) 6 A Electrical function wire (data) Power Characteristic impedance 120 Ω ± 10 % @ 1 MHz Electrical function wire (data) Power Characteristic impedance 120 Ω ± 10 % @ 1 MHz Electrical resistance line constant wire 78 Ω/km Electrical resistance coating wire (Data) 54 Ω/km	
Conductor crosssection (wire) 24 AWG Drain wire (cross-section) 22 AWG Material conductor wire copper stranded wire, tinned Electrical function wire Data Material wire insulation (Data) PE Outer diameter wire insulation (Data) 1,5 mm Tolerance outer diameter wire insulation (Data) 1,5 mm Tolerance outer diameter wire insulation (Data) lead-free, CFC-free, halogen-free Amount wires (Data) 2 Amount strands wire (Data) 19 Diameter of single wires (Data) 22 AWG Conductor crosssection wire (Data) 22 AWG Conductor wire (Data) copper stranded wire, tinned Electrical function wire (data) Power Nominal voltage AC max. 300 V Current load capacity (standard) to DIN VDE 0298-4 Current load capacity min. wire 4,5 A Current load capacity min. wire (Data) 6 A Electrical function wire (data) Power Characteristic impedance 120 Ω ± 10 % @ 1 MHz Electrical resistance line constant wire 78 Ω/km Electrical resistance locating wire (Data) 54 Ω/km <	
Drain wire (cross-section) 22 AWG Material conductor wire copper stranded wire, tinned Electrical function wire Data Material wire insulation (Data) PE Outer diameter wire insulation (Data) 1,5 mm Tolerance outer diameter wire insulation (Data) ± 53 % Ingredient freeness wire insulation (Data) lead-free, CFC-free, halogen-free Amount wires (Data) 2 Amount strands wire (Data) 19 Diameter of single wires (Data) 22 AWG Conductor crosssection wire (Data) 22 AWG Material conductor wire (Data) copper stranded wire, tinned Electrical function wire (data) Power Nominal voltage AC max. 300 V Current load capacity (standard) to DIN VDE 0298-4 Current load capacity min. wire 4,5 A Current load capacity min. wire (Data) 6 A Electrical function wire (data) Power Characteristic impedance 120 Ω ± 10 % @ 1 MHz Electrical resistance line constant wire 78 Ω/km Electrical resistance coating wire (Data) 54 Ω/km AC withstand voltage (wire - wire) 2 kV @ 60 s <	
Material conductor wire copper stranded wire, tinned Electrical function wire Data Material wire insulation (Data) PE Outer diameter wire insulation (Data) 1,5 mm Tolerance outer diameter wire insulation (Data) ± 53 % Ingredient freeness wire insulation (Data) lead-free, CFC-free, halogen-free Amount wires (Data) 2 Amount strands wire (Data) 19 Diameter of single wires (Data) 22 AWG Conductor crosssection wire (Data) 22 AWG Material conductor wire (Data) copper stranded wire, tinned Electrical function wire (data) Power Nominal voltage AC max. 300 V Current load capacity fatandard) to DIN VDE 0298-4 Current load capacity min. wire 4,5 A Current load capacity min. Wire (Data) 6 A Electrical function wire Data Electrical function wire (data) Power Characteristic impedance 120 Ω ± 10 % @ 1 MHz Electrical resistance line constant wire 78 Ω/km Electrical resistance coating wire (Data) 54 Ω/km AC withstand voltage (wire - wire) 2 kV @ 60 s <td></td>	
Electrical function wire Data Material wire insulation (Data) PE Outer diameter wire insulation (Data) 1,5 mm Tolerance outer diameter wire insulation (data) ± 53 % Ingredient freeness wire insulation (Data) lead-free, CFC-free, halogen-free Amount wires (Data) 2 Amount strands wire (Data) 19 Diameter of single wires (Data) 22 AWG Conductor crosssection wire (Data) 22 AWG Material conductor wire (Data) copper stranded wire, tinned Electrical function wire (data) Power Nominal voltage AC max. 300 V Current load capacity (standard) to DIN VDE 0298-4 Current load capacity min. wire 4,5 A Current load capacity min. Wire (Data) 6 A Electrical function wire (data) Power Characteristic impedance 120 Ω ± 10 % @ 1 MHz Electrical resistance line constant wire 78 Ω/km Electrical resistance coating wire (Data) 54 Ω/km AC withstand voltage (wire - wire) 2 kV @ 60 s	
Material wire insulation (Data) PE Outer diameter wire insulation (Data) 1,5 mm Tolerance outer diameter wire insulation (data) \pm 53 % Ingredient freeness wire insulation (Data) lead-free, CFC-free, halogen-free Amount wires (Data) 2 Amount strands wire (Data) 19 Diameter of single wires (Data) 22 AWG Conductor crosssection wire (Data) 22 AWG Material conductor wire (Data) copper stranded wire, tinned Electrical function wire (data) Power Nominal voltage AC max. 300 V Current load capacity (standard) to DIN VDE 0298-4 Current load capacity min. wire 4,5 A Current load capacity min. Wire (Data) 6 A Electrical function wire (data) Power Electrical function wire (Data) 6 A Electrical function wire 0 Data Electrical function wire (Data) Power Characteristic impedance 0 120 0 0 1 MHz Electrical resistance line constant wire 0 78 0 /km Electrical resistance coating wire (Data) 54 0 /km Electrical resistance owire) 2 kV 0 60 s	
Outer diameter wire insulation (Data) 1,5 mm Tolerance outer diameter wire insulation (data) ± 53 % Ingredient freeness wire insulation (Data) lead-free, CFC-free, halogen-free Amount wires (Data) 2 Amount strands wire (Data) 19 Diameter of single wires (Data) 22 AWG Conductor crosssection wire (Data) 22 AWG Material conductor wire (Data) copper stranded wire, tinned Electrical function wire (data) Power Nominal voltage AC max. 300 V Current load capacity (standard) to DIN VDE 0298-4 Current load capacity min. wire 4,5 A Current load capacity min. Wire (Data) 6 A Electrical function wire Data Electrical function wire (data) Power Characteristic impedance 120 Ω ± 10 % @ 1 MHz Electrical resistance line constant wire 78 Ω/km Electrical resistance coating wire (Data) 54 Ω/km AC withstand voltage (wire - wire) 2 kV @ 60 s	
Tolerance outer diameter wire insulation (data) ± 53 % Ingredient freeness wire insulation (Data) lead-free, CFC-free, halogen-free Amount wires (Data) 2 Amount strands wire (Data) 19 Diameter of single wires (Data) 22 AWG Conductor crosssection wire (Data) 22 AWG Material conductor wire (Data) copper stranded wire, tinned Electrical function wire (data) Power Nominal voltage AC max. 300 V Current load capacity (standard) to DIN VDE 0298-4 Current load capacity min. wire 4,5 A Current load capacity min. Wire (Data) 6 A Electrical function wire (data) Power Data Electrical function wire (data) Power Electrical function wire (data) Power Characteristic impedance 120 Ω ± 10 % @ 1 MHz Electrical resistance line constant wire 78 Ω/km Electrical resistance coating wire (Data) 54 Ω/km AC withstand voltage (wire - wire) 2 kV @ 60 s	
Ingredient freeness wire insulation (Data) lead-free, CFC-free, halogen-free Amount wires (Data) 2 Amount strands wire (Data) 19 Diameter of single wires (Data) 22 AWG Conductor crosssection wire (Data) 22 AWG Material conductor wire (Data) copper stranded wire, tinned Electrical function wire (data) Power Nominal voltage AC max. 300 V Current load capacity (standard) to DIN VDE 0298-4 Current load capacity min. wire 4,5 A Current load capacity min. Wire (Data) 6 A Electrical function wire Data Electrical function wire (data) Power Characteristic impedance 120 Ω ± 10 % @ 1 MHz Electrical resistance line constant wire 78 Ω/km Electrical resistance coating wire (Data) 54 Ω/km AC withstand voltage (wire - wire) 2 kV @ 60 s	
Amount wires (Data) 2 Amount strands wire (Data) 19 Diameter of single wires (Data) 22 AWG Conductor crosssection wire (Data) 22 AWG Material conductor wire (Data) copper stranded wire, tinned Electrical function wire (data) Power Nominal voltage AC max. 300 V Current load capacity (standard) to DIN VDE 0298-4 Current load capacity min. wire 4,5 A Current load capacity min. Wire (Data) 6 A Electrical function wire (data) Power Electrical function wire (data) Power Electrical resistance line constant wire 78 Ω /km Electrical resistance coating wire (Data) 54 Ω /km AC withstand voltage (wire - wire) 2 kV @ 60 s	
Amount strands wire (Data) Diameter of single wires (Data) Conductor crosssection wire (Data) Material conductor wire (Data) Electrical function wire (data) Nominal voltage AC max. Current load capacity (standard) Current load capacity min. wire 4,5 A Current load capacity min. Wire (Data) Electrical function wire Data Electrical function wire Data Electrical function wire (data) Power Data Electrical function wire (Data) Electrical function wire (Data) Fower Characteristic impedance 120 Ω ± 10 % @ 1 MHz Electrical resistance line constant wire The Morking of the Mine (Data) AC withstand voltage (wire - wire) 2 kV @ 60 s	
Diameter of single wires (Data) 22 AWG Conductor crosssection wire (Data) 22 AWG Material conductor wire (Data) copper stranded wire, tinned Electrical function wire (data) Power Nominal voltage AC max. 300 V Current load capacity (standard) to DIN VDE 0298-4 Current load capacity min. wire 4,5 A Current load capacity min. Wire (Data) 6 A Electrical function wire Data Electrical function wire (data) Power Characteristic impedance 120 $\Omega \pm 10$ % @ 1 MHz Electrical resistance line constant wire $\pi \times 100$ MHz Electrical resistance coating wire (Data) 54 Ω / km AC withstand voltage (wire - wire) 2 kV @ 60 s	
Conductor crosssection wire (Data) 22 AWG Material conductor wire (Data) copper stranded wire, tinned Electrical function wire (data) Power Nominal voltage AC max. 300 V Current load capacity (standard) to DIN VDE 0298-4 Current load capacity min. wire 4,5 A Current load capacity min. Wire (Data) 6 A Electrical function wire Data Electrical function wire (data) Power Characteristic impedance 120 Ω ± 10 % @ 1 MHz Electrical resistance line constant wire 78 Ω/km Electrical resistance coating wire (Data) 54 Ω/km AC withstand voltage (wire - wire) 2 kV @ 60 s	
Material conductor wire (Data) copper stranded wire, tinned Electrical function wire (data) Power Nominal voltage AC max. 300 V Current load capacity (standard) to DIN VDE 0298-4 Current load capacity min. wire 4,5 A Current load capacity min. Wire (Data) 6 A Electrical function wire Data Electrical function wire (data) Power Characteristic impedance 120 $\Omega \pm 10\% $ MHz Electrical resistance line constant wire 78 Ω /km Electrical resistance coating wire (Data) 54 Ω /km AC withstand voltage (wire - wire) 2 kV @ 60 s	
Electrical function wire (data) Power Nominal voltage AC max. 300 V Current load capacity (standard) to DIN VDE 0298-4 Current load capacity min. wire 4,5 A Current load capacity min. Wire (Data) 6 A Electrical function wire Data Electrical function wire (data) Power Characteristic impedance 120 Ω ± 10 % @ 1 MHz Electrical resistance line constant wire 78 Ω /km Electrical resistance coating wire (Data) 54 Ω /km AC withstand voltage (wire - wire) 2 kV @ 60 s	
Nominal voltage AC max. 300 V Current load capacity (standard) to DIN VDE 0298-4 Current load capacity min. wire 4,5 A Current load capacity min. Wire (Data) 6 A Electrical function wire Data Electrical function wire (data) Power Characteristic impedance 120 Ω ± 10 % @ 1 MHz Electrical resistance line constant wire 78 Ω /km Electrical resistance coating wire (Data) 54 Ω /km AC withstand voltage (wire - wire) 2 kV @ 60 s	
Current load capacity (standard) to DIN VDE 0298-4 Current load capacity min. wire 4,5 A Current load capacity min. Wire (Data) 6 A Electrical function wire Data Electrical function wire (data) Power Characteristic impedance 120 Ω ± 10 % @ 1 MHz Electrical resistance line constant wire 78 Ω /km Electrical resistance coating wire (Data) 54 Ω /km AC withstand voltage (wire - wire) 2 kV @ 60 s	
Current load capacity min. wire 4,5 A Current load capacity min. Wire (Data) 6 A Electrical function wire Data Electrical function wire (data) Power Characteristic impedance 120 $\Omega \pm 10\% @ 1$ MHz Electrical resistance line constant wire 78 Ω /km Electrical resistance coating wire (Data) 54 Ω /km AC withstand voltage (wire - wire) 2 kV @ 60 s	
Current load capacity min. Wire (Data) 6 A Electrical function wire Data Electrical function wire (data) Power Characteristic impedance $120 \Omega \pm 10 \% @ 1 \text{ MHz}$ Electrical resistance line constant wire $78 \Omega/\text{km}$ Electrical resistance coating wire (Data) $54 \Omega/\text{km}$ AC withstand voltage (wire - wire) $2 \text{ kV } @ 60 \text{ s}$	
Electrical function wire Data Electrical function wire (data) Power Characteristic impedance $120 \Omega \pm 10 \% @ 1 \text{ MHz}$ Electrical resistance line constant wire $78 \Omega / \text{km}$ Electrical resistance coating wire (Data) $54 \Omega / \text{km}$ AC withstand voltage (wire - wire) $2 \text{ kV} @ 60 \text{ s}$	
Electrical function wire (data) Power Characteristic impedance 120 Ω ± 10 % @ 1 MHz Electrical resistance line constant wire 78 Ω /km Electrical resistance coating wire (Data) 54 Ω /km AC withstand voltage (wire - wire) 2 kV @ 60 s	
Characteristic impedance $120 \Omega \pm 10 \% @ 1 \text{ MHz}$ Electrical resistance line constant wire $78 \Omega/\text{km}$ Electrical resistance coating wire (Data) $54 \Omega/\text{km}$ AC withstand voltage (wire - wire) $2 \text{ kV } @ 60 \text{ s}$	
Electrical resistance line constant wire 78 Ω /km Electrical resistance coating wire (Data) 54 Ω /km AC withstand voltage (wire - wire) 2 kV @ 60 s	
Electrical resistance line constant wire 78 Ω /km Electrical resistance coating wire (Data) 54 Ω /km AC withstand voltage (wire - wire) 2 kV @ 60 s	
Electrical resistance coating wire (Data) 54 Ω /km AC withstand voltage (wire - wire) 2 kV @ 60 s	
AC withstand voltage (wire - wire) 2 kV @ 60 s	
Electric capacitance 40000 pF/km	
AC withstand voltage (wire - shield) 2 kV @ 60 s	
Min. operating temperature (static) -40 °C	
Max. operating temperature (static) 40 °C	
Operating temperature min. (dynamic) -30 °C	
Operating temperature max. (dynamic) 70 °C	
Flame resistance UL 1581 § 1100 FT2 IEC 60332-2-2 UL 1581 § 1090	
chemical resistance Good, application-related testing	
Gasoline resistance Good, application-related testing	
Oil resistance DIN EN 60811-404 Good, application-related testing	
Bending radius (installation) x Outer diameter	
Bending radius (fixed) 6 x Outer diameter	
Bending radius (dynamic) 10 x Outer diameter	
Travel speed (C-track) 1 Mio.	
No. of torsion cycles 2 Mio.	
Torsion stress ± 30 °/m	
Torsion speed 35 cycles/min	