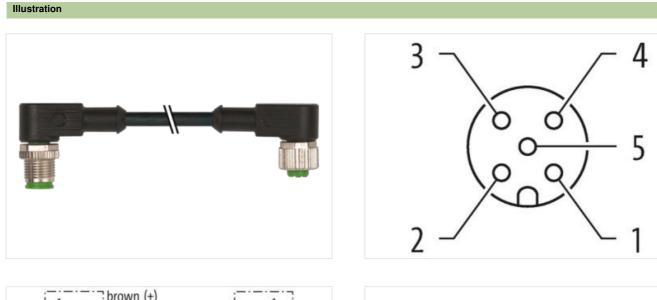


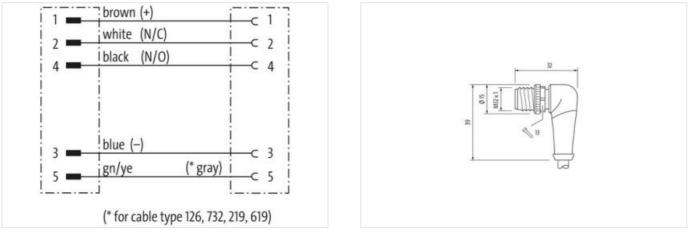
M12 male 90° / M12 female 90° A-cod.

PVC 5x0.34 bk UL/CSA 9m

Male 90° – female 90° M12 – M12, 5-pole Art-No. 7005 - M12 Lite - (plastic hexagonal screw) on request Plastic housings with good resistance against chemicals and oils. The resistance to aggressive media should be individually tested for your application. Further details on request. Further cable lengths on request.

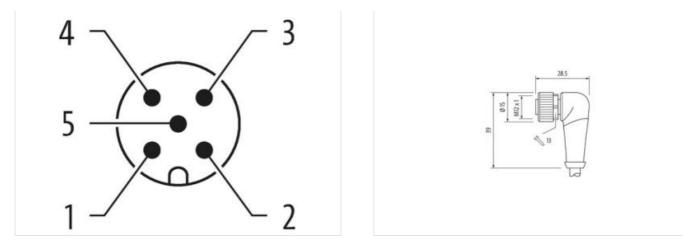
Link to Product





The information in this Product-PDF has been compiled with the utmost care. Liability for the correctness completeness and topicality of the information is restricted to gross negligence. Version: 2024-05-01





Product may differ from Image



Cable length	9 m
Side 1	
Tightening torque	0,6 Nm
Mounting method	inserted, screwed
Family construction form	M12
Thread	M12 x 1
suitable for corrugated tube (internal $Ø$)	10 mm
Coding	A
Material	PUR
Width across flats	SW13
Degree of protection (EN IEC 60529)	IP66K, IP67
Side 2	
Tightening torque	0,6 Nm
Mounting method	inserted, screwed
Family construction form	M12
Thread	M12 x 1
suitable for corrugated tube (internal $Ø$)	10 mm
Coding	A
Material	PUR
Width across flats	SW13
Degree of protection (EN IEC 60529)	IP66K, IP67
Commercial data	
ECLASS-6.0	27279218
ECLASS-7.0	27279218
ECLASS-8.0	27279218
ECLASS-9.0	27060311
ECLASS-10.1	27060311
ECLASS-11.1	27060311
ECLASS-12.0	27060311
ETIM-5.0	EC001855
customs tariff number	85444290
GTIN	4048879710589
Packaging unit	1

The information in this Product-PDF has been compiled with the utmost care. Liability for the correctness completeness and topicality of the information is restricted to gross negligence. Version: 2024-05-01



Electrical data | Supply

Electrical data Supply	
Operating voltage AC max.	125 V
Operating voltage DC max.	125 V
Operating voltage AC (UL-listed)	30 V
Operating voltage DC (UL-listed)	30 V
Current operating per contact max.	4 A
Installation Connection	
Mounting set	M12 x 1
Device protection Electrical	
Additional condition protection degree	inserted, screwed
Pollution Degree	3
Material group (IEC 60664-1)	
Mechanical data Material data	
Coating locking	Nickeled
Coating of fitting	nickel plated
Locking material	Zinc die-casting
Material screw connection	Zinc die-casting
	Line die-baseng
Mechanical data Mounting data	
Mounting method	inserted, screwed, Shaking protection
Environmental characteristics Climatic	
Operating temperature min.	-25 °C
Operating temperature max.	85 °C
Additional condition temperature range	depending on cable quality
Important installation notes	
Note on strain relief	Protect the connectors by suitable measures from mechanical loads, e.g. by the usage of cable ties.
Note on strain relief Note on bending radius	Protect the connectors by suitable measures from mechanical loads, e.g. by the usage of cable ties. Attention: Observe the permissible bending radii when laying cables, as the IP protection class can be endangered by excessive bending forces.
	Attention: Observe the permissible bending radii when laying cables, as the IP protection class can be
Note on bending radius	Attention: Observe the permissible bending radii when laying cables, as the IP protection class can be
Note on bending radius Installation Cable	Attention: Observe the permissible bending radii when laying cables, as the IP protection class can be endangered by excessive bending forces.
Note on bending radius Installation Cable Cable identification	Attention: Observe the permissible bending radii when laying cables, as the IP protection class can be endangered by excessive bending forces.
Note on bending radius Installation Cable Cable identification Cable Type	Attention: Observe the permissible bending radii when laying cables, as the IP protection class can be endangered by excessive bending forces. 615 1
Note on bending radius Installation Cable Cable identification Cable Type Jacket Color	Attention: Observe the permissible bending radii when laying cables, as the IP protection class can be endangered by excessive bending forces. 615 1 black
Note on bending radius Installation Cable Cable identification Cable Type Jacket Color Type of Certificate	Attention: Observe the permissible bending radii when laying cables, as the IP protection class can be endangered by excessive bending forces. 615 1 black cURus
Note on bending radius Installation Cable Cable identification Cable Type Jacket Color Type of Certificate Amount stranding	Attention: Observe the permissible bending radii when laying cables, as the IP protection class can be endangered by excessive bending forces. 615 1 black cURus 1
Note on bending radius Installation Cable Cable identification Cable Type Jacket Color Type of Certificate Amount stranding Stranding Filler	Attention: Observe the permissible bending radii when laying cables, as the IP protection class can be endangered by excessive bending forces. 615 1 black cURus 1 5 wires around Core filler twisted
Note on bending radius Installation Cable Cable identification Cable Type Jacket Color Type of Certificate Amount stranding Stranding Filler wire arrangement	Attention: Observe the permissible bending radii when laying cables, as the IP protection class can be endangered by excessive bending forces. 615 1 black cURus 1 5 wires around Core filler twisted yes
Note on bending radius Installation Cable Cable identification Cable Type Jacket Color Type of Certificate Amount stranding Stranding Filler wire arrangement Cable weigth	Attention: Observe the permissible bending radii when laying cables, as the IP protection class can be endangered by excessive bending forces. 615 1 black cURus 1 5 wires around Core filler twisted yes brown, black, blue, white, green-yellow
Note on bending radius Installation Cable Cable identification Cable Type Jacket Color Type of Certificate Amount stranding Stranding Filler wire arrangement Cable weigth	Attention: Observe the permissible bending radii when laying cables, as the IP protection class can be endangered by excessive bending forces. 615 1 black cURus 1 5 wires around Core filler twisted yes brown, black, blue, white, green-yellow 48,4 g/m
Note on bending radius Installation Cable Cable identification Cable Type Jacket Color Type of Certificate Amount stranding Stranding Filler wire arrangement Cable weigth Material jacket	Attention: Observe the permissible bending radii when laying cables, as the IP protection class can be endangered by excessive bending forces. 615 1 black cURus 1 5 wires around Core filler twisted yes brown, black, blue, white, green-yellow 48,4 g/m PVC
Note on bending radius Installation Cable Cable identification Cable Type Jacket Color Type of Certificate Amount stranding Stranding Filler wire arrangement Cable weigth Material jacket Shore hardness jacket	Attention: Observe the permissible bending radii when laying cables, as the IP protection class can be endangered by excessive bending forces. 615 1 black cURus 1 5 wires around Core filler twisted yes brown, black, blue, white, green-yellow 48,4 g/m PVC 85 ± 5 Shore A
Note on bending radius Installation Cable Cable identification Cable Type Jacket Color Type of Certificate Amount stranding Stranding Filler wire arrangement Cable weigth Material jacket Shore hardness jacket Freedom from ingredients (jacket) Outer-diameter (jacket)	Attention: Observe the permissible bending radii when laying cables, as the IP protection class can be endangered by excessive bending forces. 615 1 black cURus 1 5 wires around Core filler twisted yes brown, black, blue, white, green-yellow 48,4 g/m PVC 85 ± 5 Shore A lead-free, cadmium-free, CFC-free, silicone-free
Note on bending radius Installation Cable Cable identification Cable Type Jacket Color Type of Certificate Amount stranding Stranding Filler wire arrangement Cable weigth Material jacket Shore hardness jacket Freedom from ingredients (jacket)	Attention: Observe the permissible bending radii when laying cables, as the IP protection class can be endangered by excessive bending forces. 615 1 black cURus 1 5 wires around Core filler twisted yes brown, black, blue, white, green-yellow 48,4 g/m PVC 85 ± 5 Shore A lead-free, cadmium-free, CFC-free, silicone-free 5,2 mm
Note on bending radius Installation Cable Cable identification Cable Type Jacket Color Type of Certificate Amount stranding Stranding Filler wire arrangement Cable weigth Material jacket Shore hardness jacket Freedom from ingredients (jacket) Outer-diameter (jacket) Tolerance outer diameter (sheath)	Attention: Observe the permissible bending radii when laying cables, as the IP protection class can be endangered by excessive bending forces. 615 1 black cURus 1 5 wires around Core filler twisted yes brown, black, blue, white, green-yellow 48,4 g/m PVC 85 ± 5 Shore A lead-free, cadmium-free, CFC-free, silicone-free 5,2 mm ± 5 %
Note on bending radius Installation Cable Cable identification Cable Type Jacket Color Type of Certificate Amount stranding Stranding Filler wire arrangement Cable weigth Material jacket Shore hardness jacket Freedom from ingredients (jacket) Outer-diameter (jacket) Tolerance outer diameter (sheath) Material wire insulation	Attention: Observe the permissible bending radii when laying cables, as the IP protection class can be endangered by excessive bending forces. 615 1 black cURus 1 5 wires around Core filler twisted yes brown, black, blue, white, green-yellow 48,4 g/m PVC 85 ± 5 Shore A lead-free, cadmium-free, CFC-free, silicone-free 5,2 mm ± 5 % PVC
Note on bending radius Installation Cable Cable identification Cable Type Jacket Color Type of Certificate Amount stranding Stranding Filler wire arrangement Cable weigth Material jacket Shore hardness jacket Freedom from ingredients (jacket) Outer-diameter (jacket) Tolerance outer diameter (sheath) Material wire insulation Amount wires	Attention: Observe the permissible bending radii when laying cables, as the IP protection class can be endangered by excessive bending forces. 615 1 black cURus 1 5 wires around Core filler twisted yes brown, black, blue, white, green-yellow 48,4 g/m PVC 85 ± 5 Shore A lead-free, cadmium-free, CFC-free, silicone-free 5,2 mm ± 5 % PVC 5
Note on bending radius Installation Cable Cable identification Cable Type Jacket Color Type of Certificate Amount stranding Stranding Filler wire arrangement Cable weigth Material jacket Shore hardness jacket Freedom from ingredients (jacket) Outer-diameter (jacket) Tolerance outer diameter (sheath) Material wire insulation Amount wires Outer diameter insulation	Attention: Observe the permissible bending radii when laying cables, as the IP protection class can be endangered by excessive bending forces. 615 1 black cURus 1 5 wires around Core filler twisted yes brown, black, blue, white, green-yellow 48,4 g/m PVC 85 ± 5 Shore A lead-free, cadmium-free, CFC-free, silicone-free 5,2 mm ± 5 % PVC 5 1,25 mm
Note on bending radius Installation Cable Cable identification Cable Type Jacket Color Type of Certificate Amount stranding Stranding Filler wire arrangement Cable weigth Material jacket Shore hardness jacket Freedom from ingredients (jacket) Outer-diameter (jacket) Tolerance outer diameter (sheath) Material wire insulation Amount wires Outer diameter insulation Outer diameter tolerance core insulation	Attention: Observe the permissible bending radii when laying cables, as the IP protection class can be endangered by excessive bending forces. 615 1 black cURus 1 5 wires around Core filler twisted yes brown, black, blue, white, green-yellow 48,4 g/m PVC 85 ± 5 Shore A lead-free, cadmium-free, CFC-free, silicone-free 5,2 mm ± 5 % PVC 5 1,25 mm ± 5 %
Note on bending radius Installation Cable Cable identification Cable Type Jacket Color Type of Certificate Amount stranding Stranding Filler wire arrangement Cable weigth Material jacket Shore hardness jacket Freedom from ingredients (jacket) Outer-diameter (jacket) Tolerance outer diameter (sheath) Material wire insulation Amount wires Outer diameter tolerance core insulation Shore hardness wire insulation	Attention: Observe the permissible bending radii when laying cables, as the IP protection class can be endangered by excessive bending forces. 615 1 black cURus 1 5 wires around Core filler twisted yes brown, black, blue, white, green-yellow 48,4 g/m PVC 85 ± 5 Shore A lead-free, cadmium-free, CFC-free, silicone-free 5,2 mm ± 5 % PVC 5 1,25 mm ± 5 % PVC 5 1,25 mm ± 5 % PVC 5 1,25 mm ± 5 %
Note on bending radius Installation Cable Cable identification Cable Type Jacket Color Type of Certificate Amount stranding Stranding Filler wire arrangement Cable weigth Material jacket Shore hardness jacket Freedom from ingredients (jacket) Outer-diameter (jacket) Tolerance outer diameter (sheath) Material wire insulation Amount wires Outer diameter tolerance core insulation Shore hardness wire insulation	Attention: Observe the permissible bending radii when laying cables, as the IP protection class can be endangered by excessive bending forces. 615 1 black cURus 1 5 wires around Core filler twisted yes brown, black, blue, white, green-yellow 48,4 g/m PVC 85 ± 5 Shore A lead-free, cadmium-free, CFC-free, silicone-free 5,2 mm ± 5 % PVC 5 1,25 mm ± 5 % PVC 5 1,25 mm ± 5 % 45 ± 5 Shore D good machinability
Note on bending radius Installation Cable Cable identification Cable Type Jacket Color Type of Certificate Amount stranding Stranding Filler wire arrangement Cable weigth Material jacket Shore hardness jacket Freedom from ingredients (jacket) Outer-diameter (jacket) Tolerance outer diameter (sheath) Material wire insulation Amount wires Outer diameter tolerance core insulation Shore hardness wire insulation Material properties wire insulation	Attention: Observe the permissible bending radii when laying cables, as the IP protection class can be endangered by excessive bending forces. 615 1 black cURus 1 5 wires around Core filler twisted yes brown, black, blue, white, green-yellow 48,4 g/m PVC 85 ± 5 Shore A lead-free, cadmium-free, CFC-free, silicone-free 5,2 mm ± 5 % PVC 5 1,25 mm ± 5 % 45 ± 5 Shore D good machinability lead-free, cadmium-free, CFC-free, silicone-free

The information in this Product-PDF has been compiled with the utmost care. Liability for the correctness completeness and topicality of the information is restricted to gross negligence. Version: 2024-05-01



Material conductor wire	Stranded copper wire, bare
Conductor type (wire)	Strand class 5
Nominal voltage AC max.	300 V
Current load capacity (standard)	to DIN VDE 0298-4
Current load capacity min. wire	4,5 A
Electrical resistance line constant wire	57 Ω/km @ 20 °C
AC withstand voltage (wire - wire)	2 kV @ 60 s
Power frequency withstand voltage (wire - jacket)	2 kV @ 60 s
Min. operating temperature (static)	-30 °C
Max. operating temperature (fixed)	80 °C
Operating temperature min. (dynamic)	-5 °C
Operating temperature max. (dynamic)	80 °C
UV resistance	DIN EN ISO 4892-2 A
Flame resistance	IEC 60332-2-2 UL 1581 § 1100 FT2 UL 1581 § 1090
chemical resistance	Good, application-related testing
Gasoline resistance	Good, application-related testing
Oil resistance	DIN EN 60811-404 Good, application-related testing
Bending radius (fixed)	5 x Outer diameter
Bending radius (dynamic)	10 x Outer diameter

The information in this Product-PDF has been compiled with the utmost care. Liability for the correctness completeness and topicality of the information is restricted to gross negligence. Version: 2024-05-01