

## M12 male 90° / M12 female 90° A-cod.

PUR 5x0.34 gy UL/CSA+robot+drag ch. 2m

Male 90° - female 90°

M12 - M12, 5-pole

Art-No. 7005 - M12 Lite - (plastic hexagonal screw) on request


Plastic housings with good resistance against chemicals and oils.

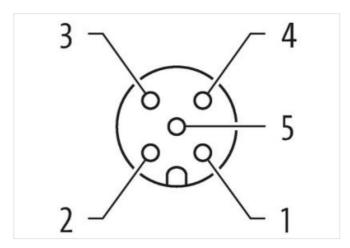
The resistance to aggressive media should be individually tested for your application. Further details on request.


Further cable lengths on request.

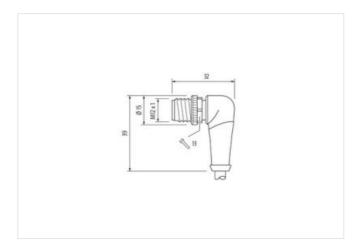
## **Link to Product**

## Illustration



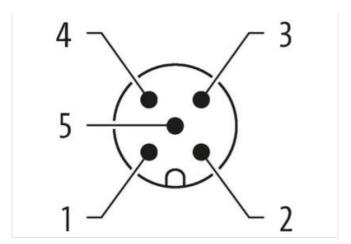


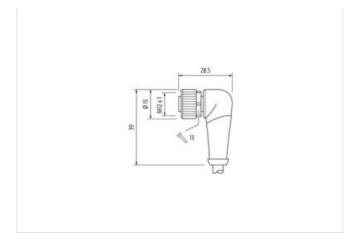






stay connected





Product may differ from Image



Cable length





2 m







Side 1	
Tightening torque	0,6 Nm
Mounting method	inserted, screwed
Family construction form	M12
Thread	M12 x 1
suitable for corrugated tube (internal Ø)	10 mm
Coding	A
Material	PUR
Width across flats	SW13
Degree of protection (EN IEC 60529)	IP66K, IP67
Side 2	
Tightening torque	0,6 Nm
Mounting method	inserted, screwed
Family construction form	M12
Thread	M12 x 1
suitable for corrugated tube (internal Ø)	10 mm
Coding	A
Material	PUR
Width across flats	SW13
Degree of protection (EN IEC 60529)	IP66K, IP67
Commercial data	
ECLASS-6.0	27279218
ECLASS-7.0	27279218
ECLASS-8.0	27279218
ECLASS-9.0	27060311
ECLASS-10.1	27060311
ECLASS-11.1	27060311
ECLASS-12.0	27060311
ETIM-5.0	EC001855
customs tariff number	85444290
GTIN	4048879172141
Packaging unit	1

The information in this Product-PDF has been compiled with the utmost care. Liability for the correctness completeness and topicality of the information is restricted to gross negligence. Version: 2024-05-01



stay connected

Operating voltage AC max.	125 V
Operating voltage DC max.	125 V
Operating voltage AC (UL-listed)	30 V
Operating voltage DC (UL-listed)	30 V
Current operating per contact max.	4 A
Installation   Connection	
	Wo .
Mounting set	M12 x 1
Device protection   Electrical	
Additional condition protection degree	inserted, screwed
Pollution Degree	3
Material group (IEC 60664-1)	I
Mechanical data   Material data	
Coating locking	safe-cover coated
Coating of fitting	nickel plated
Locking material	Zinc die-casting
Material screw connection	Zinc die-casting
Mechanical data   Mounting data	
•	
Mounting method	inserted, screwed, Shaking protection
Environmental characteristics   Climatic	
Operating temperature min.	-25 °C
Operating temperature max.	85 °C
Additional condition temperature range	depending on cable quality
Important installation notes	
Note on strain relief	Protect the connectors by suitable measures from mechanical loads, e.g. by the usage of cable ties.
Note on bending radius	Attention: Observe the permissible bending radii when laying cables, as the IP protection class can be endangered by excessive bending forces.
Installation   Cable	
Cable identification	255
Cable Type	5
Jacket Color	
Type of Certificate	gray
	corus
**	1
Amount stranding	1
Amount stranding Stranding	5 wires around Core filler twisted
Amount stranding Stranding Filler	5 wires around Core filler twisted yes
Amount stranding Stranding Filler wire arrangement	5 wires around Core filler twisted  yes  brown, black, blue, white, green-yellow
Amount stranding  Stranding  Filler  wire arrangement  Cable weigth	5 wires around Core filler twisted  yes  brown, black, blue, white, green-yellow  41,8 g/m
Amount stranding  Stranding  Filler  wire arrangement  Cable weigth  Material jacket	5 wires around Core filler twisted  yes  brown, black, blue, white, green-yellow  41,8 g/m  PUR
Amount stranding  Stranding  Filler wire arrangement  Cable weigth  Material jacket  Shore hardness jacket	5 wires around Core filler twisted  yes  brown, black, blue, white, green-yellow  41,8 g/m  PUR  58 ± 3 Shore D
Amount stranding  Stranding  Filler  wire arrangement  Cable weigth  Material jacket  Shore hardness jacket  Freedom from ingredients (jacket)	5 wires around Core filler twisted  yes  brown, black, blue, white, green-yellow  41,8 g/m  PUR  58 ± 3 Shore D  lead-free, cadmium-free, CFC-free, halogen-free, silicone-free
Amount stranding  Stranding  Filler  wire arrangement  Cable weigth  Material jacket  Shore hardness jacket  Freedom from ingredients (jacket)  Outer-diameter (jacket)	5 wires around Core filler twisted  yes  brown, black, blue, white, green-yellow  41,8 g/m  PUR  58 ± 3 Shore D  lead-free, cadmium-free, CFC-free, halogen-free, silicone-free  5 mm
Amount stranding  Stranding  Filler  wire arrangement  Cable weigth  Material jacket  Shore hardness jacket  Freedom from ingredients (jacket)  Duter-diameter (jacket)  Folerance outer diameter (sheath)	5 wires around Core filler twisted  yes  brown, black, blue, white, green-yellow  41,8 g/m  PUR  58 ± 3 Shore D  lead-free, cadmium-free, CFC-free, halogen-free, silicone-free  5 mm  ± 5 %
Amount stranding  Stranding  Filler  vire arrangement  Cable weigth  Material jacket  Shore hardness jacket  Freedom from ingredients (jacket)  Duter-diameter (jacket)  Folerance outer diameter (sheath)  Material wire insulation	5 wires around Core filler twisted  yes  brown, black, blue, white, green-yellow  41,8 g/m  PUR  58 ± 3 Shore D  lead-free, cadmium-free, CFC-free, halogen-free, silicone-free  5 mm  ± 5 %  PP
Amount stranding  Stranding  Filler  wire arrangement  Cable weigth  Material jacket  Shore hardness jacket  Freedom from ingredients (jacket)  Duter-diameter (jacket)  Folerance outer diameter (sheath)  Material wire insulation  Amount wires	5 wires around Core filler twisted  yes  brown, black, blue, white, green-yellow  41,8 g/m  PUR  58 ± 3 Shore D  lead-free, cadmium-free, CFC-free, halogen-free, silicone-free  5 mm  ± 5 %  PP  5
Amount stranding  Stranding  Filler  wire arrangement  Cable weigth  Material jacket  Shore hardness jacket  Freedom from ingredients (jacket)  Outer-diameter (jacket)  Tolerance outer diameter (sheath)  Material wire insulation  Amount wires  Outer diameter insulation	5 wires around Core filler twisted  yes  brown, black, blue, white, green-yellow  41,8 g/m  PUR  58 ± 3 Shore D  lead-free, cadmium-free, CFC-free, halogen-free, silicone-free  5 mm  ± 5 %  PP  5  1,25 mm
Amount stranding  Stranding  Filler  wire arrangement  Cable weigth  Material jacket  Shore hardness jacket  Freedom from ingredients (jacket)  Outer-diameter (jacket)  Tolerance outer diameter (sheath)  Material wire insulation  Amount wires  Outer diameter insulation  Outer diameter tolerance core insulation	5 wires around Core filler twisted  yes  brown, black, blue, white, green-yellow  41,8 g/m  PUR  58 ± 3 Shore D  lead-free, cadmium-free, CFC-free, halogen-free, silicone-free  5 mm  ± 5 %  PP  5  1,25 mm  ± 5 %
Amount stranding  Stranding  Filler  wire arrangement  Cable weigth  Material jacket  Shore hardness jacket  Freedom from ingredients (jacket)  Outer-diameter (jacket)  Tolerance outer diameter (sheath)  Material wire insulation  Amount wires  Outer diameter insulation  Outer diameter tolerance core insulation  Shore hardness wire insulation	5 wires around Core filler twisted  yes  brown, black, blue, white, green-yellow  41,8 g/m  PUR  58 ± 3 Shore D  lead-free, cadmium-free, CFC-free, halogen-free 5 mm  ± 5 %  PP  5  1,25 mm  ± 5 %  74 ± 3 Shore D
Amount stranding  Stranding  Filler  wire arrangement  Cable weigth  Material jacket  Shore hardness jacket  Freedom from ingredients (jacket)  Outer-diameter (jacket)  Tolerance outer diameter (sheath)  Material wire insulation  Amount wires  Outer diameter insulation  Outer diameter tolerance core insulation  Shore hardness wire insulation  Ingredient freeness wire insulation	5 wires around Core filler twisted  yes  brown, black, blue, white, green-yellow  41,8 g/m  PUR  58 ± 3 Shore D  lead-free, cadmium-free, CFC-free, halogen-free, silicone-free  5 mm  ± 5 %  PP  5  1,25 mm  ± 5 %  74 ± 3 Shore D  lead-free, cadmium-free, CFC-free, halogen-free, silicone-free
Amount stranding  Stranding  Filler  wire arrangement  Cable weigth  Material jacket  Shore hardness jacket  Freedom from ingredients (jacket)  Outer-diameter (jacket)  Tolerance outer diameter (sheath)  Material wire insulation  Amount wires  Outer diameter insulation  Outer diameter tolerance core insulation  Shore hardness wire insulation  Ingredient freeness wire insulation  Amount strands (wire)	5 wires around Core filler twisted  yes  brown, black, blue, white, green-yellow  41,8 g/m  PUR  58 ± 3 Shore D  lead-free, cadmium-free, CFC-free, halogen-free, silicone-free  5 mm  ± 5 %  PP  5  1,25 mm  ± 5 %  74 ± 3 Shore D  lead-free, cadmium-free, CFC-free, halogen-free, silicone-free
Amount stranding  Stranding  Filler  wire arrangement  Cable weigth  Material jacket  Shore hardness jacket  Freedom from ingredients (jacket)  Outer-diameter (jacket)  Tolerance outer diameter (sheath)  Material wire insulation  Amount wires  Outer diameter insulation  Outer diameter tolerance core insulation  Shore hardness wire insulation  Ingredient freeness wire insulation	5 wires around Core filler twisted  yes  brown, black, blue, white, green-yellow  41,8 g/m  PUR  58 ± 3 Shore D  lead-free, cadmium-free, CFC-free, halogen-free, silicone-free  5 mm  ± 5 %  PP  5  1,25 mm  ± 5 %  74 ± 3 Shore D  lead-free, cadmium-free, CFC-free, halogen-free, silicone-free

The information in this Product-PDF has been compiled with the utmost care. Liability for the correctness completeness and topicality of the information is restricted to gross negligence. Version: 2024-05-01



Conductor type (wire)	strand class 6
Traversing distance (C-track)	5 m @ 25 °C   horizontal
Nominal voltage AC max.	300 V
Current load capacity (standard)	to DIN VDE 0298-4
Current load capacity min. wire	4,5 A
Electrical resistance line constant wire	60 Ω/km @ 20 °C
AC withstand voltage (wire - wire)	2,5 kV @ 60 s
Power frequency withstand voltage (wire - jacket)	2,5 kV @ 60 s
Min. operating temperature (static)	-40 °C
Max. operating temperature (fixed)	80 °C / 90 °C @ 10000 h Operation
Operating temperature min. (dynamic)	-25 °C
Operating temperature max. (dynamic)	80 °C / 90 °C @ 10000 h Operation
Flame resistance	UL 1581 § 1090   IEC 60332-2-2   UL 1581 § 1100 FT2
chemical resistance	Good, application-related testing
Gasoline resistance	Good, application-related testing
Oil resistance	Good, application-related testing   DIN EN 60811-404
Bending radius (fixed)	5 x Outer diameter
Bending radius (dynamic)	10 x Outer diameter
No. of bending cycles (C-track)	10 Mio. @ 25 °C
No. of torsion cycles	1 Mio.
Torsion speed	35 cycles/min
Torsion stress	± 360 °/m