

M12 male 90° / M12 female 90° A-cod.

PVC 5x0.34 gy UL/CSA 10m

Male 90° - female 90°

M12 - M12, 5-pole

Art-No. 7005 - M12 Lite - (plastic hexagonal screw) on request


Plastic housings with good resistance against chemicals and oils.

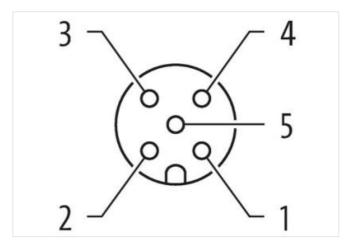
The resistance to aggressive media should be individually tested for your application. Further details on request.


Further cable lengths on request.

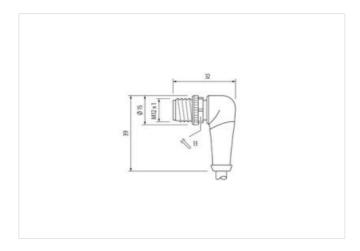
Link to Product

Illustration



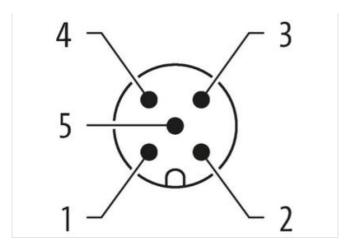


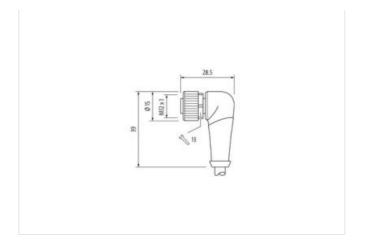






stay connected





Product may differ from Image



Cable length





10 m







Side 1	
Tightening torque	0,6 Nm
Mounting method	inserted, screwed
Family construction form	M12
Thread	M12 x 1
suitable for corrugated tube (internal Ø)	10 mm
Coding	A
Material	PUR
Width across flats	SW13
Degree of protection (EN IEC 60529)	IP66K, IP67
Side 2	
Tightening torque	0,6 Nm
Mounting method	inserted, screwed
Family construction form	M12
Thread	M12 x 1
suitable for corrugated tube (internal Ø)	10 mm
Coding	A
Material	PUR
Width across flats	SW13
Degree of protection (EN IEC 60529)	IP66K, IP67
Commercial data	
ECLASS-6.0	27279218
ECLASS-7.0	27279218
ECLASS-8.0	27279218
ECLASS-9.0	27060311
ECLASS-10.1	27060311
ECLASS-11.1	27060311
ECLASS-12.0	27060311
ETIM-5.0	EC001855
customs tariff number	85444290
GTIN	4048879348522
Packaging unit	1

The information in this Product-PDF has been compiled with the utmost care. Liability for the correctness completeness and topicality of the information is restricted to gross negligence. Version: 2024-05-09



stay connected

Electrical data Supply	
Operating voltage AC max.	125 V
Operating voltage DC max.	125 V
Operating voltage AC (UL-listed)	30 V
Operating voltage DC (UL-listed)	30 V
Current operating per contact max.	4 A
	···
Installation Connection	
Mounting set	M12 x 1
Device protection Electrical	
Additional condition protection degree	inserted, screwed
Pollution Degree	3
Material group (IEC 60664-1)	I
Mechanical data Material data	
Coating locking	Nickeled
Coating of fitting	nickel plated
_ocking material	Zinc die-casting
Material screw connection	Zinc die-casting
Mechanical data Mounting data	
Mounting method	inserted, screwed, Shaking protection
Environmental characteristics Climatic	
Operating temperature min.	-25 °C
Operating temperature max.	85 °C
Additional condition temperature range	depending on cable quality
Important installation notes	
Note on strain relief	Protect the connectors by suitable measures from mechanical loads, e.g. by the usage of cable ties.
Note on bending radius	Attention: Observe the permissible bending radii when laying cables, as the IP protection class can be endangered by excessive bending forces.
Installation Cable	
Cable identification	215
Cable Type	1
Jacket Color	gray
Type of Certificate	cURus
Amount stranding	1
Stranding	5 wires around Core filler fwisted
Stranding Filler	5 wires around Core filler twisted ves
Filler	yes
Filler wire arrangement	yes brown, black, blue, white, green-yellow
Filler wire arrangement Cable weigth	yes brown, black, blue, white, green-yellow 48,4 g/m
Filler wire arrangement Cable weigth Material jacket	yes brown, black, blue, white, green-yellow 48,4 g/m PVC
Filler wire arrangement Cable weigth Material jacket Shore hardness jacket	yes brown, black, blue, white, green-yellow 48,4 g/m PVC 85 ± 5 Shore A
Filler wire arrangement Cable weigth Material jacket Shore hardness jacket Freedom from ingredients (jacket)	yes brown, black, blue, white, green-yellow 48,4 g/m PVC 85 ± 5 Shore A lead-free, cadmium-free, CFC-free, silicone-free
Filler wire arrangement Cable weigth Material jacket Shore hardness jacket Freedom from ingredients (jacket) Outer-diameter (jacket)	yes brown, black, blue, white, green-yellow 48,4 g/m PVC 85 ± 5 Shore A
Filler wire arrangement Cable weigth Material jacket Shore hardness jacket Freedom from ingredients (jacket)	yes brown, black, blue, white, green-yellow 48,4 g/m PVC 85 ± 5 Shore A lead-free, cadmium-free, CFC-free, silicone-free 5,2 mm
Filler wire arrangement Cable weigth Material jacket Shore hardness jacket Freedom from ingredients (jacket) Outer-diameter (jacket) Tolerance outer diameter (sheath) Material wire insulation	yes brown, black, blue, white, green-yellow 48,4 g/m PVC 85 ± 5 Shore A lead-free, cadmium-free, CFC-free, silicone-free 5,2 mm ± 5 %
Filler wire arrangement Cable weigth Material jacket Shore hardness jacket Freedom from ingredients (jacket) Duter-diameter (jacket) Tolerance outer diameter (sheath) Material wire insulation Amount wires	yes brown, black, blue, white, green-yellow 48,4 g/m PVC 85 ± 5 Shore A lead-free, cadmium-free, CFC-free, silicone-free 5,2 mm ± 5 % PVC 5
Filler wire arrangement Cable weigth Material jacket Shore hardness jacket Freedom from ingredients (jacket) Outer-diameter (jacket) Tolerance outer diameter (sheath) Material wire insulation	yes brown, black, blue, white, green-yellow 48,4 g/m PVC 85 ± 5 Shore A lead-free, cadmium-free, CFC-free, silicone-free 5,2 mm ± 5 % PVC
Filler wire arrangement Cable weigth Material jacket Shore hardness jacket Freedom from ingredients (jacket) Outer-diameter (jacket) Tolerance outer diameter (sheath) Material wire insulation Amount wires Outer diameter insulation Outer diameter tolerance core insulation	yes brown, black, blue, white, green-yellow 48,4 g/m PVC 85 ± 5 Shore A lead-free, cadmium-free, CFC-free, silicone-free 5,2 mm ± 5 % PVC 5 1,25 mm ± 5 %
Filler wire arrangement Cable weigth Material jacket Shore hardness jacket Freedom from ingredients (jacket) Outer-diameter (jacket) Tolerance outer diameter (sheath) Material wire insulation Amount wires Outer diameter insulation Outer diameter tolerance core insulation Shore hardness wire insulation	yes brown, black, blue, white, green-yellow 48,4 g/m PVC 85 ± 5 Shore A lead-free, cadmium-free, CFC-free, silicone-free 5,2 mm ± 5 % PVC 5 1,25 mm ± 5 % 45 ± 5 Shore D
Filler wire arrangement Cable weigth Material jacket Shore hardness jacket Freedom from ingredients (jacket) Outer-diameter (jacket) Tolerance outer diameter (sheath) Material wire insulation Amount wires Outer diameter insulation Outer diameter tolerance core insulation Shore hardness wire insulation Material properties wire insulation	yes brown, black, blue, white, green-yellow 48,4 g/m PVC 85 ± 5 Shore A lead-free, cadmium-free, CFC-free, silicone-free 5,2 mm ± 5 % PVC 5 1,25 mm ± 5 % 45 ± 5 Shore D good machinability
Filler wire arrangement Cable weigth Material jacket Shore hardness jacket Freedom from ingredients (jacket) Outer-diameter (jacket) Tolerance outer diameter (sheath) Material wire insulation Amount wires Outer diameter insulation Outer diameter tolerance core insulation Shore hardness wire insulation Material properties wire insulation Ingredient freeness wire insulation	yes brown, black, blue, white, green-yellow 48,4 g/m PVC 85 ± 5 Shore A lead-free, cadmium-free, CFC-free, silicone-free 5,2 mm ± 5 % PVC 5 1,25 mm ± 5 % 45 ± 5 Shore D good machinability lead-free, cadmium-free, CFC-free, silicone-free
Filler wire arrangement Cable weigth Material jacket Shore hardness jacket Freedom from ingredients (jacket) Outer-diameter (jacket) Tolerance outer diameter (sheath) Material wire insulation Amount wires Outer diameter insulation Outer diameter tolerance core insulation Shore hardness wire insulation Material properties wire insulation	yes brown, black, blue, white, green-yellow 48,4 g/m PVC 85 ± 5 Shore A lead-free, cadmium-free, CFC-free, silicone-free 5,2 mm ± 5 % PVC 5 1,25 mm ± 5 % 45 ± 5 Shore D good machinability

The information in this Product-PDF has been compiled with the utmost care. Liability for the correctness completeness and topicality of the information is restricted to gross negligence. Version: 2024-05-09



Material conductor wire	Stranded copper wire, bare
Conductor type (wire)	Strand class 5
Nominal voltage AC max.	300 V
Current load capacity (standard)	to DIN VDE 0298-4
Current load capacity min. wire	4,5 A
Electrical resistance line constant wire	57 Ω/km @ 20 °C
AC withstand voltage (wire - wire)	2 kV @ 60 s
Power frequency withstand voltage (wire - jacket)	2 kV @ 60 s
Min. operating temperature (static)	-30 °C
Max. operating temperature (fixed)	80 °C
Operating temperature min. (dynamic)	-5 °C
Operating temperature max. (dynamic)	80 °C
Flame resistance	IEC 60332-2-2 UL 1581 § 1100 FT2 UL 1581 § 1090
chemical resistance	Good, application-related testing
Gasoline resistance	Good, application-related testing
Oil resistance	Good, application-related testing DIN EN 60811-404
Bending radius (fixed)	5 x Outer diameter
Bending radius (dynamic)	10 x Outer diameter