

M12 male 90° / M12 female 0° A-cod.

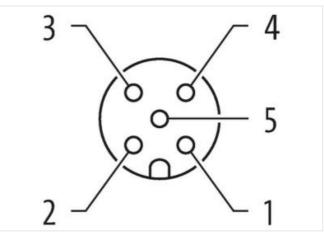
PUR AWG24+22 shielded vt UL/CSA+drag ch. 3m

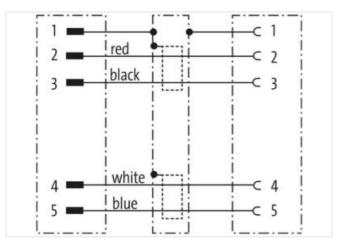
DeviceNet, CANopen Male 90° – female straight M12 – M12, 5-pole shielded Plastic housings with good resistance against chemicals and oils. The resistance to aggressive media should be individually tested for your application. Further details on request. Further cable lengths on request.

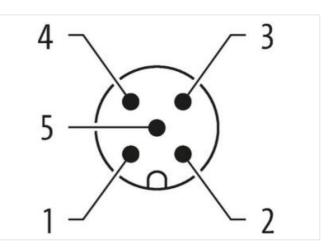
Link to Product












The information in this Product-PDF has been compiled with the utmost care. Liability for the correctness completeness and topicality of the information is restricted to gross negligence. Version: 2024-04-27





Product may differ from Image



Cable length	3 m
Side 1	
Tightening torque	0,6 Nm
Mounting method	inserted, screwed
Family construction form	M12
Thread	M12 x 1
Coding	A
Material	PUR
Width across flats	SW13
Degree of protection (EN IEC 60529)	IP65, IP66K, IP67
Side 2	
Tightening torque	0,6 Nm
Mounting method	inserted, screwed
Family construction form	M12
Thread	M12 x 1
Coding	A
Material	PUR
Width across flats	SW13
Commercial data	
ECLASS-6.0	27061801
ECLASS-7.0	27061801
ECLASS-8.0	27061801
ECLASS-9.0	27061801
ECLASS-10.1	27060307
ECLASS-11.1	27060307
ECLASS-12.0	27060307
ETIM-5.0	EC001855
customs tariff number	85444290
GTIN	4048879585002
Packaging unit	1
Electrical data Supply	
Operating voltage AC max.	60 V

The information in this Product-PDF has been compiled with the utmost care. Liability for the correctness completeness and topicality of the information is restricted to gross negligence. Version: 2024-04-27



Operating voltage AC (UL-isted) 90 V Operating voltage AC (UL-isted) 30 V Convert operating or omater max. 4 A Installation I Connection Mounting set Mounting set M12 x 1 Device protection I Electrical Installation I Connection Additional condition protection degree inserted. screwed Pollution Degree 3 Rated surge voltage 1,5 kV Material group (ICC 606941) 1 Mechanical data Control for corrupated hose Control for corrupated hose without Material group (ICC 606941) 1 Mechanical data Control for corrupated hose Control for corrupated hose without Material screw voltage 2, Exc die casting Material group (ICC 606941) Incelerating Material group material Znc die casting Material group material Znc die casting Material group material 2, S C C Operating temperature max. 85 G Additional condition temperature range depending massube temalany radii when laying cables, as the IP proteciden c	Operating voltage DC max.	60 V
Operating voltage DC (UL Islach) 30 V Current operating per contact max. 4 A Installation (Concection Installate Mounting sat M12 x 1 Device protection Electrical Additional condition protection degree Additional condition protection degree 3 Rated surge voltage 1.5 kV Material group (IEC 6064-1) 1 Mechanical data Electrical Contar for corrugated hose without Mechanical data Mickel group Coating for corrugated hose without Mechanical data Mickel group Coating for corrugated hose without Mechanical data Mickel group Coating for condition Zinc die casting Mechanical data Mounting data Zinc die casting Mounting method Inserfed, screwed, Shaking protection		30 V
Current operating per contact max. 4 A Installation Connection Munifing set M12 x 1 Device protection Electrical Inserted, sorewed Additional condition protection degree 3 Rated surge voltage 1.5 kV Material group (EC 6066-1) 1 Mechanical datal Mechanical datal Contrur for corrugated hose without Mechanical datal [Material data Coating ofking Coating torking Nickeled Coating torking material Zinc die casting Material soles we connection Zinc die casting Material soles we connection Zinc die casting Material soles we connection more three soles and the quality Mounting temperature max. Bis "C Additional contable protection togenetize for mechanical loads, e.g. by the usage of cable teles. Note on strain nellef Protect the connectors by suitable measures from mechanical loads, e.g. by the usage of cable teles. Not		30 V
Institution Connection Mounting set M12 x 1 Devices protection Electrical Inserted, screwed Additional condition protection of degree 3 Rated surge voltage 1,5 kV Metrail group (EE 6 6664-1) 1 Mechanical data Inserted, screwed Contro for corrugated hose without Mechanical data Mechanical data Contro for corrugated hose without Mechanical data Mackeled Coating for corrugated hose without Coating of fitting nickel plated Coating of fitting nickel plated Coating of fitting nickel plated Mounting method nesred, screwed, Shaking protection Every connection 2hor de scaling Mounting method nesred, screwed, Shaking protection Every connection instanterelina 2b °C Operating fittige temperature min. 2b °C Operating fittig temperature many depending on cable quality Impart temperature many depending on cable quality Departing fittig temperature many de		4 A
Device protection Electrical Addition condition protection degree inserted, screwed Pollution Degree 3 Rated surge voltage 1,5 kV Material group (IEC 6064+1) 1 Mechanical data Control for corrugated hose Without Mechanical data Control for corrugated hose without Mechanical data Material data Control for corrugated hose Control for corrugated hose without Mechanical data Material data Zinc die casting Material screw connection Zinc die-casting Mechanical data Mounting data Inserted, screwed, Shaking protection Environmential characteristics Climatic Conde-casting Operating elimperature min. -25 °C Operating lemperature max. 65 °C Addition temperature range depending on cable quality Importal installation notes Note on train relief Note on train relief Protect the connectors by suitable measures from mechanical loads, e.g. by the usage of cable fies. Note on train relief Violet Stranding forces. Installation (Cable Cable in	Installation Connection	
Additional condition protection degree inserted, screwed Pollution Degree 3 Relade surge voltage 1,5 kV Material group (EC 60064-1) 1 Wechnical data without Mechnical data [Material data without Contur for corrugated hose without Mechnical data [Material data Coating of fitting Coating of fitting nickel plated Mourting method inserted, screwed, Shaking protection Environmental characteristics [Climatic Environmental characteristics [Climatic Operating temperature max. 65 °C Additional condition temperature range deparding on cable quality Important installation notes Attention: Charave the permissible brading radii when laying cables, e.g. by the usage of cable files. Note on strain relief Protect the connectors by suitable measures from mechanical loads, e.g. by the usage of cable files. Note on strain relief Violet Type of Certificate CURus Cable aberidig filts visited Cable aberidig visite visited Cable d	Mounting set	M12 x 1
Poliution Degree 3 Rated surge voltage 1,5 kV Material group (EC 60664-1) 1 Mechanical data Image: Comparison of Comparison o	Device protection Electrical	
Poliution Degree 3 Rated surge voltage 1,5 kV Material group (EC 60664-1) 1 Mechanical data Image: Comparison of Comparison o	Additional condition protection degree	inserted. screwed
Rated surge voltage 1,5 kV Material group (EC 60684-1) I Mechanical data Contur (corrugated hose without Mechanical data Material data Coating (corrugated hose without Mechanical data Material data Coating (corrugated hose without Mechanical data Material data Zinc die-casting Material screw connection Zinc die-casting Mechanical data Mounting data Mounting method Mounting method Inserted, screwed, Shaking protection Environmental characteristics Climatic Operating temperature min. Operating temperature max. 85 °C Additional condition temperature range depending on cable quality Important installation notes Attention: Observe the permissible bending radii when laying cables, as the IP protection class can be endangared by excessive bending forces. Installation (Cobe Cole Cable (derification 803 Jacket Color violet Type of Corrificate cDRus Amount stranding 1 Stranding (type 2) 1 Stranding (type 2) 2 Absel derification 85 % Cable shielding (type 2) <td< td=""><td></td><td>· · · · · · · · · · · · · · · · · · ·</td></td<>		· · · · · · · · · · · · · · · · · · ·
Material group (IEC 60664-1) I Mechanical data without Mechanical data Material data Vickeled Coating locking of fitting nickel pland Locking material Zinc die-casting Mechanical data Mounting data Material screw connection Mechanical data Mounting data Inserted, screwed, Shaking protection Mechanical data Mounting data Inserted, screwed, Shaking protection Environmental characteristics Climatic Operating temperature max. Operating temperature max. 85 °C Addition condition temperature max. 85 °C Addition condition temperature max. 85 °C Addition tots Note on stain reliel Note on stain reliel Portext the connectors by suitable measures from mechanical loads, e.g. by the usage of cable ties. Note on bending radius Attention: Observe the permissible bending radii when laying cables, as the IP protection dass can be endangered by excessive bending forces. Installation (Cable Colination Cable identification 803 Jacket Color Violat Type of Certificate cUFus Amount stranding (type 2)		
Idechanical data without Contour for corrugated hose without Idechanical data [Material data Coating of fining Nickeled Coating of fining nickel plated Coating of fining Coating of fining nickel plated Coating of fining Meterial screw connection Zinc die-casting Coating of fining Meterial data [Mounting data Coating of fining Coating of fining Meterial characteristics [Climatic Coating of fining Coating of nice wasting Operating temperature min. -25 °C Coperating temperature max. 85 °C Additional condition temperature may depending on cable quality Coating of fining radiu when laying cables, as the IP protection dass can be endangered by excessive bending forces. Note on strain relief Protect the connectors by suitable measures from mechanical loads, e.g. by the usage of cable lise. Note on bending radius Attention: Cosenve the permissible bending radii when laying cables, as the IP protection dass can be endangered by excessive bending forces. Type of Certificate c.UBus Anount stranding 1 Stranding (type 2) 1 Stranding (type 2) 2 Stranded jo		
Mechanical data Material data Coating looking Nickeled Coating of fitting nickel plated Locking material Znc die-casting Material screw connection Zinc die-casting Material screw connection Zinc die-casting Mouting method inserted, screwed, Shaking protection Environmental characteristics Climatic Cooperating temperature min. Operating temperature min. -25 °C Operating temperature max. 85 °C Additional condition temperature range depending on cable quality Important installation notes Nateritor: Observe the permissible bending radii when laying cables, as the IP protection class can be endangered by excessive bending forces. Installation Cable Coalitication Cable identification 803 Jacket Color violet Type ol Certificate cURus Amount stranding 1 Stranding (type 2) 1 Stranding (type 2) 2 Cable shielding (coverage) 65 % Banding (type 2) 2 Cable shielding (type 2) 1 <td></td> <td></td>		
Mechanical data Material data Coating looking Nickeled Coating of fitting nickel plated Locking material Znc die-casting Material screw connection Zinc die-casting Material screw connection Zinc die-casting Mouting method inserted, screwed, Shaking protection Environmental characteristics Climatic Cooperating temperature min. Operating temperature min. -25 °C Operating temperature max. 85 °C Additional condition temperature range depending on cable quality Important installation notes Nateritor: Observe the permissible bending radii when laying cables, as the IP protection class can be endangered by excessive bending forces. Installation Cable Coalitication Cable identification 803 Jacket Color violet Type ol Certificate cURus Amount stranding 1 Stranding (type 2) 1 Stranding (type 2) 2 Cable shielding (coverage) 65 % Banding (type 2) 2 Cable shielding (type 2) 1 <td>Contour for corrugated hose</td> <td>without</td>	Contour for corrugated hose	without
Coating tooking Nickeled Coating of Hiting nickel plated Locking material Zinc die-casting Material screw connection Zinc die-casting Mechanical data Mounting data Inserted, screwed, Shaking protection Environmental characteristics Climatic Operating temperature main. -25 °C Operating temperature main. -25 °C - Additional condition temperature range depending on cable quality Important installation notes Note on strain relief Protect the connectors by suitable measures from mechanical loads, e.g. by the usage of cable ties. Note on banding radius Attention: Observe the permissible bending radii when laying cables, as the IP protection class can be endangered by excessive bending forces. Installation Cable	-	malout
Coating of fitting nickal plated Locking material Zinc die-casting Material screw connection Zinc die-casting Mechanical data Mounting data Mounting method Inserted, screwed, Shaking protection Environmental characteristics Climatic Operating temperature min. -25 °C Operating temperature max. 85 °C Additional condition temperature range depending on cable quality Important installation notes Material installation notes Note on strain relief Protect the connectors by suitable measures from mechanical loads, e.g. by the usage of cable ties. Note on bending radius Attention: Observe the permissible bending radii when laying cables, as the IP protection class can be ending redic when laying cables, as the IP protection class can be ending radii when laying cables, as the IP protection class can be ending redic when laying cables, as the IP protection class can be ending redic when laying cables, as the IP protection class can be ending to reces. Installation Cable Coler Coler violet Type of Certificate culRus Amount stranding (type 2) 1 Stranding (type 2) 2 Stranded joints twisted Cable shielding (type) copper braid, inneed	·	
Locking material Zinc die-casting Material screw connection Zinc die-casting Mechanical data Mounting data Inserted, screwed, Shaking protection Environmental characteristics Climatic Coperating temperature min. Operating temperature max. 85 °C Additional condition temperature range depending on cable quality Important installation notes Note on strint relief Note on strint relief Protect the connectors by suitable measures from mechanical loads, e.g. by the usage of cable ties. Note on strint relief Protect the connectors by suitable measures from mechanical loads, e.g. by the usage of cable ties. Note on strint relief Protect the connectors by suitable measures from mechanical loads, e.g. by the usage of cable ties. Note on bending radius Attention: Observe the permissible bending radii when laying cables, as the IP protection class can be endangered by excessive bending forces. Installation Cable Cable identification 803 Jacket Color violet Type of Certificate cURus Amount stranding (type 2) 1 Stranding (type 2) 1 Stranding (type 2) 2 Stranded joints twisted Cable shielding (coverage) 65 %.		
Material screw connection Zinc die-casting Mechanical data Mounting data inserted, screwed, Shaking protection Environmental characteristics Climatic Operating temperature main. -25 °C Operating temperature max. 85 °C Additional condition temperature range depending on cable quality Important installation notes Note on strain relief Protect the connectors by suitable measures from mechanical loads, e.g. by the usage of cable ties. Note on strain relief Protect the connectors by suitable measures from mechanical loads, e.g. by the usage of cable ties. Installation Cable Cable identification 803 Jacket Color violet Type of Cartificate Type of Cartificate cURus Amount stranding Amount stranding 1 Stranding (type 2) 2 Stranded joints twisted Cable shielding (type 2) 2 Stranded joints twisted Cable shielding (type 2) 2 AWG wrise rangement (while, blue), (black, red) Cable weight 63,12 g/m Material jacket PUR Shore hardness jacket 90 ± 5 Shore A Freedom from ingredients (jacket) 6.9 mm 10		
Mechanical data Mounting data Mounting method inserted, screwed, Shaking protection Environmental characteristics Climatic C Operating temperature min. -25 °C Operating temperature max. 85 °C Additional condition temperature range depending on cable quality Important Installation notes Note on strin relief Note on strin relief Protect the connectors by suitable measures from mechanical loads, e.g. by the usage of cable ties. Note on bending radius Attention: Observe the permissible bending radii when laying cables, as the IP protection class can be endangered by excessive bending forces. Installation Cable Cable identification Standing 803 Jacket Color violet Type of Certificate cURus Amount stranding 1 Stranding (type 2) 1 Stranding (type 2) 2 Stranded joints twisted Cable identification 803 Jacket Color violet Type of Certificate cURus Amount stranding 1 Stranding (type 2) 2 Stranded joints twisted Cable s		
Mounting method inserted, screwed, Shaking protection Environmental characteristics Climatic 25 °C Operating temperature max. 85 °C Additional condition temperature maye depending on cable quality Important installation notes Note on strain relief Note on strain relief Protect the connectors by suitable measures from mechanical loads, e.g. by the usage of cable ties. Note on bending radius Attention: Observe the permissible bending radii when laying cables, as the IP protection class can be endangered by excessive bending torces. Installation (Cable Cable identification Stranding 2 wirest wisted Amount stranding (type 2) 1 Stranding (type 2) 2 Stranded joints twisted Cable identification (coverage) 65 % Banding Foil Drain wire (cross-section) 22 AWG wire arrangement (white, blue), (black, red) Cable wighth 63,12 g/m Material jacket PUR Shore hardness jacket 90 ± 5 Shore A Freedom from ingredients (facket) 6.9 mm Colear-cianeter (jacket) 6.9 mm		Zinc die-casting
Environmental characteristics Climatic Operating temperature min. -25 °C Operating temperature max. 85 °C Additional condition temperature may. depending on cable quality Important installation notes Important installation notes Note on strain relief Protect the connectors by suitable measures from mechanical loads, e.g. by the usage of cable ties. Note on bending radius Attention: Observe the permissible bending radii when laying cables, as the IP protection class can be endangered by excessive bending forces. Installation Cable Cable identification Cable identification 803 Jacket Color violet Type of Certificate cUFlus Amount stranding 1 Stranding (type 2) 1 Stranding (type 2) 2 Stranded joints twisted Cable shielding (type) copper braid, tinned Cable shielding (type) 5 % Banding Foil Drain wire (cross-section) 22 AWG wire arrangement (white, blue), (black, red) Cable shielding (type) 65 % Banding 50 ± 5 Shore A	Mechanical data Mounting data	
Operating temperature min. -25 °C Operating temperature max. 85 °C Additional condition temperature range depending on cable quality Important installation notes Protect the connectors by suitable measures from mechanical loads, e.g. by the usage of cable lies. Note on strain relief Protect the connectors by suitable measures from mechanical loads, e.g. by the usage of cable lies. Installation Cable Attention: Observe the permissible bending radii when laying cables, as the IP protection class can be endangered by excessive bending forces. Installation Cable Cable identification Cable identification 803 Jacket Color violet Type of Certificate cURus Amount stranding 1 Stranding (type 2) 1 Stranding (type 2) 2 Strande joints twisted Cable shielding (type) copper braid, tinned Cable shielding (type) copper braid, tinned Cable shielding (type) 55 % Banding Foil Drain wire (cross-section) 22 AWQ wire arrangement (white, blue), (black, red) Cable weigth 63.12 g/m	Mounting method	inserted, screwed, Shaking protection
Operating temperature max. 85 °C Additional condition temperature range depending on cable quality Important installation notes Note on strain relief Note on strain relief Protect the connectors by suitable measures from mechanical loads, e.g. by the usage of cable ties. Attention: Observe the permissible bending radii when laying cables, as the IP protection class can be endangered by excessive bending forces. Installation Cable Cable identification Cable identification 803 Jacket Color violet Type of Certificate cURus Amount stranding 1 Stranding (type 2) 1 Stranding (type 2) 1 Stranding (type 2) 2 Stranded joints twisted Cable shielding (coverage) 65 % Banding Foil Drain wire (cross-section) 22 AWG wire arrangement (white, blue), (black, red) Cable weigth 63,12 g/m Material jacket PUR Shore A Freedom from ingredients (jacket) Freedom from ingredients (jacket) lead-free, cadmium-free, CFC-free, halogen-free, silicone-free Outer-diameter (jacket) 6.9 mm	Environmental characteristics Climatic	
Additional condition temperature range depending on cable quality Important installation notes Note on strain relief Protect the connectors by suitable measures from mechanical loads, e.g. by the usage of cable ties. Attention: Observe the permissible bending radii when laying cables, as the IP protection class can be endangered by excessive bending forces. Installation Cable Cable identification 803 Jacket Color violet Type of Certificate cURus Amount stranding 1 Stranding (type 2) 1 Stranding (type 2) 2 Stranded joints twisted Cable shielding (type) copper braid, tinned Cable shielding (type) copper braid, tinned Cable shielding (type) 22 AWG writer arragement (white, blue), (black, red) Cable weigth 63,12 g/m Material jacket PUR Shore hardness jacket 90 ± 5 Shore A Freedom from ingredients (jacket) lead-free, cadmium-free, CFC-free, halogen-free, silicone-free Outer-diameter (jacket) 6.9 mm Tolerance outer diameter (sheath) ± 5 %	Operating temperature min.	-25 °C
Important installation notes Note on strain relief Protect the connectors by suitable measures from mechanical loads, e.g. by the usage of cable ties. Note on bending radius Attention: Observe the permissible bending radii when laying cables, as the IP protection class can be endangered by excessive bending forces. Installation Cable Cable identification Cable identification 803 Jacket Color violet Type of Certificate cURus Amount stranding 1 Stranding (type 2) 1 Stranding (type 2) 2 Stranded joints twisted Cable shielding (coverage) 65 % Banding Foil Drain wire (cross-section) 22 AWG wire arrangement (white, blue), (black, red) Cable weigth 63,12 g/m Material jacket PUR Shore A Shore A Freedom from ingredients (jacket) 6.9 mm Tolerance outer diameter (sheath) 4.5 %	Operating temperature max.	85 °C
Note on strain relief Protect the connectors by suitable measures from mechanical loads, e.g. by the usage of cable ties. Note on bending radius Attention: Observe the permissible bending radii when laying cables, as the IP protection class can be endangered by excessive bending forces. Installation Cable Cable identification 803 Jacket Color violet Class cable identification 803 Jacket Color violet Class cable identification 803 Amount stranding 1 Stranding (ype 2) 2 wires twisted Amount stranding (type 2) 1 Stranding (type 2) 2 Stranded joints twisted Cable shielding (type) copper braid, tinned Cable shielding (coverage) 65 % Banding Foil Drain wire (cross-section) 22 AWG Material jacket PUR Shore hardness jacket 90 ± 5 Shore A Freedom from ingredients (jacket) Iead-free, cadmium-free, CFC-free, halogen-free, silicone-free Outer-diameter (jacket) Lead-free, cadmium-free, CFC-free, halogen-free, silicone-free Material wire insulation PE	Additional condition temperature range	depending on cable quality
Note on bending radius Attention: Observe the permissible bending radii when laying cables, as the IP protection class can be endangered by excessive bending forces. Installation Cable Cable identification 803 Jacket Color violet Type of Certificate cURus Amount stranding 1 Stranding (type 2) 1 Stranding (type 2) 1 Stranded joints twisted Cable shielding (type 2) 2 Cable shielding (type 2) 2 Stranded joints twisted Cable shielding (tope 2) 65 % Banding Foil Foil Foil Foil Drain wire (cross-section) 22 AWG wire arrangement (white, blue), (black, red) Cable weigth 63,12 g/m Material jacket PUR Shore hardness jacket 90 ± 5 Shore A Freedom from ingredients (jacket) Iead-free, cadmium-free, CFC-free, halogen-free Outer-diameter (jacket) 6.9 mm Tolerance outer diameter (sheath) ± 5 %	Important installation notes	
Note on behaling radius endangered by excessive bending forces. Installation Cable Cable identification 803 Jacket Color violet Type of Certificate cURus Amount stranding 1 Stranding 2 wires twisted Amount stranding (type 2) 1 Stranding (type 2) 2 Stranded joints twisted Cable shielding (type) copper braid, tinned Cable shielding (coverage) 65 % Banding Foil Drain wire (cross-section) 22 AWG wire arrangement (white, blue), (black, red) Cable weigth 63,12 g/m Material jacket PUR Shore hardness jacket 90 ± 5 Shore A Freedom from ingredients (jacket) lead-free, cadmium-free, CFC-free, halogen-free, silicone-free Outer-diameter (jacket) 6,9 mm Tolerance outer diameter (sheath) ± 5 % Material wire insulation PE	Note on strain relief	Protect the connectors by suitable measures from mechanical loads, e.g. by the usage of cable ties.
Cable identification803Jacket ColorvioletType of CertificatecURusAmount stranding1Stranding2 wires twistedAmount stranding (type 2)1Stranding (type 2)2 Stranded joints twistedCable shielding (type)copper braid, tinnedCable shielding (coverage)65 %BandingFoilDrain wire (cross-section)22 AWGwire arrangement(white, blue), (black, red)Cable weigth63,12 g/mMaterial jacketPURShore hardness jacket90 ± 5 Shore AFreedom from ingredients (jacket)lead-free, cadmium-free, CFC-free, halogen-freeOuter-diameter (jacket)6,9 mmTolerance outer diameter (sheath)± 5 %Material wire insulationPE	Note on bending radius	
Jacket ColorvioletType of CertificatecURusAmount stranding1Stranding2 wires twistedAmount stranding (type 2)1Stranding (type 2)2 Stranded joints twistedCable shielding (type)copper braid, tinnedCable shielding (coverage)65 %BandingFoilDrain wire (cross-section)22 AWGwire arrangement(white, blue), (black, red)Cable weigth63,12 g/mMaterial jacketPURShore hardness jacket90 ± 5 Shore AFreedom from ingredients (jacket)lead-free, cadmium-free, CFC-free, halogen-free, silicone-freeOuter-diameter (jacket)6,9 mmTolerance outer diameter (sheath)± 5 %	Installation Cable	
Type of CertificatecURusAmount stranding1Stranding2 wires twistedAmount stranding (type 2)1Stranding (type 2)2 Stranded joints twistedCable shielding (type)copper braid, tinnedCable shielding (coverage)65 %BandingFoilDrain wire (cross-section)22 AWGwire arrangement(white, blue), (black, red)Cable weigth63,12 g/mMaterial jacketPURShore hardness jacket90 ± 5 Shore AFreedom from ingredients (jacket)lead-free, cadmium-free, CFC-free, halogen-free, silicone-freeOuter-diameter (jacket)6,9 mmTolerance outer diameter (sheath)± 5 %	Cable identification	803
Amount stranding1Stranding2 wires twistedAmount stranding (type 2)1Stranding (type 2)2 Stranded joints twistedCable shielding (type)copper braid, tinnedCable shielding (coverage)65 %BandingFoilDrain wire (cross-section)22 AWGwire arrangement(white, blue), (black, red)Cable weigth63,12 g/mMaterial jacket90 ± 5 Shore AFreedom from ingredients (jacket)6,9 mmTolerance outer diameter (sheath)± 5 %Material wire insulationPE	Jacket Color	violet
Stranding2 wires twistedAmount stranding (type 2)1Stranding (type 2)2 Stranded joints twistedCable shielding (type)copper braid, tinnedCable shielding (coverage)65 %BandingFoilDrain wire (cross-section)22 AWGwire arrangement(white, blue), (black, red)Cable weigth63,12 g/mMaterial jacketPURShore hardness jacket90 ± 5 Shore AFreedom from ingredients (jacket)6,9 mmTolerance outer diameter (sheath)± 5 %Material wire insulationPE	Type of Certificate	cURus
Amount stranding (type 2)1Stranding (type 2)2 Stranded joints twistedCable shielding (type)copper braid, tinnedCable shielding (coverage)65 %BandingFoilDrain wire (cross-section)22 AWGwire arrangement(white, blue), (black, red)Cable weigth63,12 g/mMaterial jacketPURShore hardness jacket90 ± 5 Shore AFreedom from ingredients (jacket)lead-free, cadmium-free, CFC-free, halogen-free, silicone-freeOuter-diameter (jacket)6,9 mmTolerance outer diameter (sheath)± 5 %Material wire insulationPE	Amount stranding	1
Stranding (type 2)2 Stranded joints twistedCable shielding (type)copper braid, tinnedCable shielding (coverage)65 %BandingFoilDrain wire (cross-section)22 AWGwire arrangement(white, blue), (black, red)Cable weigth63,12 g/mMaterial jacketPURShore hardness jacket90 ± 5 Shore AFreedom from ingredients (jacket)lead-free, cadmium-free, CFC-free, halogen-free, silicone-freeOuter-diameter (jacket)6,9 mmTolerance outer diameter (sheath)± 5 %Material wire insulationPE	Stranding	2 wires twisted
Cable shielding (type)copper braid, tinnedCable shielding (coverage)65 %BandingFoilDrain wire (cross-section)22 AWGwire arrangement(white, blue), (black, red)Cable weigth63,12 g/mMaterial jacketPURShore hardness jacket90 ± 5 Shore AFreedom from ingredients (jacket)lead-free, cadmium-free, CFC-free, halogen-free, silicone-freeOuter-diameter (jacket)6,9 mmTolerance outer diameter (sheath)± 5 %Material wire insulationPE	Amount stranding (type 2)	1
Cable shielding (coverage)65 %BandingFoilDrain wire (cross-section)22 AWGwire arrangement(white, blue), (black, red)Cable weigth63,12 g/mMaterial jacketPURShore hardness jacket90 ± 5 Shore AFreedom from ingredients (jacket)lead-free, cadmium-free, CFC-free, halogen-free, silicone-freeOuter-diameter (jacket)6,9 mmTolerance outer diameter (sheath)± 5 %Material wire insulationPE	Stranding (type 2)	2 Stranded joints twisted
BandingFoilDrain wire (cross-section)22 AWGwire arrangement(white, blue), (black, red)Cable weigth63,12 g/mMaterial jacketPURShore hardness jacket90 ± 5 Shore AFreedom from ingredients (jacket)lead-free, cadmium-free, CFC-free, halogen-free, silicone-freeOuter-diameter (jacket)6,9 mmTolerance outer diameter (sheath)± 5 %Material wire insulationPE	Cable shielding (type)	copper braid, tinned
Drain wire (cross-section) 22 AWG wire arrangement (white, blue), (black, red) Cable weigth 63,12 g/m Material jacket PUR Shore hardness jacket 90 ± 5 Shore A Freedom from ingredients (jacket) lead-free, cadmium-free, CFC-free, halogen-free, silicone-free Outer-diameter (jacket) 6,9 mm Tolerance outer diameter (sheath) ± 5 % Material wire insulation PE	Cable shielding (coverage)	65 %
wire arrangement (white, blue), (black, red) Cable weigth 63,12 g/m Material jacket PUR Shore hardness jacket 90 ± 5 Shore A Freedom from ingredients (jacket) lead-free, cadmium-free, CFC-free, halogen-free, silicone-free Outer-diameter (jacket) 6,9 mm Tolerance outer diameter (sheath) ± 5 % Material wire insulation PE	Banding	Foil
Cable weigth63,12 g/mMaterial jacketPURShore hardness jacket90 ± 5 Shore AFreedom from ingredients (jacket)lead-free, cadmium-free, CFC-free, halogen-free, silicone-freeOuter-diameter (jacket)6,9 mmTolerance outer diameter (sheath)± 5 %Material wire insulationPE	Drain wire (cross-section)	22 AWG
Material jacket PUR Shore hardness jacket 90 ± 5 Shore A Freedom from ingredients (jacket) lead-free, cadmium-free, CFC-free, halogen-free, silicone-free Outer-diameter (jacket) 6,9 mm Tolerance outer diameter (sheath) ± 5 % Material wire insulation PE	wire arrangement	(white, blue), (black, red)
Shore hardness jacket 90 ± 5 Shore A Freedom from ingredients (jacket) lead-free, cadmium-free, CFC-free, halogen-free, silicone-free Outer-diameter (jacket) 6,9 mm Tolerance outer diameter (sheath) ± 5 % Material wire insulation PE	Cable weigth	63,12 g/m
Freedom from ingredients (jacket) lead-free, cadmium-free, CFC-free, halogen-free, silicone-free Outer-diameter (jacket) 6,9 mm Tolerance outer diameter (sheath) ± 5 % Material wire insulation PE	Material jacket	PUR
Outer-diameter (jacket) 6,9 mm Tolerance outer diameter (sheath) ± 5 % Material wire insulation PE	Shore hardness jacket	90 ± 5 Shore A
Tolerance outer diameter (sheath) ± 5 % Material wire insulation PE	Freedom from ingredients (jacket)	lead-free, cadmium-free, CFC-free, halogen-free, silicone-free
Material wire insulation PE	Outer-diameter (jacket)	6,9 mm
	Tolerance outer diameter (sheath)	±5%
Amount wires 2	Material wire insulation	PE
	Amount wires	2
Outer diameter insulation 2,1 mm	Outer diameter insulation	2,1 mm
Outer diameter tolerance core insulation ± 5 %	Outer diameter tolerance core insulation	±5%

The information in this Product-PDF has been compiled with the utmost care. Liability for the correctness completeness and topicality of the information is restricted to gross negligence. Version: 2024-04-27



Shore hardness wire insulation	64 ± 5 Shore D
Ingredient freeness wire insulation	lead-free, CFC-free, halogen-free
Amount strands (wire)	19
Diameter of single wires	24 AWG
Conductor crosssection (wire)	24 AWG
Drain wire (cross-section)	22 AWG
Material conductor wire	copper stranded wire, tinned
Electrical function wire	Data
Material wire insulation (Data)	PE
Outer diameter wire insulation (Data)	1,5 mm
Tolerance outer diameter wire insulation (data)	± 53 %
Ingredient freeness wire insulation (Data)	lead-free, CFC-free, halogen-free
Amount wires (Data)	2
Amount strands wire (Data)	19
Diameter of single wires (Data)	22 AWG
Conductor crosssection wire (Data)	22 AWG
Material conductor wire (Data)	copper stranded wire, tinned
Electrical function wire (data)	Power
Traversing distance (C-track)	5 m
Current load capacity (standard)	to DIN VDE 0298-4
Current load capacity min. wire	4,5 A
Current load capacity min. Wire (Data)	6 A
Electrical function wire	Data
Electrical function wire (data)	Power
Characteristic impedance	120 Ω ± 10 % @ 1 MHz
Electrical resistance line constant wire	78 Ω/km
Electrical resistance coating wire (Data)	54 Ω/km
Nominal voltage power AC max.	300 V
Electric capacitance (power)	40000 pF/km
AC withstand voltage power (wire - shield)	2 kV @ 60 s
AC withstand voltage power (wire - wire)	2 kV @ 60 s
Min. operating temperature (static)	-40 °C
Max. operating temperature (fixed)	2° 08
Operating temperature min. (dynamic)	-30 °C
Operating temperature max. (dynamic)	70 °C
Flame resistance	UL 1581 § 1100 FT2 IEC 60332-2-2 UL 1581 § 1090
chemical resistance	Good, application-related testing
Gasoline resistance	Good, application-related testing
Oil resistance	DIN EN 60811-404 Good, application-related testing
No. of bending cycles (C-track)	1 Mio.
Bending radius (installation)	x Outer diameter
Bending radius (fixed)	6 x Outer diameter
Bending radius (dynamic)	10 x Outer diameter
No. of torsion cycles	2 Mio.
Torsion speed	35 cycles/min
Torsion stress	± 30 °/m

The information in this Product-PDF has been compiled with the utmost care. Liability for the correctness completeness and topicality of the information is restricted to gross negligence. Version: 2024-04-27