

## M12 male 0° / M12 female 90° A-cod.

PVC 3x0.34 gy UL/CSA 14m

Male straight – female 90° M12 – M12, 3-pole bridged

Art-No. 7005 - M12 Lite - (plastic hexagonal screw) on request

Plastic housings with good resistance against chemicals and oils.

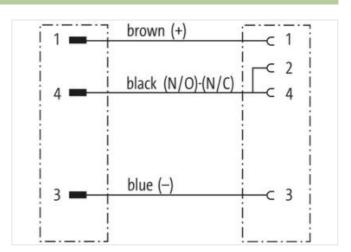
The resistance to aggressive media should be individually tested for your application. Further details on request.

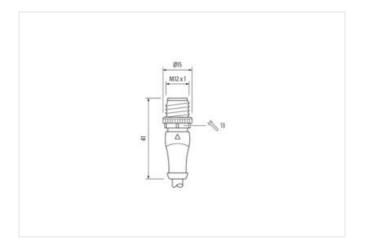
Further cable lengths on request.

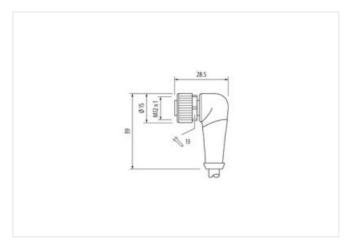
## **Link to Product**

## Illustration

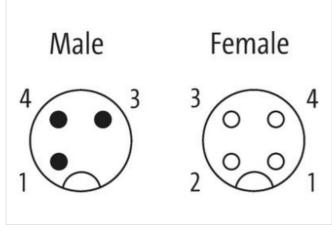












Product may differ from Image













Cable length	14 m
Side 1	
Tightening torque	0,6 Nm
Mounting method	inserted, screwed
Coating contact	gold plated
Family construction form	M12
Thread	M12 x 1
suitable for corrugated tube (internal Ø)	10 mm
Coding	A
Material contact	Copper alloy
Material	PUR
No. of poles	3
Width across flats	SW13
Degree of protection (EN IEC 60529)	IP65, IP66K, IP67
Side 2	
Tightening torque	0,6 Nm
Mounting method	inserted, screwed
Coating contact	gold plated
Family construction form	M12
Thread	M12 x 1
suitable for corrugated tube (internal $\emptyset$ )	10 mm
Coding	A
Material contact	Copper alloy
Material	PUR
No. of poles	4
Width across flats	SW13
Commercial data	
ECLASS-6.0	27279218
ECLASS-7.0	27279218
ECLASS-8.0	27279218
ECLASS-9.0	27060311
ECLASS-10.1	27060311
ECLASS-11.1	27060311

The information in this Product-PDF has been compiled with the utmost care. Liability for the correctness completeness and topicality of the information is restricted to gross negligence. Version: 2024-05-20



stay connected

ECLASS-12.0	27060311
ETIM-5.0	EC001855
customs tariff number	85444290
GTIN	4048879175982
Packaging unit	1
Electrical data   Supply	
Operating voltage AC max.	250 V
Operating voltage DC max.	250 V
Operating voltage AC (UL-listed)	30 V
Operating voltage DC (UL-listed)	30 V
Current operating per contact max.	4 A
Diagnostics	
Status indication LED	no
Installation   Connection	
Mounting set	M12 x 1
Device protection   Electrical	
Additional condition protection degree	incerted screwed
Pollution Degree	inserted, screwed 3
	2,5 kV
Rated surge voltage  Material group (IEC 60664-1)	2,5 KV
	'
Mechanical data   Material data	
Coating locking	Nickeled
Coating of fitting	nickel plated
Material gasket	FKM
Locking material	Zinc die-casting
Material screw connection	Zinc die-casting
Mechanical data   Mounting data	
Mounting method	inserted, screwed, Shaking protection
Environmental characteristics   Climatic	
Operating temperature min.	-25 °C
. • • • • •	
Operating temperature max.	85 °C
Operating temperature max.	85 °C
Operating temperature max.  Additional condition temperature range  Important installation notes	85 °C depending on cable quality
Operating temperature max.  Additional condition temperature range	85 °C
Operating temperature max.  Additional condition temperature range  Important installation notes  Note on strain relief  Note on bending radius	85 °C depending on cable quality  Protect the connectors by suitable measures from mechanical loads, e.g. by the usage of cable ties.  Attention: Observe the permissible bending radii when laying cables, as the IP protection class can be
Operating temperature max.  Additional condition temperature range  Important installation notes  Note on strain relief  Note on bending radius  Conformity	depending on cable quality  Protect the connectors by suitable measures from mechanical loads, e.g. by the usage of cable ties.  Attention: Observe the permissible bending radii when laying cables, as the IP protection class can be endangered by excessive bending forces.
Operating temperature max.  Additional condition temperature range  Important installation notes  Note on strain relief  Note on bending radius  Conformity  Product standard	85 °C depending on cable quality  Protect the connectors by suitable measures from mechanical loads, e.g. by the usage of cable ties.  Attention: Observe the permissible bending radii when laying cables, as the IP protection class can be
Operating temperature max.  Additional condition temperature range  Important installation notes  Note on strain relief  Note on bending radius  Conformity  Product standard  Installation   Cable	depending on cable quality  Protect the connectors by suitable measures from mechanical loads, e.g. by the usage of cable ties.  Attention: Observe the permissible bending radii when laying cables, as the IP protection class can be endangered by excessive bending forces.  DIN EN 61076-2-101 (M12)
Operating temperature max.  Additional condition temperature range  Important installation notes  Note on strain relief  Note on bending radius  Conformity  Product standard  Installation   Cable  Cable identification	depending on cable quality  Protect the connectors by suitable measures from mechanical loads, e.g. by the usage of cable ties.  Attention: Observe the permissible bending radii when laying cables, as the IP protection class can be endangered by excessive bending forces.  DIN EN 61076-2-101 (M12)
Operating temperature max.  Additional condition temperature range  Important installation notes  Note on strain relief  Note on bending radius  Conformity  Product standard  Installation   Cable  Cable identification  Cable Type	depending on cable quality  Protect the connectors by suitable measures from mechanical loads, e.g. by the usage of cable ties.  Attention: Observe the permissible bending radii when laying cables, as the IP protection class can be endangered by excessive bending forces.  DIN EN 61076-2-101 (M12)
Operating temperature max.  Additional condition temperature range  Important installation notes  Note on strain relief  Note on bending radius  Conformity  Product standard  Installation   Cable  Cable identification  Cable Type  Jacket Color	depending on cable quality  Protect the connectors by suitable measures from mechanical loads, e.g. by the usage of cable ties.  Attention: Observe the permissible bending radii when laying cables, as the IP protection class can be endangered by excessive bending forces.  DIN EN 61076-2-101 (M12)  213  1  gray
Operating temperature max.  Additional condition temperature range  Important installation notes  Note on strain relief  Note on bending radius  Conformity  Product standard  Installation   Cable  Cable identification  Cable Type  Jacket Color  Type of Certificate	depending on cable quality  Protect the connectors by suitable measures from mechanical loads, e.g. by the usage of cable ties.  Attention: Observe the permissible bending radii when laying cables, as the IP protection class can be endangered by excessive bending forces.  DIN EN 61076-2-101 (M12)  213  1  gray  cURus
Operating temperature max.  Additional condition temperature range  Important installation notes  Note on strain relief  Note on bending radius  Conformity  Product standard  Installation   Cable  Cable identification  Cable Type  Jacket Color  Type of Certificate  Amount stranding	depending on cable quality  Protect the connectors by suitable measures from mechanical loads, e.g. by the usage of cable ties.  Attention: Observe the permissible bending radii when laying cables, as the IP protection class can be endangered by excessive bending forces.  DIN EN 61076-2-101 (M12)  213  1  gray  cURus  1
Operating temperature max.  Additional condition temperature range  Important installation notes  Note on strain relief  Note on bending radius  Conformity  Product standard  Installation   Cable  Cable identification  Cable Type  Jacket Color  Type of Certificate  Amount stranding  Stranding	depending on cable quality  Protect the connectors by suitable measures from mechanical loads, e.g. by the usage of cable ties.  Attention: Observe the permissible bending radii when laying cables, as the IP protection class can be endangered by excessive bending forces.  DIN EN 61076-2-101 (M12)  213  1  gray  cURus  1  3 wires twisted
Operating temperature max.  Additional condition temperature range  Important installation notes  Note on strain relief  Note on bending radius  Conformity  Product standard  Installation   Cable  Cable identification  Cable Type  Jacket Color  Type of Certificate  Amount stranding  Stranding  wire arrangement	depending on cable quality  Protect the connectors by suitable measures from mechanical loads, e.g. by the usage of cable ties.  Attention: Observe the permissible bending radii when laying cables, as the IP protection class can be endangered by excessive bending forces.  DIN EN 61076-2-101 (M12)  213  1  gray  cURus  1  3 wires twisted  brown, black, blue
Operating temperature max.  Additional condition temperature range  Important installation notes  Note on strain relief  Note on bending radius  Conformity  Product standard  Installation   Cable  Cable identification  Cable Type  Jacket Color  Type of Certificate  Amount stranding  Stranding  wire arrangement  Cable weigth	depending on cable quality  Protect the connectors by suitable measures from mechanical loads, e.g. by the usage of cable ties.  Attention: Observe the permissible bending radii when laying cables, as the IP protection class can be endangered by excessive bending forces.  DIN EN 61076-2-101 (M12)  213  1  gray  cURus  1  3 wires twisted  brown, black, blue  34,1 g/m
Operating temperature max.  Additional condition temperature range  Important installation notes  Note on strain relief  Note on bending radius  Conformity  Product standard  Installation   Cable  Cable identification  Cable Type  Jacket Color  Type of Certificate  Amount stranding  Stranding  wire arrangement  Cable weigth  Material jacket	depending on cable quality  Protect the connectors by suitable measures from mechanical loads, e.g. by the usage of cable ties.  Attention: Observe the permissible bending radii when laying cables, as the IP protection class can be endangered by excessive bending forces.  DIN EN 61076-2-101 (M12)  213  1  gray  cURus  1  3 wires twisted  brown, black, blue  34,1 g/m  PVC
Operating temperature max.  Additional condition temperature range  Important installation notes  Note on strain relief  Note on bending radius  Conformity  Product standard  Installation   Cable  Cable identification  Cable Type  Jacket Color  Type of Certificate  Amount stranding  Stranding  wire arrangement  Cable weigth  Material jacket  Shore hardness jacket	85 °C  depending on cable quality  Protect the connectors by suitable measures from mechanical loads, e.g. by the usage of cable ties.  Attention: Observe the permissible bending radii when laying cables, as the IP protection class can be endangered by excessive bending forces.  DIN EN 61076-2-101 (M12)  213  1  gray  cURus  1  3 wires twisted  brown, black, blue  34,1 g/m  PVC  85 ± 5 Shore A
Operating temperature max.  Additional condition temperature range  Important installation notes  Note on strain relief  Note on bending radius  Conformity  Product standard  Installation   Cable  Cable identification  Cable Type  Jacket Color  Type of Certificate  Amount stranding  Stranding  wire arrangement  Cable weigth  Material jacket	depending on cable quality  Protect the connectors by suitable measures from mechanical loads, e.g. by the usage of cable ties.  Attention: Observe the permissible bending radii when laying cables, as the IP protection class can be endangered by excessive bending forces.  DIN EN 61076-2-101 (M12)  213  1  gray  cURus  1  3 wires twisted  brown, black, blue  34,1 g/m  PVC

The information in this Product-PDF has been compiled with the utmost care. Liability for the correctness completeness and topicality of the information is restricted to gross negligence. Version: 2024-05-20



Tolerance outer diameter (sheath)	±5%
Material wire insulation	PVC
Amount wires	3
Outer diameter insulation	1,25 mm
Outer diameter tolerance core insulation	± 5 %
Shore hardness wire insulation	45 ± 5 Shore D
Material properties wire insulation	good machinability
Ingredient freeness wire insulation	lead-free, cadmium-free, CFC-free, silicone-free
Amount strands (wire)	19
Diameter of single wires	0,15 mm
Conductor crosssection (wire)	0,34 mm²
Material conductor wire	Stranded copper wire, bare
Conductor type (wire)	Strand class 5
Nominal voltage AC max.	300 V
Current load capacity (standard)	to DIN VDE 0298-4
Current load capacity min. wire	6 A
Electrical resistance line constant wire	57 Ω/km @ 20 °C
AC withstand voltage (wire - wire)	2 kV @ 60 s
Power frequency withstand voltage (wire - jacket)	2 kV @ 60 s
Min. operating temperature (static)	-30 °C
Max. operating temperature (fixed)	80 °C
Operating temperature min. (dynamic)	-5 °C
Operating temperature max. (dynamic)	80 °C
Flame resistance	IEC 60332-2-2   UL 1581 § 1100 FT2   UL 1581 § 1090
chemical resistance	Good, application-related testing
Gasoline resistance	Good, application-related testing
Oil resistance	Good, application-related testing   DIN EN 60811-404
Bending radius (fixed)	5 x Outer diameter
Bending radius (dynamic)	10 x Outer diameter