

## M12 male $0^{\circ}$ / M12 female $90^{\circ}$ A-cod.

PUR 3x0.34 ye UL/CSA 20m

## ⚠ NOTICE ⚠ PRODUCT IS DISCONTINUED. PLEASE HAVE A LOOK AT THE ALTERNATIVE PRODUCTS.

Male straight - female 90°

M12 - M12, 3-pole

Art-No. 7005 - M12 Lite - (plastic hexagonal screw) on request

Plastic housings with good resistance against chemicals and oils.

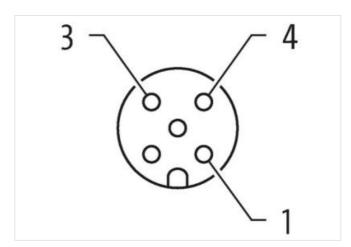
The resistance to aggressive media should be individually tested for your application. Further details on request.

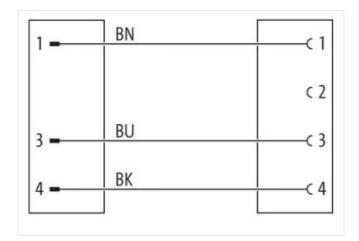
Further cable lengths on request.

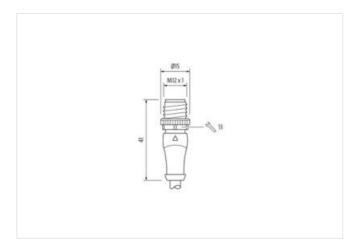
## **Link to Product**

## Illustration



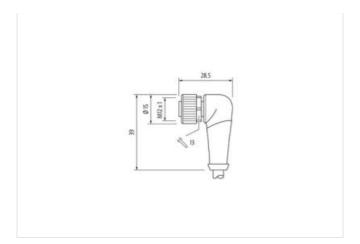


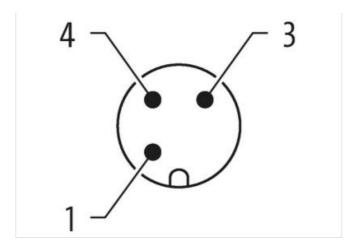






stay connected





Product may differ from Image



Cable length





20 m







Side 1	
Tightening torque	0,6 Nm
Mounting method	inserted, screwed
Family construction form	M12
Thread	M12 x 1
suitable for corrugated tube (internal Ø)	10 mm
Coding	A
Material	PUR
Width across flats	SW13
Degree of protection (EN IEC 60529)	IP65, IP66K, IP67
Side 2	
Tightening torque	0,6 Nm
Mounting method	inserted, screwed
Family construction form	M12
Thread	M12 x 1
suitable for corrugated tube (internal Ø)	10 mm
Coding	A
Material	PUR
Width across flats	SW13
Degree of protection (EN IEC 60529)	IP65, IP66K, IP67
Commercial data	
ECLASS-6.0	27279218
ECLASS-6.1	27279218
ECLASS-7.0	27279218
ECLASS-8.0	27279218
ECLASS-9.0	27060311
ECLASS-10.1	27060311
ECLASS-11.1	27060311
ECLASS-12.0	27060311
ETIM-5.0	EC001855
customs tariff number	85444290
GTIN	4048879857437

The information in this Product-PDF has been compiled with the utmost care. Liability for the correctness completeness and topicality of the information is restricted to gross negligence. Version: 2024-05-21



stay connected

	1
Electrical data   Supply	
Operating voltage AC max.	250 V
Operating voltage DC max.	250 V
Operating voltage AC (UL-listed)	30 V
Operating voltage DC (UL-listed)	30 V
Current operating per contact max.	4 A
Installation   Connection	
Mounting set	M12 x 1
Device protection   Electrical	
Additional condition protection degree	inserted, screwed
Pollution Degree	3
Rated surge voltage	2,5 kV
Material group (IEC 60664-1)	
Mechanical data   Material data	
•	AP-d-sh-d
Coating locking	Nickeled
Coating of fitting	nickel plated
Locking material	Zinc die costing
Material screw connection	Zinc die-casting
Mechanical data   Mounting data	
Mounting method	inserted, screwed, Shaking protection
Environmental characteristics   Climatic	
Operating temperature min.	-25 °C
Operating temperature max.	85 °C
Additional condition temperature range	depending on cable quality
Conformity	
Product standard	DIN EN 61076-2-101 (M12)
Cable	
Cable identification	023
Cable Type	2 (PUR/PVC)
Cable Type Approval (cable)	2 (PUR/PVC) UL (AWM-Style 20549/1731), CSA; CE conform
Cable Type Approval (cable) Cable weight [g/m]	2 (PUR/PVC)  UL (AWM-Style 20549/1731), CSA; CE conform  35,97 g
Cable Type Approval (cable) Cable weight [g/m] Material wire	2 (PUR/PVC)  UL (AWM-Style 20549/1731), CSA; CE conform  35,97 g  Cu wire, bare
Cable Type  Approval (cable)  Cable weight [g/m]  Material wire  Resistor (core)	2 (PUR/PVC)  UL (AWM-Style 20549/1731), CSA; CE conform  35,97 g  Cu wire, bare  max. 57 Ω/km (20 °C)
Cable Type  Approval (cable)  Cable weight [g/m]  Material wire  Resistor (core)  Single wire Ø (core)	2 (PUR/PVC)  UL (AWM-Style 20549/1731), CSA; CE conform  35,97 g  Cu wire, bare  max. 57 Ω/km (20 °C)  0.1 mm
Cable Type  Approval (cable)  Cable weight [g/m]  Material wire  Resistor (core)  Single wire Ø (core)  Construction (core)	2 (PUR/PVC)  UL (AWM-Style 20549/1731), CSA; CE conform  35,97 g  Cu wire, bare  max. 57 Ω/km (20 °C)  0.1 mm  42× 0.1 mm (multi-strand wire class 6)
Cable Type  Approval (cable)  Cable weight [g/m]  Material wire  Resistor (core)  Single wire Ø (core)  Construction (core)  Diameter (core)	2 (PUR/PVC)  UL (AWM-Style 20549/1731), CSA; CE conform  35,97 g  Cu wire, bare  max. 57 Ω/km (20 °C)  0.1 mm  42× 0.1 mm (multi-strand wire class 6)  3× 0.34 mm²
Cable Type  Approval (cable)  Cable weight [g/m]  Material wire  Resistor (core)  Single wire Ø (core)  Construction (core)  Diameter (core)	2 (PUR/PVC)  UL (AWM-Style 20549/1731), CSA; CE conform  35,97 g  Cu wire, bare  max. 57 Ω/km (20 °C)  0.1 mm  42× 0.1 mm (multi-strand wire class 6)  3× 0.34 mm²  similar to AWG 22
Cable Type  Approval (cable) Cable weight [g/m]  Material wire Resistor (core) Single wire Ø (core) Construction (core) Diameter (core)  AWG  Material wire isolation	2 (PUR/PVC)  UL (AWM-Style 20549/1731), CSA; CE conform  35,97 g  Cu wire, bare  max. 57 Ω/km (20 °C)  0.1 mm  42× 0.1 mm (multi-strand wire class 6)  3× 0.34 mm²  similar to AWG 22  PVC
Cable Type  Approval (cable)  Cable weight [g/m]  Material wire  Resistor (core)  Single wire Ø (core)  Construction (core)  Diameter (core)  AWG  Material wire isolation  Material property wire insulation	2 (PUR/PVC)  UL (AWM-Style 20549/1731), CSA; CE conform  35,97 g  Cu wire, bare  max. 57 Ω/km (20 °C)  0.1 mm  42× 0.1 mm (multi-strand wire class 6)  3× 0.34 mm²  similar to AWG 22
Cable Type Approval (cable) Cable weight [g/m] Material wire Resistor (core) Single wire Ø (core) Construction (core) Diameter (core) AWG Material wire isolation Material property wire insulation Shore hardness wire isolation	2 (PUR/PVC)  UL (AWM-Style 20549/1731), CSA; CE conform  35,97 g  Cu wire, bare  max. 57 Ω/km (20 °C)  0.1 mm  42× 0.1 mm (multi-strand wire class 6)  3× 0.34 mm²  similar to AWG 22  PVC  CFC-, cadmium-, silicone- and lead-free  43 ±5 D
Cable Type Approval (cable) Cable weight [g/m] Material wire Resistor (core) Single wire Ø (core) Construction (core) Diameter (core) AWG Material wire isolation Material property wire insulation Shore hardness wire isolation Wire-Ø incl. isolation	2 (PUR/PVC)  UL (AWM-Style 20549/1731), CSA; CE conform  35,97 g  Cu wire, bare  max. 57 Ω/km (20 °C)  0.1 mm  42× 0.1 mm (multi-strand wire class 6)  3× 0.34 mm²  similar to AWG 22  PVC  CFC-, cadmium-, silicone- and lead-free  43 ±5 D  1.25 mm ±5%
Cable Type Approval (cable) Cable weight [g/m] Material wire Resistor (core) Single wire Ø (core) Construction (core) Diameter (core) AWG Material wire isolation Material property wire insulation Shore hardness wire isolation Wire-Ø incl. isolation Color/numbering of wires	2 (PUR/PVC)  UL (AWM-Style 20549/1731), CSA; CE conform  35,97 g  Cu wire, bare  max. 57 Ω/km (20 °C)  0.1 mm  42× 0.1 mm (multi-strand wire class 6)  3× 0.34 mm²  similar to AWG 22  PVC  CFC-, cadmium-, silicone- and lead-free  43 ±5 D  1.25 mm ±5%  br, bk, bl
Cable Type  Approval (cable) Cable weight [g/m] Material wire Resistor (core) Single wire Ø (core) Construction (core) Diameter (core) AWG Material wire isolation Material property wire insulation Shore hardness wire isolation Wire-Ø incl. isolation Color/numbering of wires Stranding combination	2 (PUR/PVC)  UL (AWM-Style 20549/1731), CSA; CE conform  35,97 g  Cu wire, bare  max. 57 Ω/km (20 °C)  0.1 mm  42× 0.1 mm (multi-strand wire class 6)  3× 0.34 mm²  similar to AWG 22  PVC  CFC-, cadmium-, silicone- and lead-free  43 ±5 D  1.25 mm ±5%  br, bk, bl  3 wires twisted
Cable Type  Approval (cable) Cable weight [g/m] Material wire Resistor (core) Single wire Ø (core) Construction (core) Diameter (core) Mayo Material wire isolation Material property wire insulation Shore hardness wire isolation Color/numbering of wires Stranding combination Shield	2 (PUR/PVC)  UL (AWM-Style 20549/1731), CSA; CE conform  35,97 g  Cu wire, bare  max. 57 Ω/km (20 °C)  0.1 mm  42× 0.1 mm (multi-strand wire class 6)  3× 0.34 mm²  similar to AWG 22  PVC  CFC-, cadmium-, silicone- and lead-free  43 ±5 D  1.25 mm ±5%  br, bk, bl  3 wires twisted  no
Cable Type  Approval (cable) Cable weight [g/m] Material wire Resistor (core) Single wire Ø (core) Construction (core) Diameter (core) AWG Material wire isolation Material property wire insulation Shore hardness wire isolation Wire-Ø incl. isolation Color/numbering of wires Stranding combination	2 (PUR/PVC)  UL (AWM-Style 20549/1731), CSA; CE conform  35,97 g  Cu wire, bare  max. 57 Ω/km (20 °C)  0.1 mm  42× 0.1 mm (multi-strand wire class 6)  3× 0.34 mm²  similar to AWG 22  PVC  CFC-, cadmium-, silicone- and lead-free  43 ±5 D  1.25 mm ±5%  br, bk, bl  3 wires twisted  no  PUR/PVC
Cable Type  Approval (cable) Cable weight [g/m] Material wire Resistor (core) Single wire Ø (core) Construction (core) Diameter (core) Mayo Material wire isolation Material property wire insulation Shore hardness wire isolation Color/numbering of wires Stranding combination Shield	2 (PUR/PVC)  UL (AWM-Style 20549/1731), CSA; CE conform  35,97 g  Cu wire, bare  max. 57 Ω/km (20 °C)  0.1 mm  42× 0.1 mm (multi-strand wire class 6)  3× 0.34 mm²  similar to AWG 22  PVC  CFC-, cadmium-, silicone- and lead-free  43 ±5 D  1.25 mm ±5%  br, bk, bl  3 wires twisted  no
Cable Type Approval (cable) Cable weight [g/m] Material wire Resistor (core) Single wire Ø (core) Construction (core) Diameter (core) AWG Material wire isolation Material property wire insulation Shore hardness wire isolation Wire-Ø incl. isolation Color/numbering of wires Stranding combination Shield Material jacket	2 (PUR/PVC)  UL (AWM-Style 20549/1731), CSA; CE conform  35,97 g  Cu wire, bare  max. 57 Ω/km (20 °C)  0.1 mm  42× 0.1 mm (multi-strand wire class 6)  3× 0.34 mm²  similar to AWG 22  PVC  CFC-, cadmium-, silicone- and lead-free  43 ±5 D  1.25 mm ±5%  br, bk, bl  3 wires twisted  no  PUR/PVC  CFC-, halogen-, cadmium-, silicone- and lead-free, matt, low-adhesion, machine easy to process, abrasion-
Cable Type Approval (cable) Cable weight [g/m] Material wire Resistor (core) Single wire Ø (core) Construction (core) Diameter (core) MAWG Material wire isolation Material property wire insulation Shore hardness wire isolation Color/numbering of wires Stranding combination Shield Material property (jacket)	2 (PUR/PVC)  UL (AWM-Style 20549/1731), CSA; CE conform  35,97 g  Cu wire, bare  max. 57 Ω/km (20 °C)  0.1 mm  42× 0.1 mm (multi-strand wire class 6)  3× 0.34 mm²  similar to AWG 22  PVC  CFC-, cadmium-, silicone- and lead-free  43 ±5 D  1.25 mm ±5%  br, bk, bl  3 wires twisted  no  PUR/PVC  CFC-, halogen-, cadmium-, silicone- and lead-free, matt, low-adhesion, machine easy to process, abrasion-resistant, hydrolysis and microbial resistant

The information in this Product-PDF has been compiled with the utmost care. Liability for the correctness completeness and topicality of the information is restricted to gross negligence. Version: 2024-05-21



chemical resistance	good resistance to oil, gasoline and chemicals
Nominal voltage	UL 300 V AC
Test voltage	2000 V AC
Current load capacity	to DIN VDE 0298-4
Temperature range (fixed)	-30+80 °C
Temperature range (mobile)	-5+80 °C
Bending radius (fixed)	10× outer Ø
Bending radius (dynamic)	15× outer Ø
No. of bending cycles (C-track)	max. 2 Mio. (25 °C)
Travel speed (C-track)	max. 3.3 m/s
Acceleration (C-track)	max. 5 m/s <sup>2</sup>