

## M12 male 0° / M12 female 0° A-cod.

PUR 5x0.34 bk UL/CSA 3m

## ⚠ NOTICE ⚠ PRODUCT IS DISCONTINUED. PLEASE HAVE A LOOK AT THE ALTERNATIVE PRODUCTS.

Male straight – female straight M12 – M12, 5-pole

A-coded

Art-No. 7005 - M12 Lite - (plastic hexagonal screw) on request

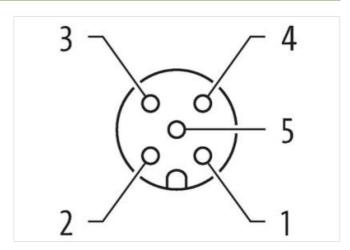
Plastic housings with good resistance against chemicals and oils.


The resistance to aggressive media should be individually tested for your application. Further details on request. Further cable lengths on request.

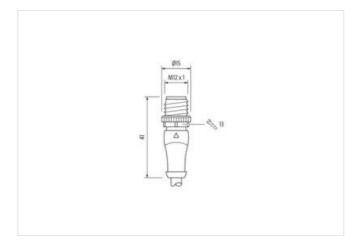
## **Link to Product**

## Illustration





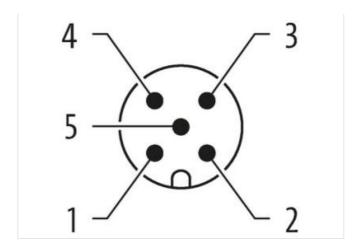






stay connected





Product may differ from Image













Cable length	3 m
Side 1	
Tightening torque	0,6 Nm
Mounting method	inserted, screwed
Family construction form	M12
Thread	M12 x 1
suitable for corrugated tube (internal Ø)	10 mm
Cable outlet	straight
Coding	A
Material	PUR
No. of poles	5
Width across flats	SW13
Degree of protection (EN IEC 60529)	IP65, IP66K, IP67
Side 2	
Tightening torque	0,6 Nm
Mounting method	inserted, screwed
Family construction form	M12
Thread	M12 x 1
suitable for corrugated tube (internal Ø)	10 mm
Cable outlet	straight
Coding	A
Material	PUR
No. of poles	5
Width across flats	SW13
Degree of protection (EN IEC 60529)	IP65, IP66K, IP67
Commercial data	
ECLASS-6.0	27279218
ECLASS-6.1	27279218
ECLASS-7.0	27279218
ECLASS-8.0	27279218
ECLASS-9.0	27060311
ECLASS-10.1	27060311



stay connected

ECLASS-11.1	27060311
ECLASS-12.0	27060311
ETIM-5.0	EC001855
customs tariff number	85444290
GTIN	4048879181679
Packaging unit	1
Electrical data   Supply	
Operating voltage AC max.	125 V
Operating voltage DC max.	125 V
Operating voltage AC (UL-listed)	30 V
Operating voltage DC (UL-listed)	30 V
Current operating per contact max.	4 A
Installation   Connection	
Mounting set	M12 x 1
Device protection   Electrical	
Degree of protection (EN IEC 60529)	IP65, IP67, IP66K
Additional condition protection degree	inserted, screwed
Pollution Degree	3
Rated surge voltage	1,5 kV
Material group (IEC 60664-1)	
Mechanical data   Material data	
Coating locking	Nickeled
Coating of fitting	nickel plated
Locking material	Zinc die-casting
Material screw connection	Zinc die-casting
Mechanical data   Mounting data	
Mounting method	inserted, screwed, Shaking protection
Environmental characteristics   Climatic	
Operating temperature min.	-25 °C
Operating temperature max.	85 °C
Additional condition temperature range	depending on cable quality
Important installation notes	
Note on strain relief	Protect the connectors by suitable measures from mechanical loads, e.g. by the usage of cable ties.
Note on bending radius	Attention: Observe the permissible bending radii when laying cables, as the IP protection class can be endangered by excessive bending forces.
Conformity	
Product standard	DIN EN 61076-2-101 (M12)
i rodaot staridard	2.1. 2.1. 3.10.0 2. 10.1 (WILE)
Cable	
Cable	
Cable identification	625
Cable identification Cable Type	2 (PUR/PVC)
Cable identification Cable Type Approval (cable)	2 (PUR/PVC)  UL (AWM-Style 20549/1731), CSA; CE conform
Cable identification Cable Type Approval (cable) Cable weight [g/m]	2 (PUR/PVC)  UL (AWM-Style 20549/1731), CSA; CE conform  54,78 g
Cable identification Cable Type Approval (cable) Cable weight [g/m] Material wire	2 (PUR/PVC)  UL (AWM-Style 20549/1731), CSA; CE conform  54,78 g  Cu wire, bare
Cable identification Cable Type Approval (cable) Cable weight [g/m] Material wire Resistor (core)	2 (PUR/PVC)  UL (AWM-Style 20549/1731), CSA; CE conform  54,78 g  Cu wire, bare  max. 57 Ω/km (20 °C)
Cable identification Cable Type Approval (cable) Cable weight [g/m] Material wire Resistor (core) Single wire Ø (core)	2 (PUR/PVC)  UL (AWM-Style 20549/1731), CSA; CE conform  54,78 g  Cu wire, bare  max. 57 Ω/km (20 °C)  0.1 mm
Cable identification Cable Type Approval (cable) Cable weight [g/m] Material wire Resistor (core) Single wire Ø (core) Construction (core)	2 (PUR/PVC)  UL (AWM-Style 20549/1731), CSA; CE conform  54,78 g  Cu wire, bare  max. 57 Ω/km (20 °C)  0.1 mm  42× 0.1 mm (multi-strand wire class 6)
Cable identification Cable Type Approval (cable) Cable weight [g/m] Material wire Resistor (core) Single wire Ø (core) Construction (core) Diameter (core)	2 (PUR/PVC)  UL (AWM-Style 20549/1731), CSA; CE conform  54,78 g  Cu wire, bare  max. 57 Ω/km (20 °C)  0.1 mm  42× 0.1 mm (multi-strand wire class 6)  5× 0.34 mm²
Cable identification Cable Type Approval (cable) Cable weight [g/m] Material wire Resistor (core) Single wire Ø (core) Construction (core) Diameter (core) AWG	2 (PUR/PVC)  UL (AWM-Style 20549/1731), CSA; CE conform  54,78 g  Cu wire, bare  max. 57 Ω/km (20 °C)  0.1 mm  42× 0.1 mm (multi-strand wire class 6)  5× 0.34 mm²  similar to AWG 22
Cable identification Cable Type Approval (cable) Cable weight [g/m] Material wire Resistor (core) Single wire Ø (core) Construction (core) Diameter (core)	2 (PUR/PVC)  UL (AWM-Style 20549/1731), CSA; CE conform  54,78 g  Cu wire, bare  max. 57 Ω/km (20 °C)  0.1 mm  42× 0.1 mm (multi-strand wire class 6)  5× 0.34 mm²

The information in this Product-PDF has been compiled with the utmost care. Liability for the correctness completeness and topicality of the information is restricted to gross negligence. Version: 2024-05-18



Wire-Ø incl. isolation	1.25 mm ±5%
Color/numbering of wires	br, bk, bl, wh, gnye longitudinally striped
Stranding combination	5 wires twisted around central filler
Shield	no
Material jacket	PUR/PVC
Material property (jacket)	CFC-, halogen-, cadmium-, silicone- and lead-free, matt, low-adhesion, machine easy to process, abrasion-resistant, hydrolysis and microbial resistant
Shore hardness jacket	80 ±5 A (PVC-under jacket); 85 ±5 A (PUR-jacket)
Outer-Ø (jacket)	5.0 mm ±5%
Color jacket	black
chemical resistance	good resistance to oil, gasoline and chemicals
Nominal voltage	UL 300 V AC
Test voltage	2000 V AC
Current load capacity	to DIN VDE 0298-4
Temperature range (fixed)	-30+80 °C
Temperature range (mobile)	-5+80 °C
Bending radius (fixed)	10× outer Ø
Bending radius (dynamic)	15× outer Ø
No. of bending cycles (C-track)	max. 2 Mio. (25 °C)
Travel speed (C-track)	max. 3.3 m/s
Acceleration (C-track)	max. 5 m/s²