

## M12 male 0° / M12 female 0° A-cod.

PUR 4x0.34 gy UL/CSA+drag ch. 3.3m

Male straight - female straight

M12 - M12, 4-pole

Art-No. 7005 - M12 Lite - (plastic hexagonal screw) on request

Plastic housings with good resistance against chemicals and oils.

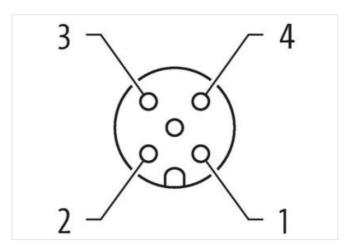
The resistance to aggressive media should be individually tested for your application. Further details on request.

Further cable lengths on request.

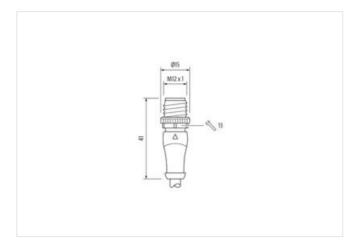
## **Link to Product**

## Illustration



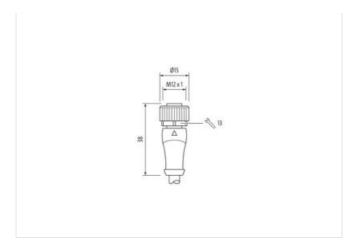


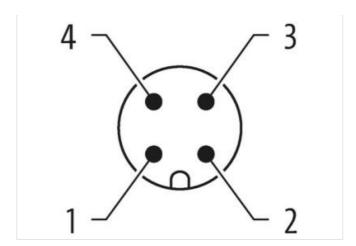






stay connected





Product may differ from Image



Cable length





3,3 m







| Gablo longin   | 0,0 m             |
|--|-------------------|
| Side 1   |                   |
| Tightening torque                                    | 0,6 Nm            |
| Mounting method                                      | inserted, screwed |
| Family construction form                             | M12               |
| Thread   | M12 x 1           |
| suitable for corrugated tube (internal Ø)            | 10 mm             |
| Coding   | A                 |
| Material   | PUR               |
| Width across flats                                   | SW13              |
| Degree of protection (EN IEC 60529)                  | IP65, IP66K, IP67 |
| Side 2   |                   |
| Tightening torque                                    | 0,6 Nm            |
| Mounting method                                      | inserted, screwed |
| Family construction form                             | M12               |
| Thread   | M12 x 1           |
| suitable for corrugated tube (internal $\emptyset$ ) | 10 mm             |
| Coding   | A                 |
| Material   | PUR               |
| Width across flats                                   | SW13              |
| Commercial data                                      |                   |
| ECLASS-6.0   | 27279218          |
| ECLASS-7.0   | 27279218          |
| ECLASS-8.0   | 27279218          |
| ECLASS-9.0   | 27060311          |
| ECLASS-10.1  | 27060311          |
| ECLASS-11.1  | 27060311          |
| ECLASS-12.0  | 27060311          |
| ETIM-5.0   | EC001855          |
| customs tariff number                                | 85444290          |
| GTIN   | 4048879820202     |
| Packaging unit                                       | 1                 |
|  |                   |



stay connected

| De austine contra de AO con ser                                    | 050 V  |
|--|--|
| Operating voltage AC max.  | 250 V  |
| Operating voltage DC max.  | 250 V  |
| Operating voltage AC (UL-listed)                                   | 30 V   |
| Operating voltage DC (UL-listed)                                   | 30 V   |
| Current operating per contact max.                                 | 4 A  |
| Installation   Connection  |  |
| Mounting set   | M12 x 1  |
| Device protection   Electrical                                     |  |
| Additional condition protection degree                             | inserted, screwed  |
| Pollution Degree   | 3  |
| Rated surge voltage  | 2,5 kV   |
| Material group (IEC 60664-1)                                       | 1  |
| Mechanical data   Material data                                    |  |
| Coating locking  | Nickeled   |
| Coating of fitting   | nickel plated  |
| ocking material  | Zinc die-casting   |
| Material screw connection  | Zinc die-casting Zinc die-casting  |
|  |  |
| Mechanical data   Mounting data                                    |  |
| Mounting method  | inserted, screwed, Shaking protection  |
| Environmental characteristics   Climatic                           |  |
| Operating temperature min.   | -25 °C   |
| Operating temperature max.   | 85 °C  |
| Additional condition temperature range                             | depending on cable quality   |
| Important installation notes                                       |  |
| Note on strain relief  | Protect the connectors by suitable measures from mechanical loads, e.g. by the usage of cable ties.  |
| Note on bending radius   | Attention: Observe the permissible bending radii when laying cables, as the IP protection class can be endangered by excessive bending forces. |
| Conformity   |  |
|  | DIN FN 61076 2 101 (M12)   |
| Product standard   | DIN EN 61076-2-101 (M12)   |
| Installation   Cable   |  |
| vire arrangement   | brown, black, blue, white  |
| Cable identification   | 234  |
| Cable Type   | 3  |
| lacket Color   | gray   |
| Type of Certificate  | cURus  |
| Amount stranding   | 1  |
| Stranding  | 4 wires twisted  |
| vire arrangement   | brown, black, blue, white  |
| Cable weigth   | 36,3 g/m   |
| Material jacket  | PUR  |
| Shore hardness jacket  | 90 ± 5 Shore A   |
| reedom from ingredients (jacket)                                   | lead-free, cadmium-free, CFC-free, halogen-free, silicone-free   |
| Outer-diameter (jacket)  | 4,5 mm   |
| olerance outer diameter (sheath)                                   | ±5%  |
| Material wire insulation   | PP   |
| Amount wires   | 4  |
|  | 1,25 mm  |
| Outer diameter insulation  | 1,20 11111   |
| Outer diameter insulation Outer diameter tolerance core insulation | ± 5 %  |



| Amount strands (wire)                             | 42   |
|---|--|
| Diameter of single wires                          | 0,1 mm   |
| Conductor crosssection (wire)                     | 0,34 mm <sup>2</sup>                                 |
| Material conductor wire                           | Stranded copper wire, bare                           |
| Conductor type (wire)                             | strand class 6                                       |
| Nominal voltage AC max.                           | 300 V  |
| Current load capacity (standard)                  | to DIN VDE 0298-4                                    |
| Current load capacity min. wire                   | 4,8 A  |
| Electrical resistance line constant wire          | 57 Ω/km @ 20 °C                                      |
| AC withstand voltage (wire - wire)                | 2,5 kV @ 60 s  |
| Power frequency withstand voltage (wire - jacket) | 2,5 kV @ 60 s  |
| Min. operating temperature (static)               | -40 °C   |
| Max. operating temperature (fixed)                | 80 °C / 90 °C @ 10000 h Operation                    |
| Operating temperature min. (dynamic)              | -25 °C   |
| Operating temperature max. (dynamic)              | 80 °C / 90 °C @ 10000 h Operation                    |
| Flame resistance                                  | IEC 60332-2-2   UL 1581 § 1090   UL 1581 § 1100 FT2  |
| chemical resistance                               | Good, application-related testing                    |
| Gasoline resistance                               | Good, application-related testing                    |
| Oil resistance                                    | Good, application-related testing   DIN EN 60811-404 |
| Bending radius (fixed)                            | 5 x Outer diameter                                   |
| Bending radius (dynamic)                          | 10 x Outer diameter                                  |
| No. of bending cycles (C-track)                   | 10 Mio. @ 25 °C                                      |
| Traversing distance (C-track)                     | 10 m @ 25 °C   horizontal                            |
| Travel speed (C-track)                            | 3 m/s @ 25 °C  |
| No. of torsion cycles                             | 2 Mio.   |
| Torsion stress                                    | ± 180 °/m  |
| Torsion speed                                     | 35 cycles/min  |