

M12 male 0° / M12 female 0° A-cod.

PUR 4x0.34 gy UL/CSA 2.5m

⚠ NOTICE ⚠ PRODUCT IS DISCONTINUED. PLEASE HAVE A LOOK AT THE ALTERNATIVE PRODUCTS.

Male straight - female straight

M12 - M12, 4-pole

Art-No. 7005 - M12 Lite - (plastic hexagonal screw) on request

Plastic housings with good resistance against chemicals and oils.

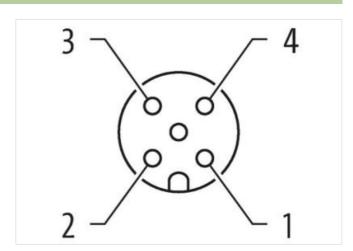
The resistance to aggressive media should be individually tested for your application. Further details on request.

Further cable lengths on request.

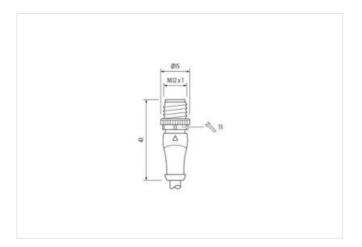
Link to Product

Illustration





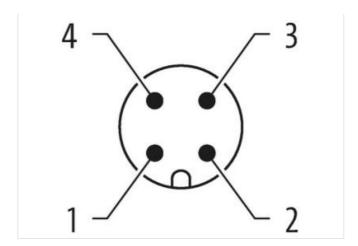






stay connected





Product may differ from Image



Cable length





2,5 m







Side 1	
Tightening torque	0,6 Nm
Mounting method	inserted, screwed
Family construction form	M12
Thread	M12 x 1
suitable for corrugated tube (internal Ø)	10 mm
Coding	A
Material	PUR
Width across flats	SW13
Degree of protection (EN IEC 60529)	IP65, IP66K, IP67
Side 2	
Tightening torque	0,6 Nm
Mounting method	inserted, screwed
Family construction form	M12
Thread	M12 x 1
suitable for corrugated tube (internal \emptyset)	10 mm
Coding	A
Material	PUR
Width across flats	SW13
Commercial data	
ECLASS-6.0	27279218
ECLASS-6.1	27279218
ECLASS-7.0	27279218
ECLASS-8.0	27279218
ECLASS-9.0	27060311
ECLASS-10.1	27060311
ECLASS-11.1	27060311
ECLASS-12.0	27060311
ETIM-5.0	EC001855
customs tariff number	85444290

The information in this Product-PDF has been compiled with the utmost care. Liability for the correctness completeness and topicality of the information is restricted to gross negligence. Version: 2024-05-05



stay connected

Current operating per contact max. Installation Connection Mounting set M12 x 1 Device protection Electrical Additional condition protection degree inserted, screwed Pollution Degree 3 Rated surge voltage 2,5 kV Material group (EC 60684-1) Mechanical data Material data Coating of litting nickel plated Coating and li	Packaging unit	1
Operating voltage DC max. 250 V Operating voltage AC (IU-listed) 30 V Ourrent operating per Cortul steed 30 V Current operating per contact max. 4 A Installation Connection M12 x 1 Mounting set M12 x 1 Perice protection Electrical Additional condition protection degree Additional condition protection degree 3 Ralded surge voltage 2,5 kV Machanical data Material data 1 Coating to filting nickeled Coating to filting nickel plated Locking material Zinc dis-asstring Multivarial screw connection Zinc dis-asstring Mechanical data Multimitid data Winderland screw connection Multimitid screw connection Since discussion Multimitid screw connection 25 °C O	Electrical data Supply	
Operating voltage DC max. 250 V Operating voltage AC (IU-listed) 30 V Ourrent operating per Cortul steed 30 V Current operating per contact max. 4 A Installation Connection M12 x 1 Mounting set M12 x 1 Perice protection Electrical Additional condition protection degree Additional condition protection degree 3 Ralded surge voltage 2,5 kV Machanical data Material data 1 Coating to filting nickeled Coating to filting nickel plated Locking material Zinc dis-asstring Multivarial screw connection Zinc dis-asstring Mechanical data Multimitid data Winderland screw connection Multimitid screw connection Since discussion Multimitid screw connection 25 °C O	Operating voltage AC max.	250 V
Operating youtlage AC (UL islated) 30 V Operating youtlage AC (UL islated) 30 V Commet operating per contact max. 4 A Installation Connection M12 x 1 Device protection Electrical Additional condition protection degree Additional condition protection degree inserted. screwed Pollution Degree 3 Read surge voltage 2,5 kV Material group (EC 8084-1) I Mechanical data Martial data Inserted. Coating of fitting nickleded Coating of fitting nickleded Coating of fitting nickleded Mechanical data Mounting data Inserted, screwed, Shaking protection Michanical data Mounting data Inserted, screwed, Shaking protection Environmental characteristics Climatic Coperating inemperature may Operating inemperature may 45 °C Operating inemperature may depending on cable quality Important installation notes Vote on bending radius Note on strain relief Protect the connectors by suitable measures from mechanical loads, e.g. by the usage of cable tites. Coabic deve		250 V
Operating per contact max. 4 A Incidialitation [Connection M12 x 1 Device projection [Electrical M12 x 1 Device projection [Electrical M24 x 1 Additional condition protection degree inserted, screwed Pollutian Degree 3 Rated surpe voltage 2,5 kV Machanical data [Material data] M3 x 2 x 3 x 3 x 3 x 3 x 3 x 3 x 3 x 3 x		30 V
Installation Connection Mounting set	Operating voltage DC (UL-listed)	30 V
Installation Connection Mounting set	Current operating per contact max.	4 A
Device protection Electrical		
Additional condition protection degree inserted, screwed Pollution Degree 3 Rated surge voltage 2,5 kV Material group (EC 6068-1) 1 Mechanical data Material data Viscensian (Conting Conting C	Mounting set	M12 x 1
Follution Degree 3 Ratied surge voltage 2,5 k/V Material group (IEC 69664-1) 1 Mechanical data Material data Coating of Riting Nickeled Coating of Riting nickel plated Locking material Zinc die-casting Material screw connection Zinc die-casting Mechanical data Mounting data Mechanical data Mounting data Mechanical data Mounting data Inserted, screwed, Shaking protection Environmental characteristics Climatic Coperating temperature max Operating temperature max. 25 °C Additional condition temperature mape depending on cable quality Important installation notes Protect the connectors by suitable measures from mechanical loads, e.g. by the usage of cable ities. Note on bending radius Attention: Observe the permissible bending radii when laying cables, as the IP protection class can be endangered by excessive bending forces. Coalide of Type 24 Cable in Type 2 (PUR/PVC) Approval (cable) UL (AVMI-Style 20549/1731), CSA; CE conform Cable in Type 2 (PUR/PVC) Approval (cable) UL (AVMI-Style 20549/1731), CSA; CE conform	Device protection Electrical	
Follution Degree 3 Ratied surge voltage 2,5 k/V Material group (IEC 69664-1) 1 Mechanical data Material data Coating of Riting Nickeled Coating of Riting nickel plated Locking material Zinc die-casting Material screw connection Zinc die-casting Mechanical data Mounting data Mechanical data Mounting data Mechanical data Mounting data Inserted, screwed, Shaking protection Environmental characteristics Climatic Coperating temperature max Operating temperature max. 25 °C Additional condition temperature mape depending on cable quality Important installation notes Protect the connectors by suitable measures from mechanical loads, e.g. by the usage of cable ities. Note on bending radius Attention: Observe the permissible bending radii when laying cables, as the IP protection class can be endangered by excessive bending forces. Coalide of Type 24 Cable in Type 2 (PUR/PVC) Approval (cable) UL (AVMI-Style 20549/1731), CSA; CE conform Cable in Type 2 (PUR/PVC) Approval (cable) UL (AVMI-Style 20549/1731), CSA; CE conform	Additional condition protection degree	inserted, screwed
Material group (IEC 60064-1) I Mechanical data Material data Mickeled Coating locking Nickeled Coating of litting nickel plated Locking material Zinc die-casting Material screw connection Zinc die-casting Mechanical data Mounting data Mechanical data Mounting data Mounting method inserted, screwed, Shaking protection Environmental characteristics Climatic Coperating temperature min. Coperating temperature max. 85 °C Additional condition temperature range depending on cable quality depending the measures from mechanical loads, e.g., by the usage of cable lies. Note on bardian radial Protect the connectors by suitable measures from mechanical loads, e.g., by the usage of cable lies. Note on bardian gradius Attention: Coserve the permissible bardian gradii when laying cables, as the IP protection class can be endangered by excessive bending forces. Conformity Product standard Din No 61078-2-101 (M12) Cable identification 224 Cable identification 224 Cable identification 24 Cable weight [g/m] 42,68 g Material wire C	Pollution Degree	3
Material group (IEC 60064-1) I Mechanical data Material data Mickeled Coating locking Nickeled Coating of litting nickel plated Locking material Zinc die-casting Material screw connection Zinc die-casting Mechanical data Mounting data Mechanical data Mounting data Mounting method inserted, screwed, Shaking protection Environmental characteristics Climatic Coperating temperature min. Coperating temperature max. 85 °C Additional condition temperature range depending on cable quality depending the measures from mechanical loads, e.g., by the usage of cable lies. Note on bardian radial Protect the connectors by suitable measures from mechanical loads, e.g., by the usage of cable lies. Note on bardian gradius Attention: Coserve the permissible bardian gradii when laying cables, as the IP protection class can be endangered by excessive bending forces. Conformity Product standard Din No 61078-2-101 (M12) Cable identification 224 Cable identification 224 Cable identification 24 Cable weight [g/m] 42,68 g Material wire C		2.5 kV
Coating locking Nickeled Coating of fitting nickel plated Locking material Zinc die-casting Material serve vonnection Zinc die-casting Mechanical data Mounting data inserted, screwed, Shaking protection Environmental Characteristics Climatic Coperating temperature min. -25 °C Operating temperature min. -25 °C Additional condition temperature range depending on cable quality Important installation notes Vince on strain relief Protect the connectors by suitable measures from mechanical loads, e.g. by the usage of cable ties. Note on strain relief Protect the connectors by suitable measures from mechanical loads, e.g. by the usage of cable ties. Conformity Conformity Product standard DIN EN 61076-2-101 (M12) Cable V Cable identification 224 Cable identification 224 Cable in English (g/m) 42.68 g Material wire Quivre, bare Resistor (core) max. 57 Ω/km (20 °C) Single wire Ø (core) 0.1 mm Construction (core) 4x 0.1 mm (multi-strand wire class 6)	Material group (IEC 60664-1)	· · · · · · · · · · · · · · · · · · ·
Coating locking Nickeled Coating of fitting nickel plated Locking material Zinc die-casting Material serve vonnection Zinc die-casting Mechanical data Mounting data inserted, screwed, Shaking protection Environmental Characteristics Climatic Coperating temperature min. -25 °C Operating temperature min. -25 °C Additional condition temperature range depending on cable quality Important installation notes Vince on strain relief Protect the connectors by suitable measures from mechanical loads, e.g. by the usage of cable ties. Note on strain relief Protect the connectors by suitable measures from mechanical loads, e.g. by the usage of cable ties. Conformity Conformity Product standard DIN EN 61076-2-101 (M12) Cable V Cable identification 224 Cable identification 224 Cable in English (g/m) 42.68 g Material wire Quivre, bare Resistor (core) max. 57 Ω/km (20 °C) Single wire Ø (core) 0.1 mm Construction (core) 4x 0.1 mm (multi-strand wire class 6)	,	
Coating of fitting nickel plated Ziro die-casting Ziro die-casting Material screw connection Ziro die-casting Mechanical data Mounting data	·	Middalad
Locking material Zinc die-casting Material screw connection Zinc die-casting Mechanical datal Mounting datal Mounting method inserted, screwed, Shaking protection Environmental characteristics Climatic Climatic Operating temperature min. -25 °C Operating temperature max. 85 °C Additional condition temperature range depending on cable quality Important installation notes Value on bending radius Note on strain relief Protect the connectors by suitable measures from mechanical loads, e.g. by the usage of cable ties. Note on bending radius Attention: Observe the permissible bending radii when laying cables, as the IP protection class can be endangered by excessive bending forces. Conformity Product standard DIN EN 61076-2-101 (M12) Cable Cable identification 224 Cable identification 224 Cable weight [g/m] 42,88 g Material wire Cu (xivm. Style 20549/1731), CSA; CE conform Cable weight [g/m] 42,88 g Material wire (core) 42,01 mm (multi-isrand wire class 6) Diameter (core) 42,01 mm (multi-isrand wire class 6) <t< td=""><td></td><td></td></t<>		
Material screw connection Zinc die-casting Mechanical data Mounting data Mounting method inserted, screwed, Shaking protection Environmental characteristics Climatic Comparing temperature min. -25 °C Operating temperature man. 85 °C Additional condition temperature range depending on cable quality Important installation notes Note on strain relief Protect the connectors by suitable measures from mechanical loads, e.g. by the usage of cable ties. Note on strain relief Protect the connectors by suitable measures from mechanical loads, e.g. by the usage of cable ties. Note on strain relief Protect the connectors by suitable measures from mechanical loads, e.g. by the usage of cable ties. Note on bending radius Attention: Observe the permissible bending radii when laying cables, as the IP protection class can be endangered by excessive bending forces. Conformity Product standard DIN EN 61076-2-101 (M12) Cable Attention: Observe the permissible bending radii when laying cables, as the IP protection class can be endangered by excessive bending forces. Cable durification 224 Cable durification 224 Cable durification 224 Cable identification 224 <th< td=""><td></td><td>·</td></th<>		·
Mounting method inserted, screwed, Shaking protection Environmental characteristics Climatic Operating temperature min.		•
Mounting method inserted, screwed, Shaking protection Environmental characteristics Climatic Operating temperature min.		Zinc die-casting
Environmental characteristics Climatic Operating temperature min. -25 °C Operating temperature max. 85 °C Additional condition temperature range depending on cable quality Important installation notes Note on strain relief Protect the connectors by suitable measures from mechanical loads, e.g. by the usage of cable ties. Note on strain relief Attention: Observe the permissible bending radii when laying cables, as the IP protection class can be endangered by excessive bending forces. Conformity Product standard DIN EN 61076-2-101 (M12) Cable identification 224 Cable identification 224 Cable identification 224 Cable weight [g/m] 42,68 g Material wire Cu wire, bare Resistor (core) max. 57 Ω/km (20 °C) Single wire Ø (core) 0.1 mm Construction (core) 42× 0.1 mm (multi-strand wire class 6) Diameter (core) 4× 0.34 mm² AWG similar to AWG 22 Material wire isolation PVC Material wire isolation CFC, cadmium-, silicone- and lead-free Shore		
Operating temperature min. -25 °C Operating temperature max. 85 °C Additional condition temperature range depending on cable quality Important installation notes Important installation notes Note on strain relief Protect the connectors by suitable measures from mechanical loads, e.g. by the usage of cable ties. Note on bending radius Attention: Observe the permissible bending radii when laying cables, as the IP protection class can be endangered by excessive bending forces. Conformity Product standard DIN EN 61076-2-101 (M12) DIN EN 61076-2-101 (M12) Cable Cable identification Cable identification 224 Cable if (g/m) 42,68 g Approval (cable) UL (AWM-Style 20549/1731), CSA; CE conform Cable weight [g/m] 42,68 g Material wire Cu wire, bare Resistor (core) max. 57 Ω/km (20 °C) Single wire 0 (core) 0.1 mm Construction (core) 42 × 0.1 mm (multi-strand wire class 6) Diameter (core) 4 x 0.34 mm² AWG similar to AWG 22 Material wire isolation PVC Material wi	Mounting method	inserted, screwed, Shaking protection
Operating temperature max. Additional condition temperature range depending on cable quality Important installation notes Note on strain relief Protect the connectors by suitable measures from mechanical loads, e.g. by the usage of cable ties. Attention: Observe the permissible bending radii when laying cables, as the IP protection class can be endangered by excessive bending forces. Conformity Product standard DIN EN 61076-2-101 (M12) Cable Cable identification 224 Cable Type 2 (PUR/PVC) Approval (cable) UL (AWM-Style 20549/1731), CSA; CE conform Cable weight [g/m] 42,68 g Material wire Cu wire, bare Resistor (core) max. 57 \(\Omega\) km (20 °C) Single wire \(\Omega\) (core) 0.1 mm Construction (core) 42× 0.1 mm (multi-strand wire class 6) Diameter (core) 4× 0.34 mm² AWG similar to AWG 22 Material wire isolation PVC Material wire isolation PVC Material wire isolation PVC Material wire isolation 43 ± 5 D Wire-\(\Omega\) incl. isolation 1.25 mm ±5% Color/mumbering of wires by its wisted Shield no	Environmental characteristics Climatic	
Additional condition temperature range depending on cable quality Important installation notes Note on strain relief Protect the connectors by suitable measures from mechanical loads, e.g. by the usage of cable ties. Attention: Observe the permissible bending radii when laying cables, as the IP protection class can be endangered by excessive bending forces. Conformity Product standard DIN EN 61076-2-101 (M12) Cable Cable identification Cable Type 2 (PUR/PVC) Approval (cable) UL (AWM-Style 20549/1731), CSA; CE conform Cable weight (g/m) 42,68 g Material wire Cu wire, bare Resistor (core) max. 57 Ω/km (20 °C) Single wire Ø (core) 0.1 mm Construction (core) 42× 0.1 mm (multi-strand wire class 6) Diameter (core) 4× 0.34 mm² AWG similar to AWG 22 Material wire isolation PVC Material wire isolation CFC-, cadmium-, silicone- and lead-free Shore hardness wire isolation 42 ± 5 D Wire-Ø incl. isolation 1.25 mm ±5% Color/numbering of wires br, bk, bl, wh St	Operating temperature min.	-25 °C
Important installation notes Note on strain relief Protect the connectors by suitable measures from mechanical loads, e.g. by the usage of cable ties. Note on bending radius Attention: Observe the permissible bending radii when laying cables, as the IP protection class can be endangered by excessive bending forces. Conformity Product standard DIN EN 61076-2-101 (M12) Cable Cable Identification Cable Identification 224 Cable Type 2 (PUR/PVC) Approval (cable) UL (AWM-Style 20549/1731), CSA; CE conform Cable weight [g/m] 42,68 g Material wire Cu wire, bare Resistor (core) max. 57 O/km (20 °C) Single wire Ø (core) 0.1 mm Construction (core) 42 × 0.1 mm (multi-strand wire class 6) Diameter (core) 4 × 0.34 mm² AWG similar to AWG 22 Material wire isolation PVC Material property wire insulation CFC*, cadmium*, silicone- and lead-free Shore hardness wire isolation 1.25 mm ±5% Color/numbering of wires br, bk, bl, wh Stranding combination 4 wires twisted <tr< td=""><td>Operating temperature max.</td><td>85 °C</td></tr<>	Operating temperature max.	85 °C
Note on strain relief Protect the connectors by suitable measures from mechanical loads, e.g. by the usage of cable ties. Note on bending radius Attention: Observe the permissible bending radii when laying cables, as the IP protection class can be endangered by excessive bending forces. Conformity Product standard DIN EN 61076-2-101 (M12) Cable Cable Cable dentification 224 Cable Type 2 (PUR/PVC) Approval (cable) UL (AWM-Style 20549/1731), CSA; CE conform Cable weight [g/m] 42,68 g Material wire Cu wire, bare Resistor (core) max. 57 Ω/km (20 °C) Single wire Ø (core) 0.1 mm Construction (core) 4× 0.3 mm (multi-strand wire class 6) Diameter (core) 4× 0.34 mm² AWG similar to AWG 22 Material wire isolation PVC Material property wire insulation CFC-, cadmium-, silicone- and lead-free Shore hardness wire isolation 1.25 mm ±5% Color/numbering of wires br, bk, bl, bl, Wire-Ø incl. isolation 1.25 mm ±5% Color/numbering of wires br, bk, bl, bl, <td>Additional condition temperature range</td> <td>depending on cable quality</td>	Additional condition temperature range	depending on cable quality
Note on bending radius Attention: Observe the permissible bending radii when laying cables, as the IP protection class can be endangered by excessive bending forces. Conformity Product standard DIN EN 61076-2-101 (M12) Cable Cable Cable identification 224 Cable Type 2 (PUR/PVC) Approval (cable) UL (AWM-Style 20549/1731), CSA; CE conform Cable weight [g/m] 42,68 g Material wire Cu wire, bare Resistor (core) max. 57 Ω/km (20 °C) Single wire Ø (core) 0.1 mm Construction (core) 42 × 0.1 mm (multi-strand wire class 6) Diameter (core) 4 × 0.34 mm² AWG similar to AWG 22 Material wire isolation PVC Material property wire insulation CFC-, cadmium-, silicone- and lead-free Shore hardness wire isolation 4.3 ± 5 D Wire-Ø incl. Isolation 1.25 mm ±5% Color/numbering of wires br, bk, bl, wh Stranding combination 4 wires twisted Shield no	Important installation notes	
Conformity Product standard DIN EN 61076-2-101 (M12) Cable 224 Cable Type 2 (PUR/PVC) Approval (cable) UL (AWM-Style 20549/1731), CSA; CE conform Cable weight [g/m] 42,68 g Material wire Cu wire, bare Resistor (core) max. 57 Ω/km (20 °C) Single wire Ø (core) 0.1 mm (multi-strand wire class 6) Diameter (core) 4× 0.34 mm² AWG similar to AWG 22 Material property wire insulation CFC-, cadmium-, silicone- and lead-free Shore hardness wire isolation 43 ± 5 D Wire-Ø incl. isolation 1.25 mm ±5% Color/numbering of wires br, bk, bl, wh Stranding combination 4 wires twisted Shield no	Note on strain relief	Protect the connectors by suitable measures from mechanical loads, e.g. by the usage of cable ties.
Cable Cable identification 224 Cable Type 2 (PUR/PVC) Approval (cable) UL (AWM-Style 20549/1731), CSA; CE conform Cable weight [g/m] 42,68 g Material wire Cu wire, bare Resistor (core) max. 57 Ω/km (20 °C) Single wire Ø (core) 0.1 mm Construction (core) 42× 0.1 mm (multi-strand wire class 6) Diameter (core) 4× 0.34 mm² AWG similar to AWG 22 Material wire isolation PVC Material property wire insulation CFC-, cadmium-, silicone- and lead-free Shore hardness wire isolation 43 ±5 D Wire-Ø incl. isolation 1.25 mm ±5% Color/numbering of wires br, bk, bl, wh Stranding combination 4 wires twisted Shield no	Note on bending radius	
Cable Cable identification 224 Cable Type 2 (PUR/PVC) Approval (cable) UL (AWM-Style 20549/1731), CSA; CE conform Cable weight [g/m] 42,68 g Material wire Cu wire, bare Resistor (core) max. 57 Ω/km (20 °C) Single wire Ø (core) 0.1 mm Construction (core) 42× 0.1 mm (multi-strand wire class 6) Diameter (core) 4× 0.34 mm² AWG similar to AWG 22 Material wire isolation PVC Material property wire insulation CFC-, cadmium-, silicone- and lead-free Shore hardness wire isolation 43 ±5 D Wire-Ø incl. isolation 1.25 mm ±5% Color/numbering of wires br, bk, bl, wh Stranding combination 4 wires twisted Shield no	Conformity	
Cable identification 224 Cable Type 2 (PUR/PVC) Approval (cable) UL (AWM-Style 20549/1731), CSA; CE conform Cable weight [g/m] 42,68 g Material wire Cu wire, bare Resistor (core) max. 57 Ω/km (20 °C) Single wire Ø (core) 0.1 mm Construction (core) 42× 0.1 mm (multi-strand wire class 6) Diameter (core) 4× 0.34 mm² AWG similar to AWG 22 Material wire isolation PVC Material property wire insulation CFC-, cadmium-, silicone- and lead-free Shore hardness wire isolation 43 ±5 D Wire-Ø incl. isolation 1.25 mm ±5% Color/numbering of wires br, bk, bl, wh Stranding combination 4 wires twisted Shield no	Product standard	DIN EN 61076-2-101 (M12)
Cable Type 2 (PUR/PVC) Approval (cable) UL (AWM-Style 20549/1731), CSA; CE conform Cable weight [g/m] 42,68 g Material wire Cu wire, bare Resistor (core) max. 57 \(\Omega\)/km (20 °C) Single wire \(\Omega\) (core) 0.1 mm Construction (core) 42× 0.1 mm (multi-strand wire class 6) Diameter (core) 4× 0.34 mm² AWG similar to AWG 22 Material wire isolation PVC Material property wire insulation CFC-, cadmium-, silicone- and lead-free Shore hardness wire isolation 43 ±5 D Wire-\(\Omega\) incl. isolation 1.25 mm ±5% Color/numbering of wires br, bk, bl, wh Stranding combination 4 wires twisted Shield no	Cable	
Approval (cable)UL (AWM-Style 20549/1731), CSA; CE conformCable weight [g/m]42,68 gMaterial wireCu wire, bareResistor (core)max. 57 Ω/km (20 °C)Single wire Ø (core)0.1 mmConstruction (core)42 × 0.1 mm (multi-strand wire class 6)Diameter (core)4 × 0.34 mm²AWGsimilar to AWG 22Material wire isolationPVCMaterial property wire insulationCFC-, cadmium-, silicone- and lead-freeShore hardness wire isolation43 ± 5 DWire-Ø incl. isolation1.25 mm ±5%Color/numbering of wiresbr, bk, bl, whStranding combination4 wires twistedShieldno	Cable identification	224
Approval (cable)UL (AWM-Style 20549/1731), CSA; CE conformCable weight [g/m]42,68 gMaterial wireCu wire, bareResistor (core)max. 57 Ω/km (20 °C)Single wire Ø (core)0.1 mmConstruction (core)42 × 0.1 mm (multi-strand wire class 6)Diameter (core)4 × 0.34 mm²AWGsimilar to AWG 22Material wire isolationPVCMaterial property wire insulationCFC-, cadmium-, silicone- and lead-freeShore hardness wire isolation43 ± 5 DWire-Ø incl. isolation1.25 mm ±5%Color/numbering of wiresbr, bk, bl, whStranding combination4 wires twistedShieldno	Cable Type	2 (PUR/PVC)
Cable weight [g/m]42,68 gMaterial wireCu wire, bareResistor (core)max. 57 Ω/km (20 °C)Single wire Ø (core)0.1 mmConstruction (core)42× 0.1 mm (multi-strand wire class 6)Diameter (core)4× 0.34 mm²AWGsimilar to AWG 22Material wire isolationPVCMaterial property wire insulationCFC-, cadmium-, silicone- and lead-freeShore hardness wire isolation43 ± 5 DWire-Ø incl. isolation1.25 mm ±5%Color/numbering of wiresbr, bk, bl, whStranding combination4 wires twistedShieldno	Approval (cable)	, ,
Material wireCu wire, bareResistor (core)max. 57 Ω/km (20 °C)Single wire Ø (core)0.1 mmConstruction (core)42× 0.1 mm (multi-strand wire class 6)Diameter (core)4× 0.34 mm²AWGsimilar to AWG 22Material wire isolationPVCMaterial property wire insulationCFC-, cadmium-, silicone- and lead-freeShore hardness wire isolation43 ±5 DWire-Ø incl. isolation1.25 mm ±5%Color/numbering of wiresbr, bk, bl, whStranding combination4 wires twistedShieldno	Cable weight [g/m]	42,68 g
Single wire Ø (core) Construction (core) 42× 0.1 mm (multi-strand wire class 6) Diameter (core) 4× 0.34 mm² AWG similar to AWG 22 Material wire isolation PVC Material property wire insulation CFC-, cadmium-, silicone- and lead-free Shore hardness wire isolation 43 ±5 D Wire-Ø incl. isolation 1.25 mm ±5% Color/numbering of wires br, bk, bl, wh Stranding combination 4 wires twisted Shield no		Cu wire, bare
Construction (core) 42× 0.1 mm (multi-strand wire class 6) Diameter (core) 4× 0.34 mm² AWG similar to AWG 22 Material wire isolation PVC Material property wire insulation CFC-, cadmium-, silicone- and lead-free Shore hardness wire isolation 43 ±5 D Wire-Ø incl. isolation 1.25 mm ±5% Color/numbering of wires br, bk, bl, wh Stranding combination 4 wires twisted Shield no	Resistor (core)	max. 57 Ω/km (20 °C)
Diameter (core) 4× 0.34 mm² AWG similar to AWG 22 Material wire isolation PVC Material property wire insulation CFC-, cadmium-, silicone- and lead-free Shore hardness wire isolation 43 ±5 D Wire-Ø incl. isolation 1.25 mm ±5% Color/numbering of wires br, bk, bl, wh Stranding combination 4 wires twisted Shield no	Single wire Ø (core)	0.1 mm
AWG similar to AWG 22 Material wire isolation PVC Material property wire insulation CFC-, cadmium-, silicone- and lead-free Shore hardness wire isolation 43 ±5 D Wire-Ø incl. isolation 1.25 mm ±5% Color/numbering of wires br, bk, bl, wh Stranding combination 4 wires twisted Shield no	Construction (core)	42× 0.1 mm (multi-strand wire class 6)
Material wire isolation PVC Material property wire insulation CFC-, cadmium-, silicone- and lead-free Shore hardness wire isolation 43 ±5 D Wire-Ø incl. isolation 1.25 mm ±5% Color/numbering of wires br, bk, bl, wh Stranding combination 4 wires twisted Shield no	Diameter (core)	4× 0.34 mm²
Material property wire insulation CFC-, cadmium-, silicone- and lead-free Shore hardness wire isolation 43 ±5 D Wire-Ø incl. isolation 1.25 mm ±5% Color/numbering of wires br, bk, bl, wh Stranding combination 4 wires twisted Shield no	AWG	similar to AWG 22
Shore hardness wire isolation 43 ±5 D Wire-Ø incl. isolation 1.25 mm ±5% Color/numbering of wires br, bk, bl, wh Stranding combination 4 wires twisted Shield no	Material wire isolation	PVC
Wire-Ø incl. isolation 1.25 mm ±5% Color/numbering of wires br, bk, bl, wh Stranding combination 4 wires twisted Shield no	Material property wire insulation	CFC-, cadmium-, silicone- and lead-free
Color/numbering of wires br, bk, bl, wh Stranding combination 4 wires twisted Shield no	Shore hardness wire isolation	43 ±5 D
Stranding combination 4 wires twisted Shield no	Wire-Ø incl. isolation	1.25 mm ±5%
Shield no	Color/numbering of wires	br, bk, bl, wh
	Stranding combination	4 wires twisted
Material jacket PUR/PVC	Shield	no
	Material jacket	PUR/PVC

The information in this Product-PDF has been compiled with the utmost care. Liability for the correctness completeness and topicality of the information is restricted to gross negligence. Version: 2024-05-05



Material property (jacket)	CFC-, halogen-, cadmium-, silicone- and lead-free, matt, low-adhesion, machine easy to process, abrasion-resistant, hydrolysis and microbial resistant
Shore hardness jacket	80 ±5 A (PVC-under jacket); 85 ±5 A (PUR-jacket)
Outer-Ø (jacket)	4.6 mm ±5%
Color jacket	gray
chemical resistance	good resistance to oil, gasoline and chemicals
Nominal voltage	UL 300 V AC
Test voltage	2000 V AC
Current load capacity	to DIN VDE 0298-4
Temperature range (fixed)	-30+80 °C
Temperature range (mobile)	-5+80 °C
Bending radius (fixed)	10× outer Ø
Bending radius (dynamic)	15× outer Ø
No. of bending cycles (C-track)	max. 2 Mio. (25 °C)
Travel speed (C-track)	max. 3.3 m/s
Acceleration (C-track)	max. 5 m/s ²