

## SVS VALVE PLUG FORM A 18MM FIELD-WIREABLE

24...230V LED PG9

Form A (18 mm) for pressure switch 24...230 V AC/DC LED red (2) green (3)

PG9

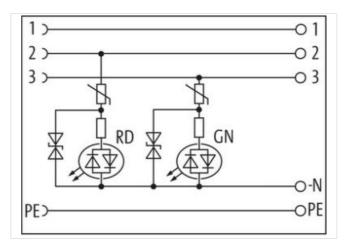
Plastic housings with good resistance against chemicals and oils.

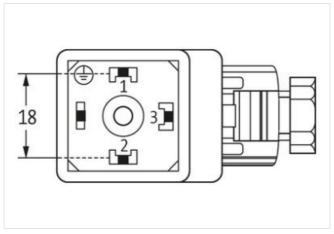
The resistance to aggressive media should be individually tested for your application. Further details on request.

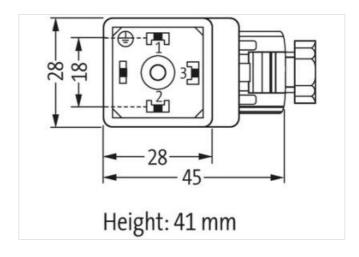
## **Link to Product**

## Illustration









Product may differ from Image









5	IC	ıe	U

Mounting method inserted, screwed

Degree of protection (EN IEC 60529) IP65

Commercial data

ECLASS-6.0 27279221

The information in this Product-PDF has been compiled with the utmost care.

Liability for the correctness completeness and topicality of the information is restricted to gross negligence. Version: 2024-05-08



ECLASS-7.0	27440104	
ECLASS-8.0	27440104	
ECLASS-9.0	27440102	
ECLASS-10.1	27440105	
ECLASS-11.1	27440105	
ECLASS-12.0	27440105	
ETIM-5.0	EC002062	
customs tariff number	85366990	
GTIN	4048879187497	
Packaging unit	1	
Electrical data   Supply		
Operating voltage AC min.	24 V	
Operating voltage AC max.	230 V	
Operating voltage DC min.	24 V	
Operating voltage DC max.	230 V	
Current operating per contact max.	4 A	
Diagnostics		
Status indication LED	green, red	
Installation		
Connection cross section max.	1,5 mm <sup>2</sup>	
Installation   Connection		
Tightening torque	0,4 Nm	
Mounting set	M3	
Installation   Pin assignment		
No. of poles	3 + PE	
Device protection   Electrical		
Additional condition protection degree	inserted, screwed	
Pollution Degree	2	
Rated surge voltage	4 kV	
Material group (IEC 60664-1)	III	
Mechanical data   Mounting data		
Mounting method	PG9	
Clamping range min.	5 mm	
Clamping range max.	9,5 mm	
Environmental characteristics   Climatic		
Operating temperature min.	-20 °C	
Operating temperature max.	60 °C	
Important installation notes		
Note on strain relief	Protect the connectors by suitable measures from mechanical loads, e.g. by the usage of cable ties.	
Note on bending radius	<b>Attention:</b> Observe the permissible bending radii when laying cables, as the IP protection class can be endangered by excessive bending forces.	