

## M12 male 0° A-cod. with cable

PUR 8x0.34 bk UL/CSA+drag ch. 1.5m

Male straight

M12, 8-pole

Art-No. 7005 - M12 Lite - (plastic hexagonal screw) on request

with cable sleeves


Plastic housings with good resistance against chemicals and oils.

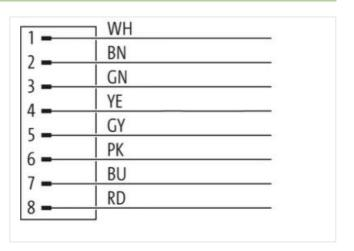
The resistance to aggressive media should be individually tested for your application. Further details on request.

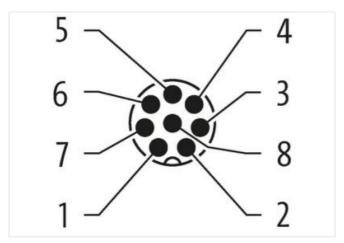
Further cable lengths on request.

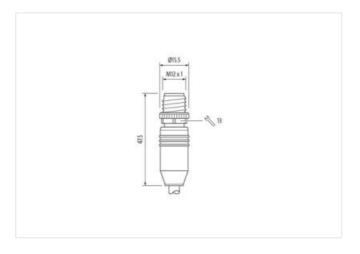
## **Link to Product**

## Illustration









Product may differ from Image











Cable length

1,5 m

Side 1

Tightening torque

0,6 Nm

The information in this Product-PDF has been compiled with the utmost care.

Liability for the correctness completeness and topicality of the information is restricted to gross negligence. Version: 2024-05-06



Mounting method	inserted, screwed
Family construction form	M12
Material	PUR
Width across flats	SW13
Commercial data	
ECLASS-6.0	27279218
ECLASS-7.0	27279218
ECLASS-8.0	27279218
ECLASS-9.0	27060311
ECLASS-10.1	27060311
ECLASS-11.1	27060311
ECLASS-12.0	27060311
ETIM-5.0	EC001855
customs tariff number	85444290
GTIN	4048879637671
Packaging unit	1
Electrical data   Supply	
Operating voltage AC max.	30 V
Operating voltage DC max.	30 V
Current operating per contact max.	2 A
Installation   Connection	
Mounting set	M12 x 1
Device protection   Electrical	
Pollution Degree	3
Rated surge voltage	0.8 kV
Material group (IEC 60664-1)	
Mechanical data   Material data	
Coating of fitting	nickel plated
Material screw connection	Zinc die-casting
Environmental characteristics   Climatic	
•	-25 °C
Operating temperature min.	85 °C
Operating temperature max.  Additional condition temperature range	
	depending on cable quality
Important installation notes	
Note on strain relief	Protect the connectors by suitable measures from mechanical loads, e.g. by the usage of cable ties.
Note on bending radius	<b>Attention:</b> Observe the permissible bending radii when laying cables, as the IP protection class can be endangered by excessive bending forces.
Installation   Cable	
Cable identification	664
Cable Type	3
Jacket Color	black
Type of Certificate	cURus
Amount stranding	1
Stranding	8 wires around Core filler twisted
Filler	yes
wire arrangement	brown, white, red, blue, pink, gray, yellow, green
Traversing distance (C-track)	5 m @ 25 °C   horizontal
Cable weigth	64,9 g/m
Material jacket	PUR
Shore hardness jacket	90 ± 5 Shore A
Freedom from ingredients (jacket)	lead-free, cadmium-free, CFC-free, halogen-free, silicone-free

The information in this Product-PDF has been compiled with the utmost care.
Liability for the correctness completeness and topicality of the information is restricted to gross negligence. Version: 2024-05-06



Outer-diameter (jacket)	6,9 mm
Tolerance outer diameter (sheath)	±5%
Material wire insulation	PP
Amount wires	8
Outer diameter insulation	1,45 mm
Outer diameter tolerance core insulation	±5%
Shore hardness wire insulation	65 ± 5 Shore D
Ingredient freeness wire insulation	lead-free, cadmium-free, CFC-free, halogen-free, silicone-free
Amount strands (wire)	42
Diameter of single wires	0,1 mm
Conductor crosssection (wire)	0,34 mm <sup>2</sup>
Material conductor wire	Stranded copper wire, bare
Conductor type (wire)	strand class 6
Nominal voltage AC max.	600 V
Current load capacity (standard)	to DIN VDE 0298-4
Current load capacity min. wire	4 A
Electrical resistance line constant wire	60 Ω/km @ 20 °C
AC withstand voltage (wire - wire)	6 kV @ 60 s
Power frequency withstand voltage (wire - jacket)	6 kV @ 60 s
Min. operating temperature (static)	-40 °C
,	-40 0
Max. operating temperature (fixed)	90 °C
Max. operating temperature (fixed)	90 °C
Max. operating temperature (fixed)  Operating temperature min. (dynamic)	90 °C -25 °C
Max. operating temperature (fixed) Operating temperature min. (dynamic) Operating temperature max. (dynamic)	90 °C -25 °C 90 °C
Max. operating temperature (fixed)  Operating temperature min. (dynamic)  Operating temperature max. (dynamic)  UV resistance	90 °C -25 °C 90 °C DIN EN ISO 4892-2 A
Max. operating temperature (fixed)  Operating temperature min. (dynamic)  Operating temperature max. (dynamic)  UV resistance  Flame resistance	90 °C -25 °C 90 °C DIN EN ISO 4892-2 A UL 1581 § 1100 FT2   UL 1581 § 1090   IEC 60332-2-2
Max. operating temperature (fixed) Operating temperature min. (dynamic) Operating temperature max. (dynamic) UV resistance Flame resistance chemical resistance	90 °C  -25 °C  90 °C  DIN EN ISO 4892-2 A  UL 1581 § 1100 FT2   UL 1581 § 1090   IEC 60332-2-2  Good, application-related testing
Max. operating temperature (fixed) Operating temperature min. (dynamic) Operating temperature max. (dynamic) UV resistance Flame resistance chemical resistance Gasoline resistance	90 °C  -25 °C  90 °C  DIN EN ISO 4892-2 A  UL 1581 § 1100 FT2   UL 1581 § 1090   IEC 60332-2-2  Good, application-related testing  Good, application-related testing
Max. operating temperature (fixed)  Operating temperature min. (dynamic)  Operating temperature max. (dynamic)  UV resistance  Flame resistance  chemical resistance  Gasoline resistance  Oil resistance	90 °C  -25 °C  90 °C  DIN EN ISO 4892-2 A  UL 1581 § 1100 FT2   UL 1581 § 1090   IEC 60332-2-2  Good, application-related testing  Good, application-related testing  DIN EN 60811-404   Good, application-related testing
Max. operating temperature (fixed) Operating temperature min. (dynamic) Operating temperature max. (dynamic) UV resistance Flame resistance chemical resistance Gasoline resistance Oil resistance Bending radius (fixed)	90 °C  -25 °C  90 °C  DIN EN ISO 4892-2 A  UL 1581 § 1100 FT2   UL 1581 § 1090   IEC 60332-2-2  Good, application-related testing  Good, application-related testing  DIN EN 60811-404   Good, application-related testing  5 x Outer diameter
Max. operating temperature (fixed) Operating temperature min. (dynamic) Operating temperature max. (dynamic) UV resistance Flame resistance chemical resistance Gasoline resistance Oil resistance Bending radius (fixed) Bending radius (dynamic)	90 °C  -25 °C  90 °C  DIN EN ISO 4892-2 A  UL 1581 § 1100 FT2   UL 1581 § 1090   IEC 60332-2-2  Good, application-related testing  Good, application-related testing  DIN EN 60811-404   Good, application-related testing  5 x Outer diameter  10 x Outer diameter
Max. operating temperature (fixed) Operating temperature min. (dynamic) Operating temperature max. (dynamic) UV resistance Flame resistance chemical resistance Gasoline resistance Oil resistance Bending radius (fixed) Bending radius (dynamic) Travel speed (C-track)	90 °C  90 °C  DIN EN ISO 4892-2 A  UL 1581 § 1100 FT2   UL 1581 § 1090   IEC 60332-2-2  Good, application-related testing  Good, application-related testing  DIN EN 60811-404   Good, application-related testing  5 x Outer diameter  10 x Outer diameter  5 Mio. @ 25 °C