

M12 male 90° D-cod. with cable shielded

PUR 1x4xAWG22 shielded gn UL/CSA 20m

Ethernet CAT5 Male 90° M12, 4-pole D-coded shielded

Transmission properties with channel transmission up to 100 m

Further cable lengths on request.

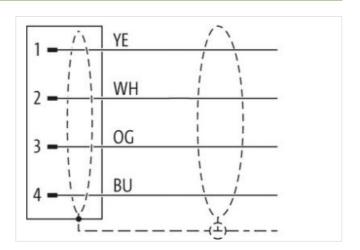
Plastic housings with good resistance against chemicals and oils.

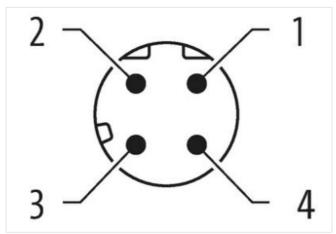
The resistance to aggressive media should be individually tested for your application. Further details on request.

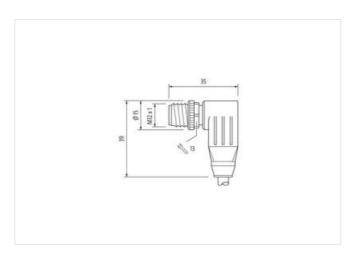
Link to Product

Illustration









Product may differ from Image











Cable length

20 m



stay connected

	Side 1	
Part	Tightening torque	0,6 Nm
Process Maria Ma	Mounting method	inserted, screwed
Description	Family construction form	M12
Adaminal PUR Width across files SW13 SUR 2 Stripping Ingrift (dacket) 20 mm COMMENCIAL SECTION (SW18) SUR 2 SUR 2 SUR 3 SUR 3 COMMENCIAL SECTION (SW18) COLASS 0.0 27061801 COLASS 0.0 27063907 COLASS 0.0 27063907 COLASS 0.0 27063907 COLASS 1.1 27063	Thread	M12 x 1
Width across flats SW13 Segree of protection (EN IEC 60529) IPS6, IPS6K, IPS7 Site 2 Protection (EN IEC 60529) IPS6, IPS6K, IPS7 Site 2 Stripping longth (jacket) 20 mm Commercial data SCLASS-6.1 27068097 SCLASS-6.1 27068097 SCLASS-8.0 27068097 SCLASS-10.1 27068097 SCLASS-11.1 27068097 SCLASS-12.0 27068097 <th< td=""><td>Coding</td><td></td></th<>	Coding	
Degree of protection (EN IEC 60528) IP65, IP68K, IP67 Side 2 Signify (apcht) (acket) 20 mm Commercial data CLASS 6.0 27061801 CLASS 7.0 27060907 CLASS 8.0 27060907 CLASS 8.0 27060907 CCLASS 10.1 27060907 CLASS 1.1.1 27060907 CCLASS 1.1.1 27060907 CLASS 1.1.0 27060907 CCLASS 1.1.1 27060907 ETIMS 0. EC002599 CCLASS 1.1.1 47060907 ETIMS 0. EC002599 CCLASS 1.1.1 47060907 CCLASS 1.1.1 47060907 CCLASS 1.1.1 47060907 CCLASS 1.1.1 CCLASS 1.1.1 CCLASS 1.1.1 CCLASS 1.1.1 </td <td>Material</td> <td></td>	Material	
Side 2 Commercial data Commercial data CCASS 8-0 27061801 CCASS 8-1 27060307 CCLASS 8-0 27060307 CCLASS 9.0 27060307 CCLASS 9.0 27060307 CCLASS 1.1.1 27060307 CCLASS 1.1.1 27060307 CCLASS 1.1.1 27060307 CCLASS 1.2.0 27060307 CCLASS 1.2.1 27060307 CCLASS 1.2.0 27060307 CCLASS 1.2.0 27060307 CCLASS 1.2.1 27060307 CCLASS 1.2.2 27		
Stripping length (lacked) 20 mm	Degree of protection (EN IEC 60529)	IP65, IP66K, IP67
Commercial data CLASS-6.0 27061801 CLASS-7.0 27060307 CLASS-8.0 27060307 CLASS-8.0 27060307 CLASS-10.1 27060307 CLASS-11.1 27060307 CLASS-11.1 27060307 CLASS-11.1 27060307 CLASS-12.0 27060307 ETIM-5.0 EC002599 STIN 404897521161 Packaging unit 1 Electrical data Supply Purent operating per contact max. 1,5 A Industrial communication For Assard (Assard (As	Side 2	
CLASS-6.0 27061801 27060307 CLASS-8.0 27060307 CCLASS-9.0 27060307 CCLASS-9.0 27060307 CCLASS-9.0 27060307 CCLASS-9.0 27060307 CCLASS-9.0 27060307 CCLASS-10.1 27060307 CCLASS-11.1 27060307 CCLASS-11.1 27060307 CCLASS-12.0 270	Stripping length (jacket)	20 mm
ECLASS-6.1 27060307 ECLASS-7.0 27060307 ECLASS-9.0 27060307 ECLASS-9.0 27060307 ECLASS-9.0 27060307 ECLASS-10.1 27060307 ECLASS-11.1 27060307 ECLASS-11.1 27060307 ECLASS-12.0 27060307 ECLASS-12.0 27060307 ECLASS-13.0 ECO02599 usustoms tariff number 85444290 STIN 4048879521161 **Cackaging unit 1 Electrical data Supply **Deparating voltage DC max. 60 V **Durrent porenting per contact max. 1,5 A **Industrial communication **Irransfer parameters CAT5, Class D (ISC/IEC 118012002), (EN 50173-1) **Data transmission rate max. 100 MBitrs **Industrial communication Ethernet functionality **Upulpex Full duplex **Industrial communication Ethernet functionality **Upulpex Full duplex **Industrial communication Ethernet functionality **Upulpex May 1.1	Commercial data	
CLASS-7.0 27060307 CLASS-8.0 27060307 CLASS-8.0 27060307 CLASS-9.0 27060307 CLASS-10.1 27060307 CLASS-11.1 27060307 CLASS-12.0 27080307 CLASS-12.0 27080307 CLASS-12.0 27080307 CLASS-12.0	ECLASS-6.0	27061801
CLASS-8.0 27060307 270603007 2706030	ECLASS-6.1	27060307
CLASS-9.0 27060307	ECLASS-7.0	27060307
ECLASS-10.1 27060307 ECLASS-11.1 27060307 ECLASS-12.0 27060307 ETIM-5.0 EC002599 ustorns tarff number 85444290 BATIN 4048879521161 Packaging unit 1 Electrical data Supply Deparating voltage DC max. 60 V Jurrent operating per contact max. 1,5 A Industrial communication Irransfer parameters CAT5, Class D (ISO/IEC 11801:2002), (EN 50173-1) Data transmission rate max. 100 MBit/s Industrial communication Ethernet functionality Upulpex Full duplex Installation Connection Stripping length (jacket) 20 mm Mounting set M12 x 1 Device protection Electrical Additional condition protection degree inserted, screwed Pollution Degree 3 Bated surge voltage 1,5 kV Adaterial group (IEC 60664-1) 1 Mechanical data Material data Contour for corrugated hose without to without mechanical data Material data Material screw connection Zinc die-casting Mechanical data Material data Mounting data Mounting method inserted, screwed, Shaking protection Mechanical data Mounting data Mounting method inserted, screwed, Shaking protection	ECLASS-8.0	27060307
ECLASS-1.1.1 27060307 ECLASS-12.0 27060307 ETIMS-5.0 EC002599 sustoms tarff number 85444290 3TIN 4048879521161 Packaging unit 1 Electrical data Supply Deparating voltage DC max. Durrent operating per contact max. 1,5 A Industrial communication Transfer parameters CATS, Class D (ISO/IEC 11801:2002), (EN 50173-1) Data transmission rate max. 100 MBil/s Industrial communication Ethernet functionality Upupex Full duplex Installation Connection Stripping length (jacket) 20 mm Mounting set M12 x 1 Device protection Electrical Vaditional condition protection degree inserted, screwed Pollution Degree 3 Rated surge voltage 1,5 kV Material group (IEC 60664-1) 1 Controur for corrupated hose without Mechanical data Material data Vickeled Coating of fitting nickel plated Cocking material Zinc di	ECLASS-9.0	27060307
ECLASS-12.0 27060307 ETIM-5.0 EC002599 sestotions tariff number 85444290 3TIN 4048879521161 Packaging unit 1 Electrical data Supply Operating voltage DC max. 60 V Durrent operating per contact max. 1,5 A Industrial communication Fransfer parameters CAT5, Class D (ISO/IEC 11801-2002), (EN 50173-1) Data transmission rate max. 100 MBit/s Industrial communication Ethernet functionality Unplex Full duplex Installation Connection Stripping length (jacket) 20 mm Mounting set M12 x 1 Device protection Electrical Vollution Degree 3 Rated surge voltage 1,5 kV Valaterial group (IEC 60664-1) 1 Mechanical data Material data Vilouter or corrugated hose Coating of fitting nickel plated Coating of fitting nickel plated Coating of fitting nickel plated Coating in the counting data <t< td=""><td>ECLASS-10.1</td><td>27060307</td></t<>	ECLASS-10.1	27060307
ETIM-5.0 EC002599 usloms tariff number 85444290 aTIN 404879521161 ackaging unit 1 Electrical data Supply Operating voltage DC max. 60 V Departing per contact max. 1,5 A Industrial communication Transfer parameters CAT5, Class D (ISO/IEC 11801.2002), (EN 50173-1) ata transmission rate max. 100 MBit/s Industrial communication Ethernet functionality	ECLASS-11.1	
automs tariff number 85444290 DaTIN 4048879521161 Packaging unit 1 Electrical data Supply Dorrating voltage DC max. 60 V Dorrating per contact max. 1,5 A Industrial communication Transfer parameters CAT5, Class D (ISO/IEC 11801:2002), (EN 50173-1) Data transmission rate max. 100 MBit/s Industrial communication Ethernet functionality Industrial communication Ethernet functionality Industrial communication Ethernet functionality Industrial communication Ethernet functionality Industrial Connection Industrial Connection Industrial Connection Industrial Connection Industrial Connection Installation Connection	ECLASS-12.0	
Analysis and the second	ETIM-5.0	
Packaging unit 1 Electrical data Supply Deparating voltage DC max. 60 V Deparating voltage DC max. 1,5 A Industrial communication Fransfer parameters CAT5, Class D (ISO/IEC 11801.2002), (EN 50173-1) Data transmission rate max. 100 MBit/s Industrial communication Ethernet functionality Buplex Full duplex Industrial communication Ethernet functionality Buplex Full duplex Installation Connection Stripping length (jacket) 20 mm Mounting set M12 x 1 Device protection Electrical Additional condition protection degree inserted, screwed Pollution Depre 3 Palated surge voltage 1,5 kV Material group (IEC 60664-1) I Mechanical data Donotor for corrugated hose without Mechanical data Material data Docating locking Nickeled Docating of fitting nickel plated Jinc die-casting Methanical data Mounting data Mounting method inserted, screwed, Shaking protection	customs tariff number	
Electrical data Supply Operating voltage DC max. 60 V Ourrent operating per contact max. 1,5 A Industrial communication Fransfer parameters CAT5, Class D (ISO/IEC 11801:2002), (EN 50173-1) Outat transmission rate max. 100 MBit/s Industrial communication Ethernet functionality Upplex Full duplex Installation Connection Stripping length (jacket) 20 mm Mounting set M12 x 1 Device protection Electrical Additional condition protection degree inserted, screwed Pollution Degree 3 Alterda surge voltage 1,5 kV Material group (IEC 60664-1) I Mechanical data Contour for corrugated hose without Mechanical data Material data Coating of lifting nickel plated Joacking method inserted, screwed, Shaking protection Mechanical data Mounting data Mounting method inserted, screwed, Shaking protection		
Deperating voltage DC max. 1,5 A Industrial communication Transfer parameters CAT5, Class D (ISO/IEC 11801:2002), (EN 50173-1) Data transmission rate max. 100 MBit/s Industrial communication Ethernet functionality duplex Full duplex Installation Connection Stripping length (jacket) 20 mm Mounting set M12 x 1 Device protection Electrical Additional condition protection degree inserted, screwed Pollution Degree 3 Rated surge voltage 1,5 kV Alaterial group (IEC 60664-1) 1 Mechanical data Material data Contour for corrugated hose without Mechanical data Material data Coating locking material 2 inc die-casting Material screw connection 2 inserted, screwed, Shaking protection Mechanical data Mounting data Mounting method inserted, screwed, Shaking protection	Packaging unit	1
Current operating per contact max. 1,5 A Industrial communication Transfer parameters CAT5, Class D (ISO/IEC 11801:2002), (EN 50173-1) Data transmission rate max. 100 MBit/s Industrial communication Ethernet functionality duplex Full duplex Installation Connection Stripping length (jacket) 20 mm Mounting set M12 x 1 Device protection Electrical Additional condition protection degree inserted, screwed Pollution Degree 3 Rated surge voltage 1,5 kV Material group (IEC 60664-1) I Mechanical data Contour for corrugated hose without Mechanical data Material data Coating locking Nickeled Coating locking naterial Zinc die-casting Material screw connection Zinc die-casting Mechanical data Mounting data Mounting method inserted, screwed, Shaking protection Mechanical data Mounting data Mounting method inserted, screwed, Shaking protection	Electrical data Supply	
Industrial communication Fransfer parameters CAT5, Class D (ISO/IEC 11801:2002), (EN 50173-1) Data transmission rate max. 100 MBit/s Industrial communication Ethernet functionality Industrial co	Operating voltage DC max.	60 V
Transfer parameters CATS, Class D (ISO/IEC 11801:2002), (EN 50173-1) Data transmission rate max. 100 MBit/s Industrial communication Ethernet functionality Juplex Full duplex Installation Connection Stripping length (jacket) 20 mm Mounting set M12 x 1 Device protection Electrical Additional condition protection degree inserted, screwed Pollution Degree 3 Bated surge voltage 1,5 kV Material group (IEC 60664-1) I Mechanical data Contour for corrugated hose without Mechanical data Material data Coating locking Nickeled Coating of fitting nickel plated Locking material Locking material Methanical data Mounting data Mounting method inserted, screwed, Shaking protection	Current operating per contact max.	1,5 A
Data transmission rate max. 100 MBit/s Industrial communication Ethernet functionality duplex Full duplex Installation Connection Stripping length (jacket) 20 mm Mounting set M12 x 1 Device protection Electrical Additional condition protection degree inserted, screwed Pollution Degree 3 Rated surge voltage 1,5 kV Material group (IEC 60664-1) I Mechanical data Contour for corrugated hose without Mechanical data Material data Coating locking Nickeled Coating of fitting nickel plated Locking material corrugated without Mechanical data Mounting data Mounting method inserted, screwed, Shaking protection Mechanical data Mounting data Mounting method inserted, screwed, Shaking protection	Industrial communication	
Data transmission rate max. 100 MBit/s Industrial communication Ethernet functionality duplex Full duplex Installation Connection Stripping length (jacket) 20 mm Mounting set M12 x 1 Device protection Electrical Additional condition protection degree inserted, screwed Pollution Degree 3 Rated surge voltage 1,5 kV Material group (IEC 60664-1) I Mechanical data Contour for corrugated hose without Mechanical data Material data Coating locking Nickeled Coating of fitting nickel plated Locking material corrugated without Mechanical data Mounting data Mounting method inserted, screwed, Shaking protection Mechanical data Mounting data Mounting method inserted, screwed, Shaking protection	Transfer parameters	CAT5, Class D (ISO/IEC 11801:2002), (EN 50173-1)
Installation Connection Stripping length (jacket) 20 mm Mounting set M12 x 1 Device protection Electrical Additional condition protection degree inserted, screwed Pollution Degree 3 Rated surge voltage 1,5 kV Material group (IEC 60664-1) I Mechanical data Contour for corrugated hose without Mechanical data Material data Coating locking Nickeled Coating of fitting nickel plated Jocking material Zinc die-casting Material screw connection Zinc die-casting Mechanical data Mounting data Mounting method inserted, screwed, Shaking protection	Data transmission rate max.	100 MBit/s
Installation Connection Stripping length (jacket) 20 mm Mounting set M12 x 1 Device protection Electrical Additional condition protection degree inserted, screwed Pollution Degree 3 Rated surge voltage 1,5 kV Material group (IEC 60664-1) I Mechanical data Contour for corrugated hose without Mechanical data Material data Coating locking Nickeled Coating of fitting nickel plated Locking material Zinc die-casting Material screw connection Zinc die-casting Mechanical data Mounting data Mounting method inserted, screwed, Shaking protection	Industrial communication Ethernet fur	ectionality
Installation Connection Stripping length (jacket) 20 mm Mounting set M12 x 1 Device protection Electrical Additional condition protection degree inserted, screwed Pollution Degree 3 Rated surge voltage 1,5 kV Material group (IEC 60664-1) I Mechanical data Contour for corrugated hose without Mechanical data Material data Coating locking Nickeled Coating of fitting nickel plated Locking material Zinc die-casting Material screw connection Zinc die-casting Mechanical data Mounting data Mounting method inserted, screwed, Shaking protection	dunlex	Full duplex
Stripping length (jacket) 20 mm Mounting set M12 x 1 Device protection Electrical Additional condition protection degree inserted, screwed Pollution Degree 3 Rated surge voltage 1,5 kV Material group (IEC 60664-1) I Mechanical data Contour for corrugated hose without Mechanical data Material data Coating locking Nickeled Coating of fitting nickel plated Coating material screw connection Zinc die-casting Mechanical data Mounting data Mounting data Mounting method inserted, screwed, Shaking protection		T dir daplox
Mounting set M12 x 1 Device protection Electrical Additional condition protection degree inserted, screwed Pollution Degree 3 Rated surge voltage 1,5 kV Material group (IEC 60664-1) I Mechanical data Contour for corrugated hose without Mechanical data Material data Coating locking Nickeled Coating of fitting nickel plated Coating material screw connection Zinc die-casting Mechanical data Mounting data Mounting method inserted, screwed, Shaking protection		
Device protection Electrical Additional condition protection degree inserted, screwed Pollution Degree 3 Rated surge voltage 1,5 kV Material group (IEC 60664-1) I Mechanical data Contour for corrugated hose without Mechanical data Material data Coating locking Nickeled Coating of fitting nickel plated Coating material Material screw connection Zinc die-casting Mechanical data Mounting data Mounting method inserted, screwed, Shaking protection	11 0 0 0 7	
Additional condition protection degree inserted, screwed Pollution Degree 3 Rated surge voltage 1,5 kV Material group (IEC 60664-1) I Mechanical data Contour for corrugated hose without Mechanical data Material data Coating locking Nickeled Coating of fitting nickel plated Coating material Zinc die-casting Material screw connection Zinc die-casting Mechanical data Mounting data Mounting method inserted, screwed, Shaking protection		M12 x 1
Pollution Degree 3 Rated surge voltage 1,5 kV Material group (IEC 60664-1) I Mechanical data Contour for corrugated hose without Mechanical data Material data Coating locking Nickeled Coating of fitting nickel plated Coating material Zinc die-casting Material screw connection Zinc die-casting Mechanical data Mounting data Mounting method inserted, screwed, Shaking protection	Device protection Electrical	
Acted surge voltage 1,5 kV Material group (IEC 60664-1) I Mechanical data Contour for corrugated hose without Mechanical data Material data Coating locking Nickeled Coating of fitting nickel plated Coating material Zinc die-casting Material screw connection Zinc die-casting Mechanical data Mounting data Mounting method inserted, screwed, Shaking protection	Additional condition protection degree	
Material group (IEC 60664-1) Mechanical data Contour for corrugated hose without Mechanical data Material data Coating locking Nickeled Coating of fitting nickel plated Coating material Zinc die-casting Material screw connection Zinc die-casting Mechanical data Mounting data Mounting method inserted, screwed, Shaking protection		
Mechanical data Contour for corrugated hose without Mechanical data Material data Coating locking Nickeled Coating of fitting nickel plated Cocking material Zinc die-casting Material screw connection Zinc die-casting Mechanical data Mounting data Mounting method inserted, screwed, Shaking protection	Rated surge voltage	
Mechanical data Material data Coating locking Nickeled Coating of fitting nickel plated Locking material Atterial screw connection Mechanical data Mounting data Mounting method without without without without without without Nickeled Nickeled Zinc die-casting Zinc die-casting without nickel plated Zinc die-casting without nickel plated Zinc die-casting Mechanical data Mounting data		I
Mechanical data Material data Coating locking Nickeled Coating of fitting nickel plated Locking material Zinc die-casting Material screw connection Zinc die-casting Mechanical data Mounting data Mounting method inserted, screwed, Shaking protection	Mechanical data	
Coating locking Nickeled Coating of fitting nickel plated Cocking material Zinc die-casting Material screw connection Zinc die-casting Mechanical data Mounting data Mounting method inserted, screwed, Shaking protection	Contour for corrugated hose	without
Coating of fitting nickel plated Locking material Zinc die-casting Material screw connection Zinc die-casting Mechanical data Mounting data Mounting method inserted, screwed, Shaking protection	Mechanical data Material data	
Coating of fitting nickel plated Locking material Zinc die-casting Material screw connection Zinc die-casting Mechanical data Mounting data Mounting method inserted, screwed, Shaking protection	Coating locking	Nickeled
Locking material Zinc die-casting Material screw connection Zinc die-casting Mechanical data Mounting data Mounting method inserted, screwed, Shaking protection	Coating of fitting	
Material screw connection Zinc die-casting Mechanical data Mounting data Mounting method inserted, screwed, Shaking protection	Locking material	·
Mounting method inserted, screwed, Shaking protection	Material screw connection	
Mounting method inserted, screwed, Shaking protection	Mechanical data Mounting data	
		inserted screwed Shaking protection
Environmental characteristics Climatic		
	Environmental characteristics Climation	

The information in this Product-PDF has been compiled with the utmost care. Liability for the correctness completeness and topicality of the information is restricted to gross negligence. Version: 2024-05-11



stay connected

Operating temperature min.	-25 °C
Operating temperature max.	85 °C
Additional condition temperature range	depending on cable quality
Important installation notes	
Note on strain relief	Protect the connectors by suitable measures from mechanical loads, e.g. by the usage of cable ties.
Note on bending radius	Attention: Observe the permissible bending radii when laying cables, as the IP protection class can be endangered by excessive bending forces.
Conformity	
Product standard	DIN EN 61076-2-101 (M12)
Installation Cable	
Cable identification	794
Jacket Color	
Type of Certificate	green cURus
Amount stranding	1
Stranding	4 wires around Filler twisted
Cable shielding (type)	copper braid, tinned
Cable shielding (type) Cable shielding (coverage)	85 %
Banding	Fleece, Foil
Filler	•
	yes
wire arrangement	white, yellow, blue, orange
Cable weigth Metarial inelast	75,87 g/m PUR
Material jacket	
Shore hardness jacket	89 Shore A
Freedom from ingredients (jacket)	lead-free, cadmium-free, CFC-free, halogen-free, silicone-free
Outer-diameter (jacket)	6,7 mm
Tolerance outer diameter (sheath)	±5%
Material inner jacket	FRNC
Color (inner jacket)	white
Material wire insulation	PE
Amount wires	4
Outer diameter insulation	1,55 mm
Outer diameter tolerance core insulation	± 5 %
Shore hardness wire insulation	65 Shore D
Ingredient freeness wire insulation	lead-free, CFC-free, halogen-free
Amount strands (wire)	7
Diameter of single wires	22 AWG
Conductor crosssection (wire)	22 AWG
Material conductor wire	Stranded copper wire, bare
Nominal voltage AC max.	300 V
Current load capacity (standard)	to DIN VDE 0298-4
Current load capacity min. wire	4,8 A
Characteristic impedance	100 Ω ± 15 %
Electrical resistance line constant wire	55 Ω/km @ 20 °C
AC withstand voltage (wire - wire)	2 kV @ 60 s
Electrical capacity line constant (wire - wire)	52000 pF/km
Power frequency withstand voltage (wire - jacket)	2 kV @ 60 s
AC withstand voltage (wire - shield)	2 kV @ 60 s
Min. operating temperature (static)	-40 °C
Max. operating temperature (fixed)	80 °C
Operating temperature min. (dynamic)	-30 °C
Operating temperature max. (dynamic)	70 °C
Flame resistance	UL 1581 § 1090 IEC 60332-2-2 UL 1581 § 1100 FT2
chemical resistance	Good, application-related testing

The information in this Product-PDF has been compiled with the utmost care. Liability for the correctness completeness and topicality of the information is restricted to gross negligence. Version: 2024-05-11



Gasoline resistance	Good, application-related testing
Oil resistance	Good, application-related testing DIN EN 60811-404
Bending radius (fixed)	6 x Outer diameter
Bending radius (dynamic)	12 x Outer diameter