

## M12 male 0° D-cod. with cable shielded

PUR 1x4xAWG22 shielded gn UL/CSA 70m

**Ethernet CAT5** 

Transmission properties with channel transmission up to 100 m

Male straight

M12, 4-pole

D-coded

shielded


Further cable lengths on request.

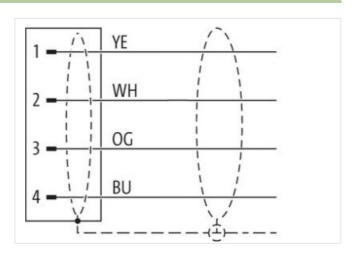
Plastic housings with good resistance against chemicals and oils.

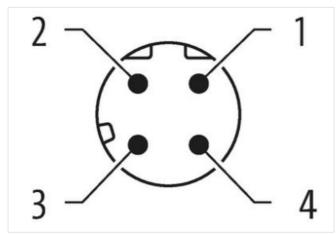
The resistance to aggressive media should be individually tested for your application. Further details on request.

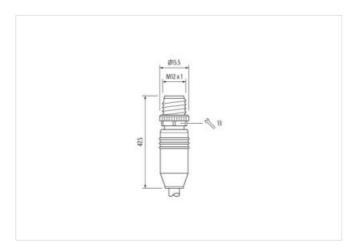
## **Link to Product**

## Illustration









Product may differ from Image











Cable length

70 m



stay connected

Side 1	
Tightening torque	0.6 Nm
Mounting method	inserted, screwed
Family construction form	M12
Thread	M12 x 1
Coding	D
Material	PUR
Width across flats	SW13
Degree of protection (EN IEC 60529)	IP65, IP66K, IP67
Commercial data	
ECLASS-6.0	27061801
ECLASS-6.1	27060307
ECLASS-7.0	27060307
ECLASS-8.0	27060307
ECLASS-9.0	27060307
ECLASS-10.1	27060307
ECLASS-11.1	27060307
ECLASS-12.0	27060307
ETIM-5.0	EC002599
customs tariff number	85444290
GTIN	4048879695367
Packaging unit	1
Electrical data   Supply	
Operating voltage DC max.	60 V
Current operating per contact max.	1,5 A
Industrial communication	
Transfer parameters	CAT5, Class D (ISO/IEC 11801:2002), (EN 50173-1)
Data transmission rate max.	100 MBit/s
Industrial communication   Ethernet funct	
duplex	Full duplex
Installation   Connection	· sin depon
Mounting set	M12 x 1
Device protection   Electrical	
Additional condition protection degree	inserted, screwed
Pollution Degree	3
Rated surge voltage	1,5 kV
Material group (IEC 60664-1)	
Mechanical data	
Contour for corrugated hose	without
Mechanical data   Material data	
Coating locking	Nickeled
Coating of fitting	nickel plated
Locking material	Zinc die-casting
Material screw connection	Zinc die-casting
Mechanical data   Mounting data	
Mounting method	inserted, screwed, Shaking protection
Environmental characteristics   Climatic	
	-25 °C
Operating temperature min.	-25 °C 85 °C
	-25 °C 85 °C depending on cable quality

The information in this Product-PDF has been compiled with the utmost care. Liability for the correctness completeness and topicality of the information is restricted to gross negligence. Version: 2024-05-17



stay connected

ote on strain relief	Protect the connectors by suitable measures from mechanical loads, e.g. by the usage of cable ties.
ote on bending radius	Attention: Observe the permissible bending radii when laying cables, as the IP protection class can be endangered by excessive bending forces.
Conformity	
roduct standard	DIN EN 61076-2-101 (M12)
nstallation   Cable	. ,
·	704
able identification	794
acket Color	green
/pe of Certificate	cURus
mount stranding	1
tranding	4 wires around Filler twisted
able shielding (type)	copper braid, tinned
able shielding (coverage)	85 %
anding	Fleece, Foil
ller	yes
ire arrangement	white, yellow, blue, orange
able weigth	75,87 g/m
aterial jacket	PUR
hore hardness jacket	89 Shore A
reedom from ingredients (jacket)	lead-free, cadmium-free, CFC-free, halogen-free, silicone-free
uter-diameter (jacket)	6,7 mm
olerance outer diameter (sheath)	±5%
aterial inner jacket	FRNC
olor (inner jacket)	white
aterial wire insulation	PE
mount wires	4
uter diameter insulation	1,55 mm
uter diameter tolerance core insulation	±5%
hore hardness wire insulation	65 Shore D
gredient freeness wire insulation	lead-free, CFC-free, halogen-free
mount strands (wire)	7
ameter of single wires	22 AWG
onductor crosssection (wire)	22 AWG
aterial conductor wire	Stranded copper wire, bare
ominal voltage AC max.	300 V
urrent load capacity (standard)	to DIN VDE 0298-4
urrent load capacity min. wire	4,8 A
haracteristic impedance	100 Ω ± 15 %
ectrical resistance line constant wire	55 Ω/km @ 20 °C
C withstand voltage (wire - wire)	2 kV @ 60 s
ectrical capacity line constant (wire - wire)	52000 pF/km
ower frequency withstand voltage (wire - cket)	2 kV @ 60 s
C withstand voltage (wire - shield)	2 kV @ 60 s
in. operating temperature (static)	-40 °C
ax. operating temperature (fixed)	0° ℃
perating temperature min. (dynamic)	-30 °C
perating temperature max. (dynamic)	70 °C
ame resistance	UL 1581 § 1090   IEC 60332-2-2   UL 1581 § 1100 FT2
nemical resistance	Good, application-related testing
asoline resistance	Good, application-related testing
il resistance	Good, application-related testing   DIN EN 60811-404
ending radius (fixed)	6 x Outer diameter



Bending radius (dynamic)

12 x Outer diameter