


M12 male 0° B-cod. with cable

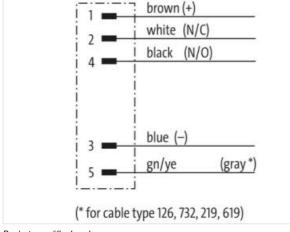
PUR 5x0.34 gy UL/CSA+drag ch. 0.5m

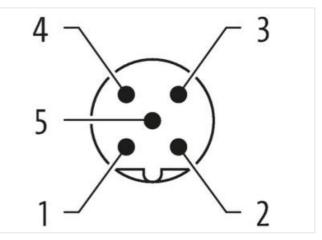
Male straight M12, 5-pole B-coded Art-No. 7005 - M12 Lite - (plastic hexagonal screw) on request Plastic housings with good resistance against chemicals and oils. The resistance to aggressive media should be individually tested for your application. Further details on request. Further cable lengths on request.

Link to Product

Illustration







Product may differ from Image



Murrelektronik GmbH | Falkenstraße 3 | 71570 Oppenweiler | Fon +49 (71 91) 47-0 | Fax +49 (71 91) 47-491000 | shop@murrelektronik.com | shop.murrelektronik.com



Mounting method	inserted, screwed
Family construction form	M12
Thread	M12 x 1
suitable for corrugated tube (internal Ø)	10 mm
Coding	В
Material	PUR
No. of poles	5
Width across flats	SW13
Degree of protection (EN IEC 60529)	IP67
Commercial data	
ECLASS-6.0	27061801
ECLASS-6.1	27279218
ECLASS-7.0	27279218
ECLASS-8.0	27279218
ECLASS-9.0	27060311
ECLASS-10.1	27060311
ECLASS-11.1	27060311
ECLASS-12.0	27060311
ETIM-5.0	EC001855
customs tariff number	85444290
GTIN	4048879862189
Packaging unit	1
Electrical data Supply	
Operating voltage AC max.	125 V
Operating voltage DC max.	125 V
Current operating per contact max.	4 A
Installation Connection	
Mounting set	M12 x 1
Device protection Electrical	
Pollution Degree	3
Rated surge voltage	1,5 kV
Material group (IEC 60664-1)	I
Mechanical data Material data	
Coating locking	Nickeled
Coating of fitting	nickel plated
Locking material	Zinc die-casting
Material screw connection	Zinc die-casting
Mechanical data Mounting data	
Mounting method	inserted, screwed, Shaking protection
Environmental characteristics Climatic	
Operating temperature min.	-25 °C
Operating temperature max.	85 °C
Additional condition temperature range	depending on cable quality
Important installation notes	
Note on strain relief	Protect the connectors by suitable measures from mechanical loads, e.g. by the usage of cable ties.
Note on bending radius	Attention: Observe the permissible bending radii when laying cables, as the IP protection class can be endangered by excessive bending forces.
-	· · · · · · · · · · · · · · · · · · ·
Installation Cable	
Cable identification	235
Cable Type	3

The information in this Product-PDF has been compiled with the utmost care. Liability for the correctness completeness and topicality of the information is restricted to gross negligence. Version: 2024-05-21

Murrelektronik GmbH | Falkenstraße 3 | 71570 Oppenweiler | Fon +49 (71 91) 47-0 | Fax +49 (71 91) 47-491000 | shop@murrelektronik.com | shop.murrelektronik.com



Type of Certificate cUFus Amount stranding 1 Stranding 5 wires around Core filler twisted Fillor yes wire arangement brown, black, blue, while, green-yellow Cable weigh 41,8 g/m Material jacket PUR Shore hardness jacket 90 ± 5 Shore A Freedom from ingredients (jacket) lead-free, cadmium-free, CFC-free, halogen-free, silicone-free Outer-diameter (jacket) 4.8 mm Tolerance outer diameter (sheath) ± 5 % Material wrie insulation PP Amount wrise 5 Outer diameter insulation 1.25 mm Outer diameter insulation 1.25 mm Outer diameter insulation 1.25 mm Outer diameter insulation lead-free, cadmium-free, CFC-free, halogen-free, silicone-free Amount strands (wire) 42 Diameter of single wires 0.1 mm Conductor crossection (wire) 0.24 mm ² Material conductor wire Stranded copper wire, bare Conductor traces (curck) 10 m @ 25 °C I horizontal Nominal voltage AC ma	Jacket Color	gray
Stranding 5 wires around Core filler twisted Filer yes wire arrangement brown, black, blue, white, green-yellow Cable weigth 41.8 g/m Material jacket PUR Shore hardness jacket 90.5 Shore A Freedom from ingredients (jacket) lead-free, cadmium-free, CFC-free, halogen-free, silicone-free Outer-diameter (jacket) 4.8 mm Tolerance outer diameter (sheath) 1 5 % Material wire insulation PP Amount wires 5 Outer diameter insulation 1.25 mm Outer diameter insulation 70.5 Shore D Ingredient freeness wire insulation 70.5 Shore D Ingredient freeness wire insulation 70.5 Shore D Ingredient freeness wire insulation 70.4 SNore D Anount strands (wire) 42 Daneter of single wires 0.1 mm Conductor crosssection (wire) Stranded copper wire, bare Conductor type (wire) strand class 6 Traversing distance (C-track) 10 m @ 25 °L horizontal Nominal voltage AC max. 300 V Current load capacity (wint, wire) 4.5 K Current load capacity (wint, wire) 5.5 CV @ CO AC withstand voltage (wire - wire) 2.5 KV @ 60 s Power frequ	Type of Certificate	cURus
Filter yes wire arrangement brown, black, blue, white, green-yellow Cable weight 41,8 g/m Material jacket PUR Shore hardness jacket 90,5 5 Shore A Freedom from ingredients (jacket) lead-free, cadmium-free, CFC-free, halogen-free, silicone-free Outer-diameter (jacket) 4,8 mm Tolerance outer diameter (sheath) 1,5 % Material jacket PP Amount wies 5 Outer diameter tolerance core insulation 1,25 mm Conductor ressection (wire) 0,34 mm² Diameter of single wires 0,1 mm² Conductor type (wire) stranded copper wire, bare Conductor wire Stranded copper wire, bare Conductor type (wire) stranded copper wire, bare Conductor wire Stranded copper wire, bare Conductor type (wire) stranded copper wire, bare Conductor wire Stranded copper wire, bare	Amount stranding	1
wire arrangementbrown, black, blue, white, green-yellowCable weight41.8 g/mCable weight41.8 g/mMaterial jacketPURShore hardness jacket90 ± 5 Shore AFreedom from ingredients (jacket)lead-free, cadmium-free, CFC-free, halogen-free, silicone-freeOuter-diameter (jacket)4.8 mmTolerance outer diameter (sheath)± 5 %Material jacketShore hardnessAmount wires5Outer diameter insulation1.25 mnOuter diameter insulation1.25 mnOuter diameter insulation70 ± 5 Shore DIngredient freeses wire insulation70 ± 5 Shore DIngredient freeses wire insulation70 ± 5 Shore DIngredient freeses wire insulation70 ± 5 Shore DConductor or sessection (wire)42Diameter of single wires0,1 mmConductor vires sciences science0,34 mm²Material conductor wireStranded copper wire, bareConductor vires (wire)strand class 6Traversing distander (L-track)10 m @ 25 °C horizontalNominal voltage AC max.300 VCurrent load capacity (stinadard)to DIN VDE 0298 4Current load capacity (wire)2,5 KV @ 60 sPower frequency withstand voltage (wire - jacket)2,5 KV @ 60 sMax. operating temperature (static)40 °C / 90 °C @ 10000 h OperationOperating temperature (static)40 °C / 90 °C @ 10000 h OperationOperating temperature max. (dynamic)2,5 °COperating temperature max. (dynamic)25	Stranding	5 wires around Core filler twisted
Cable weight 41,8 g/m Material jacket PUR Shore hardness jacket 90 ± 5 Shore A Freedom from ingredients (jacket) lead-free, cadmium-free, CFC-free, halogen-free, silicone-free Outer-diameter (jacket) 4.8 mm Tolerance outer diameter (sheath) ± 5 % Material wire insulation PP Amount wires 5 Outer diameter Insulation 1.25 mm Outer diameter Insulation 70 ± 5 Shore D Ingredient freeness wire insulation 70 ± 5 Shore D Ingredient freeness wire insulation lead-free, cadmium-free, CFC-free, halogen-free, silicone-free Amount strands (wire) 42 Diameter of single wires 0.1 mm Conductor type (wire) strande loaps 6 Traversing distance (C-track) 10 m @ 25 °C horizontal Nominal voltage AC max. 300 V Current load capacity min. wire 4.5 A Electrical resistance line constant wire 57 0/km @ 20 °C AC withstand voltage (wire - jackot) 10 m @ 25 °C horizontal Nominal voltage (wire - wire) 2.5 kV @ 60 s Min. operating temperature (statc) -40 °C <	Filler	yes
Material jacket PUR Shore hardness jacket 90 ± 5 Shore A Freedom from ingredients (jacket) lead-free, cadmium-free, CFC-free, halogen-free Outer-diameter (jacket) 4.8 mm Tolerance outer diameter (sheath) ± 5 % Material wire insulation PP Amount Wires 5 Outer diameter lolerance core insulation ± 5 % Shore hardness wire insulation 1.25 mm Outer diameter lolerance core insulation ± 5 % Shore hardness wire insulation 70 ± 5 Shore D Ingredient freeness wire insulation 1.42 mm Conductor crossection (wire) 0.34 mm ² Material conductor wire Stranded copper wire, bare Conductor type (wire) strand class 6 Traversing distance (C-track) 10 m @ 25 °C horizontal Nominal voltage (wire - wire) 2.5 kV @ 60 s Power frequency withstand voltage (wire - wire) 2.5 kV @ 60 s Rin. operating temperature (static) -40 °C Material conductage (wire - wire) 2.5 kV @ 60 s Power frequency withstand voltage (wire - wire) 2.5 kV @ 60 s	wire arrangement	brown, black, blue, white, green-yellow
Shore hardness jacket 90 ± 5 Shore A Freedom from ingredients (jacket) lead-free, cadmium-free, CFC-free, halogen-free, silicone-free Outer-diameter (jacket) 4,8 mm Tolerance outer diameter (jacket) 5 % Material wire insulation PP Amount wires 5 Outer diameter (seath) 1.5 % Shore hardness wire insulation 1.25 mm Outer diameter tolerance core insulation 1.5 % Shore hardness wire insulation 70 ± 5 Shore D Ingredient freeness wire insulation 1.25 mm Amount strands (wire) 42 Diameter of single wires 0,1 mm Conductor type (wire) 0.34 mm² Material conductor wire Stranded copper wire, bare Conductor type (wire) strand class 6 Traversing distance (C-track) 10 m @ 25 °C horizontal Nominal voltage AC max. 300 V Current load capacity (standed) to DIN VDE 028-4 Current load capacity min. wire 4,5 A Electrical resistance line constant wire 57 0.Km @ 20 °C AC withstand voltage (wire - wire) 2,5 kV @ 60 s Min. operating temperature (fixed) 40 °C Max. operating temperature (fixed) 80 °C / 90 °C @ 10000 h Operation Operating temperature min. (d	Cable weigth	41,8 g/m
Freedom from ingredients (jacket) lead-free, cadmium-free, CFC-free, halogen-free, silicone-free Outer-diameter (jacket) 4.8 mm Tolerance outer diameter (sheath) ± 5 % Material wire insulation PP Amount wires 5 Outer diameter insulation 1.25 mm Outer diameter tolerance core insulation ± 5 % Shore hardness wire insulation 70 ± 5 Shore D Ingredient freeness wire insulation lead-free, cadmium-free, CFC-free, halogen-free, silicone-free Amount strands (wire) 42 Diameter of single wires 0,1 mm Conductor wire Stranded copper wire, bare Conductor vire Stranded copper wire, bare Conductor type (wire) strand class 6 Traversing distance (C-track) 10 m @ 25 °C horizontal Nominal voltage AC max. 300 V Current load capacity (standard) to DIN VDE 0298-4 Current load capacity (wire ·	Material jacket	PUR
Outer-diameter (jacket) 4,8 mm Tolerance outer diameter (sheath) ± 5 % Material wire insulation PP Amount wires 5 Outer diameter insulation 1,25 mm Outer diameter insulation 5 % Shore hardness wire insulation 70 ± 5 Shore D Ingredient freeness wire insulation 1ead-free, cadmium-free, CFC-free, halogen-free, silicone-free Amount strands (wire) 42 Diameter of single wires 0,1 mm Conductor visessection (wire) 0.34 mm² Material conductor wire Stranded copper wire, bare Conductor type (wire) strand class 6 Traversing distance (C-track) 10 m @ 25 °C horizontal Nominal voltage AC max. 300 V Current toad capacity mix/wire 4,5 A Electrical resistance line constant wire 57 Ω/km @ 20 °C AC withstand voltage (wire - wire) 2,5 kV @ 60 s Power frequency withstand voltage (wire - iz), 50 °C @ 10000 h Operation Operating temperature (static) -40 °C Max. operating temperature (static) -40 °C Max. operating temperature (static)<	Shore hardness jacket	90 ± 5 Shore A
Tolerance outer diameter (sheath) ± 5 % Material wire insulation PP Amount wires 5 Outer diameter insulation 1.25 mm Outer diameter tolerance core insulation ± 5 % Shore hardness wire insulation 70 ± 5 Shore D Ingredient freeness wire insulation 125 Shore D Ingredient freeness wire insulation lead-free, cadmium-free, CFC-free, halogen-free, silicone-free Amount strand (wire) 42 Diameter of single wires 0,1 mm Conductor crosssection (wire) 0,34 mm² Material conductor wire Strand copper wire, bare Conductor type (wire) strand class 6 Traversing distance (C-track) 10 m @ 25 °C horizontal Nominal voltage AC max. 300 V Current load capacity (standard) to DIN VDE 0298-4 Current load capacity (standard) to DIN VDE 0298-4 Electrical resistance line constant wire 57 Q/km @ 20 °C AC withstand voltage (wire - wire) 2,5 kV @ 60 s Power frequency withstand voltage (wire - wire) 2,5 kV @ 60 s Min. operating temperature (static) -40 °C Max. operature (max. dynamic) 80 °	Freedom from ingredients (jacket)	lead-free, cadmium-free, CFC-free, halogen-free, silicone-free
Material wire insulation PP Amount wires 5 Outer diameter insulation 1,25 mm Outer diameter insulation 70 ± 5 Shore D Ingredient freeness wire insulation 70 ± 5 Shore D Ingredient freeness wire insulation 164 free, cadmium-free, CFC-free, halogen-free, silicone-free Amount strands (wire) 42 Diameter of single wires 0,1 mm Conductor crossection (wire) 0,24 mm ² Material conductor wire Stranded copper wire, bare Conductor type (wire) strand class 6 Conductor type (wire) strand class 6 Current load capacity (standard) to DIN VDE 0298-4 Current load capacity (standard) to DIN VDE 0298-	Outer-diameter (jacket)	4,8 mm
Amount wires 5 Outer diameter insulation 1,25 mm Outer diameter insulation ± 5 %. Shore hardness wire insulation 70 ± 5 Shore D Impredient feeness wire insulation lead-free, cadmium-free, CFC-free, halogen-free, silicone-free Amount strands (wire) 42 Diameter of single wires 0,1 mm Conductor crosssection (wire) 0,34 mm² Material conductor wire Stranded copper wire, bare Conductor type (wire) strand class 6 Traversing distance (C-track) 10 m @ 25 °C horizontal Nominal voltage AC max. 300 V Current load capacity (standard) to DIN VDE 0298-4 Current load capacity (standard) to DIN VDE 0298-4 Current load capacity (standard) to DIN VDE 0298-4 Current load capacity (mix wire 57 Ω/km @ 20 °C AC withstand voltage (wire - wire) 2,5 kV @ 60 s Power frequency withstand voltage (wire - wire) 2,5 kV @ 60 s Min. operating temperature (static) -40 °C Max operating temperature (static) -40 °C Max operating temperature (static) -25 °C Operating temperature (max (dynamic)) <	Tolerance outer diameter (sheath)	± 5 %
Outer diameter insulation 1,25 mm Outer diameter tolerance core insulation ± 5 % Shore hardness wire insulation 70 ± 5 Shore D Ingredient freeness wire insulation lead-free, cadmium-free, CFC-free, halogen-free, silicone-free Amount strands (wire) 42 Diameter of single wires 0,1 mm Conductor crosssection (wire) 0,34 mm² Material conductor wire Stranded copper wire, bare Conductor type (wire) strand class 6 Traversing distance (C-track) 10 m @ 25 °C horizontal Nominal voltage AC max. 300 V Current load capacity (standard) to DIN VDE 0298-4 Current load capacity (standard) to DIN VDE 0298-4 Current load capacity min, wire 4,5 A Electrical resistance line constant wire 57 0/km @ 20 °C AC withstand voltage (wire - if 2,5 kV @ 60 s Power frequency withstand voltage (wire - if 2,5 kV @ 60 s Min. operating temperature (static) -40 °C Max. operating temperature (static) -40 °C Max. operating temperature (static) -40 °C Operating temperature (static) -25 °C °C <td>Material wire insulation</td> <td>PP</td>	Material wire insulation	PP
Outer diameter tolerance core insulation ± 5 % Shore hardness wire insulation 70 ± 5 Shore D Ingredient freeness wire insulation lead-free, cadmium-free, CFC-free, halogen-free, silicone-free Amount strands (wire) 42 Diameter of single wires 0,1 mm Conductor crossection (wire) 0,34 mm² Material conductor wire Stranded copper wire, bare Conductor type (wire) strand class 6 Traversing distance (C-track) 10 m @ 25 °C horizontal Nominal voltage AC max. 300 V Current load capacity (standard) to DIN VDE 0298.4 Current load capacity win. wire 4,5 A Electrical resistance line constant wire 57 Ω/km @ 20 °C AC withstand voltage (wire - wire) 2,5 kV @ 60 s Min. operating temperature (static) -40 °C Max. operating temperature (static) -40 °C Max. operating temperature (fixed) 80 °C / 90 °C @ 10000 h Operation Operating temperature min. (dynamic) -25 °C Operating temperature min. (dynamic) -25 °C Operating temperature min. (dynamic) 80 °C / 90 °C @ 10000 h Operation Flame resistance IEC 60332-2-2 UL 1581 § 1090	Amount wires	5
Shore hardness wire insulation 70 ± 5 Shore D Ingredient freeness wire insulation lead-free, cadmium-free, CFC-free, halogen-free, silicone-free Amount strands (wire) 42 Diameter of single wires 0,1 mm Conductor crosssection (wire) 0,34 mm² Material conductor wire Stranded copper wire, bare Conductor type (wire) strand class 6 Traversing distance (C-track) 10 m @ 25 °C horizontal Nominal voltage AC max. 300 V Current load capacity (standard) to DIN VDE 0298.4 Current load capacity (standard) to DIN VDE 0298.4 Current load capacity wink 4,5 A Electrical resistance line constant wire 57 Q/km @ 20 °C AC withstand voltage (wire - wire) 2,5 kV @ 60 s Power frequency withstand voltage (wire - isone) 2,5 kV @ 60 s Min. operating temperature (tstatic) -40 °C Max. operating temperature (static) -40 °C Max. operating temperature (mixe) 80 °C / 90 °C @ 10000 h Operation Operating temperature min. (dynamic) -25 °C Operating temperature max. (dynamic) 80 °C / 90 °C @ 10000 h Operation Flame resistance IEC 60332-2-2	Outer diameter insulation	1,25 mm
Ingredient freeness wire insulationlead-free, cadmium-free, CFC-free, halogen-free, silicone-freeAmount strands (wire)42Diameter of single wires0,1 mmConductor crosssection (wire)0.34 mm²Material conductor wireStranded copper wire, bareConductor type (wire)strand class 6Traversing distance (C-track)10 m @ 25 °C horizontalNominal voltage AC max.300 VCurrent load capacity (standard)to DIN VDE 0298-4Current load capacity wink: wire4,5 AElectrical resistance line constant wire57 Q/km @ 20 °CAC withstand voltage (wire - wire)2,5 kV @ 60 sPower frequency withstand voltage (wire - 2,5 kV @ 60 sMax. operating temperature (static)-40 °CMax. operating temperature (fixed)80 °C / 90 °C @ 10000 h OperationOperating temperature max. (dynamic)-25 °COperating temperature max. (dynamic)25 °COperating temperature max. (dynamic)80 °C / 90 °C @ 10000 h OperationFlame resistanceIEC 60332-2-2 UL 1581 § 1090 UL 1581 § 1100 FT2Chemical resistanceGood, application-related testing	Outer diameter tolerance core insulation	±5%
Amount strands (wire)42Diameter of single wires0,1 mmConductor crosssection (wire)0,34 mm²Material conductor wireStranded copper wire, bareConductor type (wire)strand class 6Traversing distance (C-track)10 m @ 25 °C horizontalNominal voltage AC max.300 VCurrent load capacity (standard)to DIN VDE 0298-4Current load capacity (standard)to DIN VDE 0298-4Current load capacity (standard)57 Ω/km @ 20 °CAC withstand voltage (wire - wire)2.5 kV @ 60 sPower frequency withstand voltage (wire - jacket)2.5 kV @ 60 sMin. operating temperature (static)-40 °CMax. operating temperature (ixed)80 °C / 90 °C @ 10000 h OperationOperating temperature min. (dynamic)-25 °COperating temperature max. (dynamic)80 °C / 90 °C @ 10000 h OperationFlame resistanceIEC 60332-2-2 UL 1581 § 100 UL 1581 § 1100 FT2chemical resistanceGood, application-related testingOil resistanceGood	Shore hardness wire insulation	70 ± 5 Shore D
Diameter of single wires 0,1 mm Conductor crosssection (wire) 0,34 mm² Material conductor wire Stranded copper wire, bare Conductor type (wire) strand class 6 Traversing distance (C-track) 10 m @ 25 °C horizontal Nominal voltage AC max. 300 V Current load capacity (standard) to DIN VDE 0298-4 Current load capacity min. wire 4,5 A Electrical resistance line constant wire 57 Ω/km @ 20 °C AC withstand voltage (wire - wire) 2,5 kV @ 60 s Power frequency withstand voltage (wire - iacket) 2,5 kV @ 60 s Min. operating temperature (static) -40 °C Max. operating temperature (static) -25 °C Operating temperature (static) -25 °C Operating temperature (fixed) 80 °C / 90 °C @ 10000 h Operation Operating temperature (static) -25 °C Operating temperature (mixed) 80 °C / 90 °C @ 10000 h Operation Power frequency distance IEC 60332-2-2 UL 1581 § 1090 UL 1581 § 1100 FT2 chemical resistance Good, application-related testing Gasoline resistance Good, application-related testing Oil resistance Good, application-related	Ingredient freeness wire insulation	lead-free, cadmium-free, CFC-free, halogen-free, silicone-free
Conductor crosssection (wire) 0,34 mm² Material conductor wire Stranded copper wire, bare Conductor type (wire) strand class 6 Traversing distance (C-track) 10 m @ 25 °C horizontal Nomial voltage AC max. 300 V Current load capacity (standard) to DIN VDE 0298-4 Current load capacity min. wire 4,5 A Electrical resistance line constant wire 57 Ω/km @ 20 °C AC withstand voltage (wire - wire) 2,5 kV @ 60 s Power frequency withstand voltage (wire - jacket) -40 °C Max. operating temperature (static) -40 °C Max. operating temperature (static) -25 °C Operating temperature min. (dynamic) -25 °C Operating temperature min. (dynamic) -25 °C Operating temperature min. (dynamic) -25 °C Operating temperature max. (dynamic) 80 °C / 90 °C @ 10000 h Operation Flame resistance IEC 60332-2-2 UL 1581 § 1090 UL 1581 § 1100 FT2 chemical resistance Good, application-related testing Gasoline resistance Good, application-related testing Oil resistance Good, application-related testing Oil resistance Good, application-related	Amount strands (wire)	42
Material conductor wire Stranded copper wire, bare Conductor type (wire) strand class 6 Traversing distance (C-track) 10 m @ 25 °C horizontal Nominal voltage AC max. 300 V Current load capacity (standard) to DIN VDE 0298-4 Current load capacity (standard) to DIN VDE 0298-4 Current load capacity min. wire 4,5 A Electrical resistance line constant wire 57 Ω/km @ 20 °C AC withstand voltage (wire - wire) 2,5 kV @ 60 s Power frequency withstand voltage (wire - iacket) 2,5 kV @ 60 s Min. operating temperature (static) -40 °C Max. operating temperature (fixed) 80 °C / 90 °C @ 10000 h Operation Operating temperature (fixed) 80 °C / 90 °C @ 10000 h Operation Operating temperature max. (dynamic) -25 °C Operating temperature max. (dynamic) 80 °C / 90 °C @ 10000 h Operation Flame resistance IEC 60332-2-2 I UL 1581 § 1090 UL 1581 § 1100 FT2 chemical resistance Good, application-related testing Gasoline resistance Good, application-related testing Oil resistance Good, application-related testing Oil resistance Good, application-related testing	Diameter of single wires	0,1 mm
Conductor type (wire)strand class 6Traversing distance (C-track)10 m @ 25 °C horizontalNominal voltage AC max.300 VCurrent load capacity (standard)to DIN VDE 0298-4Current load capacity (standard)to DIN VDE 0298-4Current load capacity min. wire4,5 AElectrical resistance line constant wire57 Ω/km @ 20 °CAC withstand voltage (wire - wire)2,5 kV @ 60 sPower frequency withstand voltage (wire - jacket)2,5 kV @ 60 sMin. operating temperature (static)-40 °CMax. operating temperature (fixed)80 °C / 90 °C @ 10000 h OperationOperating temperature min. (dynamic)-25 °COperating temperature max. (dynamic)80 °C / 90 °C @ 10000 h OperationFlame resistanceIEC 60332-2-2 UL 1581 § 109 UL 1581 § 1100 FT2chemical resistanceGood, application-related testingGasoline resistanceGood, application-related testingOil resistanceGood, application-related t	Conductor crosssection (wire)	0,34 mm ²
Traversing distance (C-track)10 m @ 25 °C horizontalNominal voltage AC max.300 VCurrent load capacity (standard)to DIN VDE 0298-4Current load capacity min. wire4,5 AElectrical resistance line constant wire57 Ω/km @ 20 °CAC withstand voltage (wire - wire)2,5 kV @ 60 sPower frequency withstand voltage (wire - jacket)2,5 kV @ 60 sMin. operating temperature (static)-40 °CMax. operating temperature (fixed)80 °C / 90 °C @ 10000 h OperationOperating temperature min. (dynamic)-25 °COperating temperature max. (dynamic)80 °C / 90 °C @ 10000 h OperationFlame resistanceIEC 60332-2-2 UL 1581 § 1090 UL 1581 § 1100 FT2chemical resistanceGood, application-related testingGasoline resistanceGood, application-related testingOil resistanceGood, applicati	Material conductor wire	Stranded copper wire, bare
Nominal voltage AC max.300 VCurrent load capacity (standard)to DIN VDE 0298-4Current load capacity min. wire4,5 AElectrical resistance line constant wire57 Ω/km @ 20 °CAC withstand voltage (wire - wire)2,5 kV @ 60 sPower frequency withstand voltage (wire - jacket)2,5 kV @ 60 sMin. operating temperature (static)-40 °CMax. operating temperature (fixed)80 °C / 90 °C @ 10000 h OperationOperating temperature min. (dynamic)-25 °COperating temperature max. (dynamic)80 °C / 90 °C @ 10000 h OperationFlame resistanceIEC 60332-2-2 UL 1581 § 1090 UL 1581 § 1100 FT2chemical resistanceGood, application-related testingGasoline resistanceGood, application-related testingOil resistanceGood, application-related testing DIN EN 60811-404Bending radius (fixed)5 x Outer diameter	Conductor type (wire)	strand class 6
Current load capacity (standard)to DIN VDE 0298-4Current load capacity min. wire4,5 AElectrical resistance line constant wire57 Ω/km @ 20 °CAC withstand voltage (wire - wire)2,5 kV @ 60 sPower frequency withstand voltage (wire - jacket)2,5 kV @ 60 sMin. operating temperature (static)-40 °CMax. operating temperature (fixed)80 °C / 90 °C @ 10000 h OperationOperating temperature min. (dynamic)-25 °COperating temperature max. (dynamic)80 °C / 90 °C @ 10000 h OperationFlame resistanceIEC 60332-2-2 UL 1581 § 1000 UL 1581 § 1100 FT2chemical resistanceGood, application-related testingGasoline resistanceGood, application-related testingOil resistanceGood, application-related testing DIN EN 60811-404Bending radius (fixed)5 x Outer diameter	Traversing distance (C-track)	10 m @ 25 °C horizontal
Current load capacity min. wire4,5 AElectrical resistance line constant wire57 Ω/km @ 20 °CAC withstand voltage (wire - wire)2,5 kV @ 60 sPower frequency withstand voltage (wire - jacket)2,5 kV @ 60 sMin. operating temperature (static)-40 °CMax. operating temperature (fixed)80 °C / 90 °C @ 10000 h OperationOperating temperature min. (dynamic)-25 °COperating temperature max. (dynamic)80 °C / 90 °C @ 10000 h OperationFlame resistanceIEC 60332-2-2 UL 1581 § 1000 UL 1581 § 1100 FT2chemical resistanceGood, application-related testingGasoline resistanceGood, application-related testingOil resistanceS × O	Nominal voltage AC max.	300 V
Electrical resistance line constant wire57 Ω/km @ 20 °CAC withstand voltage (wire - wire)2,5 kV @ 60 sPower frequency withstand voltage (wire - jacket)2,5 kV @ 60 sMin. operating temperature (static)-40 °CMax. operating temperature (fixed)80 °C / 90 °C @ 10000 h OperationOperating temperature min. (dynamic)-25 °COperating temperature max. (dynamic)80 °C / 90 °C @ 10000 h OperationFlame resistanceIEC 60332-2-2 UL 1581 § 1090 UL 1581 § 1100 FT2chemical resistanceGood, application-related testingGasoline resistanceGood, application-related testingOil resistanceGood, application-related testingOil resistanceGood, application-related testingOil resistanceS × Outer diameter	Current load capacity (standard)	to DIN VDE 0298-4
AC withstand voltage (wire - wire)2,5 kV @ 60 sPower frequency withstand voltage (wire - jacket)2,5 kV @ 60 sMin. operating temperature (static)-40 °CMax. operating temperature (fixed)80 °C / 90 °C @ 10000 h OperationOperating temperature min. (dynamic)-25 °COperating temperature max. (dynamic)80 °C / 90 °C @ 10000 h OperationFlame resistanceIEC 60332-2-2 UL 1581 § 1090 UL 1581 § 1100 FT2chemical resistanceGood, application-related testingGasoline resistanceGood, application-related testingOil resistanceGood, application-related testingOil resistanceS × Outer diameter	Current load capacity min. wire	4,5 A
Power frequency withstand voltage (wire - jacket)2,5 kV @ 60 sMin. operating temperature (static)-40 °CMax. operating temperature (fixed)80 °C / 90 °C @ 10000 h OperationOperating temperature min. (dynamic)-25 °COperating temperature max. (dynamic)80 °C / 90 °C @ 10000 h OperationFlame resistanceIEC 60332-2-2 UL 1581 § 1090 UL 1581 § 1100 FT2chemical resistanceGood, application-related testingGasoline resistanceGood, application-related testingOil resistanceGood, application-related testingOil resistanceS × Outer diameter	Electrical resistance line constant wire	57 Ω/km @ 20 °C
jacket)2,5 kV @ 60 sMin. operating temperature (static)-40 °CMax. operating temperature (fixed)80 °C / 90 °C @ 10000 h OperationOperating temperature min. (dynamic)-25 °COperating temperature max. (dynamic)80 °C / 90 °C @ 10000 h OperationFlame resistanceIEC 60332-2-2 UL 1581 § 1090 UL 1581 § 1100 FT2chemical resistanceGood, application-related testingGasoline resistanceGood, application-related testingOil resistanceGood, application-related testing DIN EN 60811-404Bending radius (fixed)5 x Outer diameter	AC withstand voltage (wire - wire)	2,5 kV @ 60 s
Max. operating temperature (fixed)80 °C / 90 °C @ 10000 h OperationOperating temperature min. (dynamic)-25 °COperating temperature max. (dynamic)80 °C / 90 °C @ 10000 h OperationFlame resistanceIEC 60332-2-2 UL 1581 § 1090 UL 1581 § 1100 FT2chemical resistanceGood, application-related testingGasoline resistanceGood, application-related testingOil resistanceGood, application-related testingOil resistanceS v Outer diameter		2,5 kV @ 60 s
Operating temperature min. (dynamic)-25 °COperating temperature max. (dynamic)80 °C / 90 °C @ 10000 h OperationFlame resistanceIEC 60332-2-2 UL 1581 § 1090 UL 1581 § 1100 FT2chemical resistanceGood, application-related testingGasoline resistanceGood, application-related testingOil resistanceGood, application-related testing DIN EN 60811-404Bending radius (fixed)5 x Outer diameter	Min. operating temperature (static)	-40 °C
Operating temperature max. (dynamic) 80 °C / 90 °C @ 10000 h Operation Flame resistance IEC 60332-2-2 UL 1581 § 1090 UL 1581 § 1100 FT2 chemical resistance Good, application-related testing Gasoline resistance Good, application-related testing Oil resistance Good, application-related testing Oil resistance Good, application-related testing Oil resistance Good, application-related testing Sending radius (fixed) 5 x Outer diameter	Max. operating temperature (fixed)	80 °C / 90 °C @ 10000 h Operation
Flame resistance IEC 60332-2-2 UL 1581 § 1090 UL 1581 § 1100 FT2 chemical resistance Good, application-related testing Gasoline resistance Good, application-related testing Oil resistance Good, application-related testing DIN EN 60811-404 Bending radius (fixed) 5 x Outer diameter	Operating temperature min. (dynamic)	-25 °C
chemical resistance Good, application-related testing Gasoline resistance Good, application-related testing Oil resistance Good, application-related testing DIN EN 60811-404 Bending radius (fixed) 5 x Outer diameter	Operating temperature max. (dynamic)	80 °C / 90 °C @ 10000 h Operation
Gasoline resistance Good, application-related testing Oil resistance Good, application-related testing DIN EN 60811-404 Bending radius (fixed) 5 x Outer diameter	Flame resistance	IEC 60332-2-2 UL 1581 § 1090 UL 1581 § 1100 FT2
Oil resistance Good, application-related testing DIN EN 60811-404 Bending radius (fixed) 5 x Outer diameter	chemical resistance	Good, application-related testing
Bending radius (fixed) 5 x Outer diameter	Gasoline resistance	Good, application-related testing
	Oil resistance	Good, application-related testing DIN EN 60811-404
Bending radius (dynamic) 10 x Outer diameter	Bending radius (fixed)	5 x Outer diameter
	Bending radius (dynamic)	10 x Outer diameter
Travel speed (C-track) 10 Mio. @ 25 °C	Travel speed (C-track)	10 Mio. @ 25 °C
No. of torsion cycles 2 Mio.	No. of torsion cycles	2 Mio.
Torsion stress ± 180 °/m	Torsion stress	± 180 °/m
Torsion speed 35 cycles/min	Torsion speed	35 cycles/min

The information in this Product-PDF has been compiled with the utmost care. Liability for the correctness completeness and topicality of the information is restricted to gross negligence. Version: 2024-05-21

Murrelektronik GmbH | Falkenstraße 3 | 71570 Oppenweiler | Fon +49 (71 91) 47-0 | Fax +49 (71 91) 47-491000 | shop@murrelektronik.com | shop.murrelektronik.com