

## M12 male 0° B-cod. with cable shielded

PUR 1x2xAWG24 shielded vt UL/CSA+drag ch. 10m

**PROFIBUS** 

Male straight

M12, 2-pole

B-coded


shielded

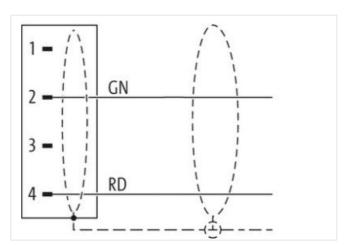
Plastic housings with good resistance against chemicals and oils.

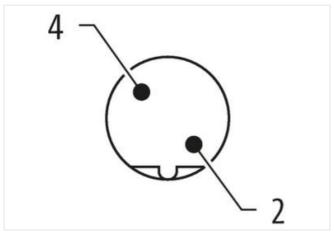
The resistance to aggressive media should be individually tested for your application. Further details on request. Further cable lengths on request.

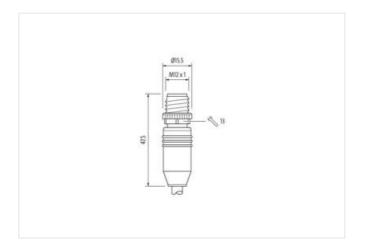
## **Link to Product**

## Illustration









Product may differ from Image













Cable length

10 m

Side 1



Tightening torque	0,6 Nm
Mounting method	inserted, screwed
Family construction form	M12
Thread	M12 x 1
Coding	В
Material	PUR
Width across flats	SW13
Degree of protection (EN IEC 60529)	IP65, IP66K, IP67
Side 2	
Stripping length (jacket)	20 mm
Commercial data	
ECLASS-6.0	27061801
ECLASS-6.1	27060307
ECLASS-7.0	27060307
ECLASS-8.0	27060307
ECLASS-9.0	27060307
ECLASS-10.1	27060307
ECLASS-11.1	27060307
ECLASS-12.0	27060307
ETIM-5.0	EC001855
customs tariff number	85444290
GTIN	4048879198387
Packaging unit	1
Electrical data   Supply	
Operating voltage AC max.	60 V
Operating voltage DC max.	60 V
Operating voltage AC (UL-listed)	30 V
Operating voltage DC (UL-listed)	30 V
Current operating per contact max.	4 A
Installation   Connection	
Stripping length (jacket)	20 mm
Mounting set	M12 x 1
Device protection   Electrical	
Additional condition protection degree	inserted, screwed
Pollution Degree	3
Rated surge voltage	1,5 kV
Material group (IEC 60664-1)	<u> </u>
Mechanical data	
Contour for corrugated hose	without
Mechanical data   Material data	
Coating locking	Nickeled
Coating of fitting	nickel plated
Locking material	Zinc die-casting
Material screw connection	Zinc die-casting
Mechanical data   Mounting data	
Mounting method	inserted, screwed, Shaking protection
Environmental characteristics   Climatic	
Operating temperature min.	-25 °C
Operating temperature max.	85 °C
Additional condition temperature range	depending on cable quality

The information in this Product-PDF has been compiled with the utmost care. Liability for the correctness completeness and topicality of the information is restricted to gross negligence. Version: 2024-04-28



stay connected

lote on strain relief	Protect the connectors by suitable measures from mechanical loads, e.g. by the usage of cable ties.
lote on bending radius	<b>Attention:</b> Observe the permissible bending radii when laying cables, as the IP protection class can be endangered by excessive bending forces.
Conformity	
roduct standard	DIN EN 61076-2-101 (M12)
Installation   Cable	
·	
able identification	840
acket Color	violet
ype of Certificate	cURus
mount stranding	
tranding	2 wires twisted
cable shielding (type)	copper braid, tinned
cable shielding (coverage)	70 %
anding	Fleece, Foil
rire arrangement	red, green
able weigth	82,5 g/m
Material jacket	TPE-V
reedom from ingredients (jacket)	lead-free, cadmium-free, CFC-free, halogen-free, silicone-free
Outer-diameter (jacket)	7,8 mm
olerance outer diameter (sheath)	±5%
faterial inner jacket	TPE-V
color (inner jacket)	white
mount wires	2
Outer diameter insulation	2,55 mm
uter diameter tolerance core insulation	±5%
gredient freeness wire insulation	lead-free, CFC-free, halogen-free
mount strands (wire)	19
iameter of single wires	24 AWG
conductor crosssection (wire)	24 AWG
faterial conductor wire	Stranded copper wire, bare
raversing distance (C-track)	5 m @ 25 °C   horizontal
current load capacity (standard)	to DIN VDE 0298-4
current load capacity min. wire	3 A
lectrical resistance line constant wire	78 Ω/km @ 20 °C
lominal voltage power AC max.	250 V
lectrical capacity line constant (wire - wire) power)	30000 pF/km
C withstand voltage power (wire - shield)	1 kV @ 60 s
ower frequency withstand voltage power vire - jacket)	1 kV @ 60 s
C withstand voltage power (wire - wire)	1 kV @ 60 s
lin. operating temperature (static)	-40 °C
lax. operating temperature (fixed)	80 °C
perating temperature min. (dynamic)	-20 °C
perating temperature max. (dynamic)	70 °C
ame resistance	UL 1581 § 1100 FT2   IEC 60332-2-2   UL 1581 § 1090
nemical resistance	Good, application-related testing
Sasoline resistance	Good, application-related testing
il resistance	Good, application-related testing   DIN EN 60811-404
lo. of bending cycles (C-track)	5 Mio. @ 25 °C
ending radius (fixed)	10 x Outer diameter