

M12 female 90° B-cod. screw terminal shielded

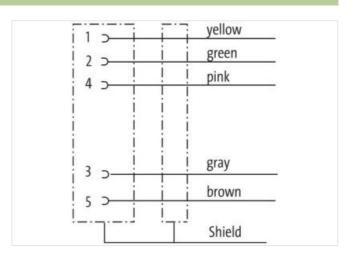
5-pol., max. 0.75mm², 6 - 8mm, shielded

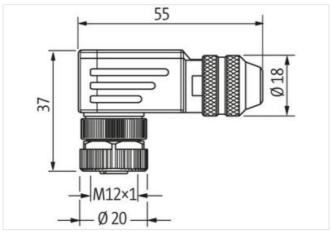
PROFIBUS, Interbus Female 90° M12, 5-pole B-coded shielded Screw terminals Sealing range (cable Ø): 6...8 mm

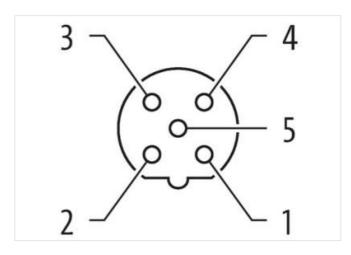
Link to Product

Illustration









Product may differ from Image

| Side 1 | | | |
|-------------------------------------|----------|--|--|
| Family construction form | M12 | | |
| Degree of protection (EN IEC 60529) | IP67 | | |
| Commercial data | | | |
| ECLASS-6.0 | 27279221 | | |
| ECLASS-7.0 | 27440104 | | |
| ECLASS-8.0 | 27440104 | | |
| ECLASS-9.0 | 27440102 | | |



stay connected

| ECLASS-10.1 | 27440102 | | |
|--|---|--|--|
| ECLASS-11.1 | 27440102 | | |
| ECLASS-12.0 | 27440116 | | |
| ETIM-5.0 | EC002635 | | |
| customs tariff number | 85366990 | | |
| GTIN | 4048879198608 | | |
| Packaging unit | 1 | | |
| Electrical data Supply | | | |
| Operating voltage AC max. | 60 V | | |
| Operating voltage DC max. | 60 V | | |
| Current operating per contact max. | 4 A | | |
| Installation | | | |
| Connection cross section max. | 0,75 mm² | | |
| Device protection Electrical | | | |
| Additional condition protection degree | inserted, screwed | | |
| Mechanical data Material data | | | |
| Coating housing | nickel plated | | |
| Material housing | Brass | | |
| Mechanical data Mounting data | | | |
| Clamping range min. | 6 mm | | |
| Clamping range max. | 8 mm | | |
| Environmental characteristics Climatic | | | |
| Operating temperature min. | -40 °C | | |
| Operating temperature max. | 85 °C | | |
| Important installation notes | | | |
| Note on strain relief | Protect the connectors by suitable measures from mechanical loads, e.g. by the usage of cable ties. | | |
| Note on bending radius | Attention: Observe the permissible bending radii when laying cables, as the IP protection class can be endangered by excessive bending forces. | | |