

M12 female recept. A-cod. rear

PVC 4x0.34 gy UL/CSA 10m


Flange female M12, 4-pole Rear mounting

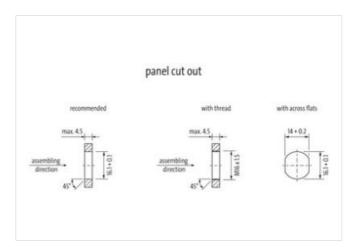
Further cable lengths on request.

The resistance to aggressive media should be individually tested for your application. Further details on request.

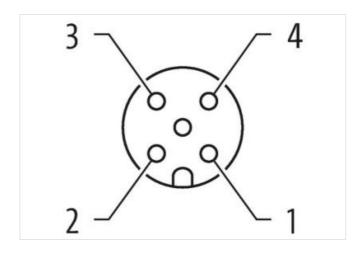
Link to Product

Illustration









Product may differ from Image











Cable length	10 m	
Side 1		
Tightening torque	0,6 Nm	
Mounting method	inserted, screwed	



stay connected

Coating contact	gold plated
Family construction form	M12
Thread	M12 x 1
Coding	A
Material contact	Copper alloy
Material	Brass
No. of poles	4
Degree of protection (EN IEC 60529)	IP67
Side 2	0
	00
Stripping length (jacket)	20 mm
Commercial data	
ECLASS-6.0	27279220
ECLASS-6.1	27279220
ECLASS-7.0	27440103
ECLASS-8.0	27440103
ECLASS-9.0	27440103
ECLASS-10.1	27440103
ECLASS-11.1	27440103
ECLASS-12.0	27440103
ETIM-5.0	EC001855
customs tariff number	85444290
GTIN	4048879606639
Packaging unit	1
Electrical data Supply	
Operating voltage AC max.	250 V
Operating voltage DC max.	250 V
Current operating per contact max.	4 A
Diagnostics	
Status indication LED	no
Installation Connection	
Stripping length (jacket)	20 mm
Mounting set	M16 x 1.5
Width across flats	SW19
Device protection Electrical	
Protection NEMA	3, 4, 6P
Additional condition protection degree	inserted, screwed
Pollution Degree	3
Rated surge voltage	2,5 kV
Material group (IEC 60664-1)	
Mechanical data Material data	
Coating locking	nickel plated
Coating of fitting	nickel plated
Material gasket	FKM
Locking material	Brass
Material screw connection	Brass
Mechanical data Mounting data	
Mounting method	Schraubgewinde
Looking techniques	Schraubgewinde
Environmental characteristics Climatic	
Operating temperature min.	-25 °C
Operating temperature max.	85 °C
oporating temperature max.	

The information in this Product-PDF has been compiled with the utmost care. Liability for the correctness completeness and topicality of the information is restricted to gross negligence. Version: 2024-05-11



stay connected

depending on cable quality
Protect the connectors by suitable measures from mechanical loads, e.g. by the usage of cable ties.
Attention: Observe the permissible bending radii when laying cables, as the IP protection class can be endangered by excessive bending forces.
yes
,
214
1
gray
cURus
1
4 wires twisted
brown, black, blue, white
40,7 g/m
PVC
85 ± 5 Shore A
lead-free, cadmium-free, CFC-free, silicone-free
5 mm
±5%
PVC
4
1,25 mm
± 5 %
45 ± 5 Shore D
good machinability
lead-free, cadmium-free, CFC-free, silicone-free
19
0,15 mm
0,34 mm²
Stranded copper wire, bare
Strand class 5
300 V
to DIN VDE 0298-4
4,8 A
57 Ω/km @ 20 °C
2 kV @ 60 s
2 kV @ 60 s
-30 °C
80 °C
-5 °C
80 °C
UL 1581 § 1100 FT2 IEC 60332-2-2 UL 1581 § 1090
Good, application-related testing
Good, application-related testing
Good, application-related testing DIN EN 60811-404
5 x Outer diameter
10 x Outer diameter