

M12 female recept. A-cod. rear

PUR AWG24+22 shielded vt UL/CSA+drag ch. 2m


DeviceNet, CANopen
Flange female
M12, 5-pole
Rear mounting
without cable sleeves

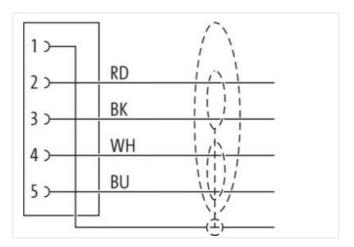
Further cable lengths on request.

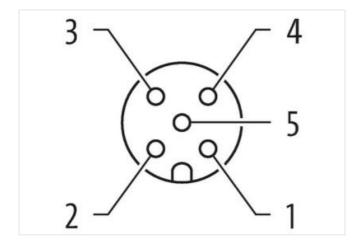
The resistance to aggressive media should be individually tested for your application. Further details on request.

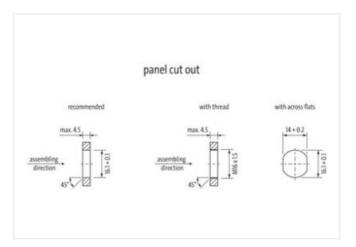
Link to Product

Illustration



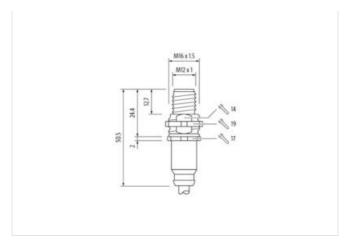








stay connected



Product may differ from Image











Cable length	2 m
Side 1	
Tightening torque	0,6 Nm
Mounting method	inserted, screwed
Family construction form	M12
Thread	M12 x 1
suitable for corrugated tube (internal Ø)	10 mm
Coding	A
Material	Brass
No. of poles	5
Width across flats	SW13
Degree of protection (EN IEC 60529)	IP67
Side 2	
Stripping length (jacket)	20 mm
Commercial data	
ECLASS-6.0	27279220
ECLASS-6.1	27279220
ECLASS-7.0	27440103
ECLASS-8.0	27440103
ECLASS-9.0	27440103
ECLASS-10.1	27440103
ECLASS-11.1	27440103
ECLASS-12.0	27440103
ETIM-5.0	EC001855
customs tariff number	85444290
GTIN	4048879581912
Packaging unit	1
Electrical data Supply	
Operating voltage AC max.	60 V
Operating voltage DC max.	60 V
Current operating per contact max.	4 A
Installation Connection	

The information in this Product-PDF has been compiled with the utmost care. Liability for the correctness completeness and topicality of the information is restricted to gross negligence. Version: 2024-05-02



stay connected

Mounting set M16 x 1.5 Width across flats SW19 Device protection Electrical Protection NEMA 3, 4, 6P Additional condition protection degree inserted, screwed Pollution Degree 3 Rated surge voltage 1,5 kV Material group (IEC 60664-1) I Mechanical data Material data Coating housing nickel plated Coating locking nickel plated Coating of fitting nickel plated Locking material Brass Material screw connection Brass Mechanical data Mounting data Mounting method Schraubgewinde	Stripping length (jacket)	20 mm
Width across flats SW19 Divice protection (Electrical) Protection NEMA 3.4,6P Additional condition protection degree inserted, screwed Pollution Dispree 3 Related surge voitinge 1,5 kV Material group (IEC 00064-1) 1 Mechanical data [Meterial data] Mechanical data [Meterial data] Coating housing nickel plated Coating forbring nickel plated Locking meterial Bass Mechanical data [Mounting data] Mass Mechanical data [Mounting data] Schraubspewrinde Mounting method Schraubspewrinde Environmental characteristics [Climatic Operating temperature min. 25 °C Operating temperature min. 25 °C Operating temperature min. 25 °C Operating temperature min. 25 °C Operating temperature min. 25 °C Operating temperature min. 25 °C Operating temperature min. 25 °C Operating temperature min. 25 °C Operating temperature min. 25 °C Additional covalition temperature min. 25 °C		M16 x 1.5
Device protection Electrical 3, 4, 8P Additional condition protection degree inserted, screwed Pollution Degree 3 Rifled surps voltage 1,5 kV Machinal group (IEC 00004+1) I Machinal for your (IEC 00004+1) I Machinal datal Malerial data Coating housing Coating housing nickel plated Coating locking nickel plated Coating of fitting nickel plated Coating of fitting nickel plated Coating of fitting nickel plated Coating fitting and the plated of th	-	
Protection NEMA 3.4, 6P Additional condition protection degree inserted, screwed Pollution Degree 3 Rated surge voltage 1,5 kV Mechanical data National data Incise plated Coating browing nickel plated Coating of fitting nickel plated Coating of fitting nickel plated Locking material Brass Mechanical data Mounting data Mixelian Screw connection Mounting method Schraubgewinde Locking method Schraubgewinde Locking techniques Schraubgewinde Environmental characteristics Climatic Comment Poperating temperature min. 25 °C Operating temperature min. 45 °C Operating temperature min. 45 °C Operating temperature min. 45 °C Operating temperature min. 95 °C Operating te		
Additional consistion protection degree inserted, screwed Pollution Degree 3 Additional conjuct (EC 60664-1) 1 Machanical data Material data 1 Coating force (EC 60664-1) 6 Coating force (EC 60664-1) 6 Coating force (EC 60664-1) 6 Material screw connections (EC 6064-1) 6 Material screw connections (EC 6064-1) 6 Coperating temperature max 25 °C Operating temperature max 25 °C Operating temperature max 25 °C Operating temperature max 35 °C Operating temperature max 45 °C <tr< td=""><td>•</td><td>0.4.00</td></tr<>	•	0.4.00
Follution Degree 3 Rated surge voltage 1,5 kV Mechanical Gota Miserial data Coating Incident Miserial data Coating Incident Miserial data Coating Incident Miserial data Coating of fitting nickel plated Locking data of fitting nickel plated Locking anterial Brase Machanical data Mounting data Schraubgewinde Locking such injues Schraubgewinde Environmental characteristics Climatic Schraubgewinde Environmental characteristics Climatic General group on cable quality Environmental characteristics Climatic General group on cable quality Important installation notes 85 °C Additional condition temperature range depending on cable quality Important installation notes Protect the connectors by suitable measures from mechanical loads, e.g. by the usage of cable lies. Note on strain installation notes Protect the connectors by suitable measures from mechanical loads, e.g. by the usage of cable lies. Note on strain installation notes Protect the connectors by suitable measures from mechanical loads, e.g. by the usage of cable lies. Conformity Prote		
Rated sugery voltage Material group (EC 80664+1) I		· · · · · · · · · · · · · · · · · · ·
Material group (EC 606641) Mechanical data Material data Coating housing nickel plated Coating locking nickel plated Coating footing nickel plated Coating footing nickel plated Coating footing nickel plated Coating footing nickel plated Coating noting nickel plated Coating of fitting nickel plated Coating noting nickel plated Coating start nickel plated Coating start nickel plated Coating start nickel plated Coating start nickel plated Locking material Brass Material scrow connection Brass Mechanical data Mounting data Mounting method Schraubgewinde Coating techniques Schraubgewinde Environmental characteristics Climatic Coperating temperature min. 25 ° C Operating temperature max. 85 ° G Additional condition temperature range depending on cable quality Important installation notes Note on start nickel Note on bending radius Attention: Observe the permissible bending radii when laying cables, as the IP protection class can be endangered by excessive bending forces. Conformity Product standard Din En 61076-2-101 (M12) Approvals U. 50E yes Installation Cable Cable identification 20 wice twisted Annount stranding (type 2) Cable identification (gype) Cable identifi		
Mechanical data Material data mickel plated Coating boking nickel plated Coating formational prass Locking material Brass Metrial screw connection Brass Metrial forms connection Schraubgewinde Looking method Schraubgewinde Looking techniques Schraubgewinde Pervictionmental characteristics Climatic Fervictionmental characteristics Climatic Cereating temperature min. -25 °C Operating temperature max. 85 °C Additional condition temperature range depending on cable quality Important Installation notes Protect the connectors by suilable measures from mechanical loads, e.g. by the usage of cable fees. Note on banding radius Atlentions: Observe the permissible bending radii when laying cables, as the IP protection class can be endangered by excessive bending forces. Conformity Product standard DIN EN 61076 2-101 (M12) Approvals U. So U. So yes Installation Cable Cable identification Salabi identification 803 Jacket Color violet		·
Coating housing nickel plated Coating locking nickel plated Coating of litting nickel plated Coating of litting nickel plated Cocking material Brass Material screw connection Brass Material screw connection Brass Material screw connection Schraubgewinde Locking material Mounting data		
Coating locking nickel plated Coating of fitting nickel plated Coating of fitting nickel plated Coating of fitting nickel plated Locking material Brass Material screw connection Brass Mechanical data Mounting data Mounting method Schraubgewinde Locking techniques Schraubgewinde Locking techniques Schraubgewinde Provide Schraubgewinde Locking techniques Schraubgewinde Locking techniques Schraubgewinde Locking temperature min. 25 °C Operating temperature min. 25 °C Operating temperature man. 85 °C Additional condition temperature range depending on cable quality Important installation notes Note on strain relief Protect the connectors by suitable measures from mechanical loads, e.g. by the usage of cable ties. Attention: Observe the permissible bending radii when laying cables, as the IP protection diass can be endangered by excessive bending forces. Conformity Product standard DIN EN 61076-2-101 (M12) Approvals Ut 50E yes Installation Cable Cable identification 803 Jackac Color violet Type of Certificate URBus Amount stranding (type 2) 1 Stranding (type 2) 2 Stranded joints twisted Cable shielding (type 2) 1 Stranding (type 2) 2 Stranded joints twisted Cable shielding (type) copper braid, fined Cable shielding (type) 59 Banding Foil Drain wire (cross-section) 22 AWG Material (socket) 63,12 g/m Material jacket PUR Foredom from ingredients (jacket) 80 of 5 Shore A Freedom from ingredients (jacket) 8,8 mm Tolerance outer diameter (slocket) 9,8 mm Material vire insulation 9E	Mechanical data Material data	
Coating of fitting nickel plated Locking material Brass Mechanical data Mounting data Multerial screw connection Brass Mechanical data Mounting data Mounting method Schraubgewinde Locking techniques Schraubgewinde Locking techniques Schraubgewinde Pervironmental characteristics Climatic Operating temperature min. 25 °C Operating temperature max. 85 °C Additional condition temperature range depending on cable quality Important installation notes Note on strain relief Protect the connectors by suitable measures from mechanical loads, e.g. by the usage of cable ties. Attention: Observe the permissible bending radii when laying cables, as the IP protection dass can be endanged by excessive bending forces. Conformity Product slandard DIN EN 61076-2-101 (M12) Approvals UL 50E yes Installation Cable Cable identification	Coating housing	nickel plated
Locking material Brass Material screw connection Brass Material screw connection Brass Mounting method Schraubgewinde Looking letchickues Schraubgewinde Environmental characteristics Climato Coperating temperature max. 85 °C Operating temperature max. 85 °C Additional condition temperature range depending on cable quality Important installation notes Note on strain relief Protect the connectors by suitable measures from mechanical loads, e.g. by the usage of cable ties. Note on strain relief Protect the connectors by suitable measures from mechanical loads, e.g. by the usage of cable ties. Note on strain relief Protect the connectors by suitable measures from mechanical loads, e.g. by the usage of cable ties. Attention: Observe the permissible bending radii when laying cables, as the IP protection class can be endagered by excessive bending forces. Conformity Product standard Altention: Observe the permissible bending radii when laying cables, as the IP protection class can be endagered by excessive bending forces. Conformity Product standard Altention: Observe the permissible bending radii when laying cables, as the IP protection class can be endagered by excessive bending forces. Conformity Product standard s	Coating locking	nickel plated
Mechanical data Mounting data Mechanical data Mounting method Schraubgewinde Looking techniques Schraubgewinde Environmental characteristics Climatic Coperating temperature min. -25 °C Operating temperature max. 85 °C Additional condition temperature range depending on cable quality depending on stain relief Note on strain relief Protect the connectors by suitable measures from mechanical loads, e.g. by the usage of cable ties. Note on bending radius Attention: Observe the permissible bending radii when laying cables, as the IP protection class can be endangered by excessive bending forces. Conformity Un So 1076-2-101 (M12) Product standard DIN EN 61076-2-101 (M12) Approvals Us So 1076-2-101 (M12) Us 50E yes Installation Cable Cable identification Stranding 1 Stranding 1 Stranding 2 Amount stranding (type 2) 2 Stranding (type 2) 2 Stranding (type 2) 2 Stranding (type 2) 2 Cable shielding (type) coper braid, tinned <	Coating of fitting	nickel plated
Mounting method Schraubgewinde Schraubgewinde Schraubgewinde Environmental characteristics Climatic Coperating temperature min. 9.25 °C Operating temperature max. 85 °C Additional condition temperature range depending on cable quality Important installation notes Note on strain relief Protect the connectors by suitable measures from mechanical loads, e.g. by the usage of cable ties. Note on bending radius Attention: Observe the permissible bending radii when laying cables, as the IP protection class can be endangered by excessive bending forces. Conformity Product standard DIN EN 61076-2-101 (M12) Approvals UL.50E yes Installation Cable Cable identification Jacket Color violet Type of Certificate Almount stranding 1 1 Stranding (type 2) 1 1 Stranding (type 2) 1 1 Stranding (type 2) 1 2 Stranded joints wisted Amount stranding (type 2) 1 5 Stranding (type 2) 1 6 Stranding (type 2) 1 6 Stranding (type 2) 1 1 Stranding (type 2) 2 Stranded joints wisted Cable shielding (type) copper braid, tinned Cable shielding (toverage) 6 5 % Banding Foil Drain wire (cross-section) 22 AWG Wire arrangement (white, blue), (black, red) Cable weight Material jacket PUR Tolerance under fiscket) 6,9 mm Tolerance under fiscket) 6,9 mm Tolerance under diameter (skeath) 5 % Material wire insulation PE Material wire insulation PE	Locking material	Brass
Mounting method Schraubgewinde Looking bechinques Schraubgewinde Environmental characteristics Climatic Operating temperature min. 425 °C Operating temperature max. 85 °C Additional condition temperature range depending on cable quality Important installation notes Important installation notes Note on banding radius Protect the connectors by suitable measures from mechanical loads, e.g. by the usage of cable ides. Note on bending radius Altention: Observe the permissible bending radii when laying cables, as the IP protection class can be endangered by excessive bending fraction when laying cables, as the IP protection class can be endangered by excessive bending fraction when laying cables, as the IP protection class can be endangered by excessive bending fraction when laying cables, as the IP protection class can be endangered by excessive bending fraction when laying cables, as the IP protection class can be endangered by excessive bending fraction when laying cables, as the IP protection class can be endangered by excessive bending fraction when laying cables, as the IP protection class can be endangered by excessive bending fraction when laying cables, as the IP protection class can be endangered by excessive bending fraction when laying cables, as the IP protection class can be endangered by excessive bending fraction when laying cables, as the IP protection class can be endangered by excessive bending fraction when laying cables, as the IP protection class can be endangered by excessive bending fractin when laying cables, as the IP protection class can be endangere	Material screw connection	Brass
Looking techniques Schraubgewinde Environmental characteristics Climatic Operating temperature min. 25 °C Operating temperature max. 85 °C Additional condition temperature range depending on cable quality Important installation notes Protect the connectors by suitable measures from mechanical loads, e.g. by the usage of cable ties. Note on bending radius Attention: Observe the permissible bending radii when laying cables, as the IP protection class can be endangered by excessive bending forces. Conformity Product standard DIN EN 61076-2-101 (M12) Approvals Uses yes Installation Cable yes Cable identification 803 Jacket Color violet Type of Certificate cURus Amount stranding (type 2) 1 Stranding 2 wires twisted Amount stranding (type 2) 2 Stranded joints twisted Cable shielding (type) copper braid, tinned Cable shielding (type) copper braid, tinned Cable shielding (coverage) 65 % Banding Foil Orian wire (cross-section) 22 AWG <td>Mechanical data Mounting data</td> <td></td>	Mechanical data Mounting data	
Environmental characteristics Climatic Operating temperature min25 °C Operating temperature max. 85 °C Additional condition temperature range depending on cable quality Important installation notes Note on strain relief Protect the connectors by suitable measures from mechanical loads, e.g. by the usage of cable ties. Attention: Observe the permissible bending radii when laying cables, as the IP protection class can be endangered by excessive bending forces. Conformity Product standard DIN En 61076-2-101 (M12) Approvals UL 50E yes Cable identification Sas	Mounting method	Schraubgewinde
Operating temperature min. -25 °C Operating temperature max. 45 °C Additional condition temperature range depending on cable quality Important installation notes Note on stain relief Protect the connectors by suitable measures from mechanical loads, e.g. by the usage of cable ties. Note on bending radius Attention: Observe the permissible bending radii when laying cables, as the IP protection class can be endangered by excessive bending forces. Conformity Product standard DIN EN 61076-2-101 (M12) Approvals UL 50E yes Us 50E yes Installation [Cable Cable identification 803 Jacket Color violet Type of Certificate URus Amount stranding 1 Stranding (type 2) 2 wires wisted Amount stranding (type 2) 2 Stranded joints twisted Cable shielding (type) copper braid, tinned Cable shielding (type) copper braid, tinned Cable shielding (coverage) 65 % Banding Foil Drain wire (cross-section) 22 AWG wire arrangement (white, blue), (bl	Looking techniques	Schraubgewinde
Operating temperature max. 85 °C Additional condition temperature range depending on cable quality Important installation notes Note on strain relief Protect the connectors by suitable measures from mechanical loads, e.g. by the usage of cable ties. Note on bending radius Attention: Observe the permissible bending radii when laying cables, as the IP protection class can be endangered by excessive bending forces. Conformity Product standard DIN EN 61076-2-101 (M12) Approvals UL 50E yes Installation Cable Cable identification 803 Jacket Color violet Type of Certificate cURus Amount stranding 1 1 Stranding 2 wires twisted Amount stranding (type 2) 1 Stranding (type 2) 2 Stranded joints twisted Cable shielding (type) copper braid, tinned Cable shielding (coverage) 65 % Banding Foil Drain wire (cross-section) 22 AWG wire arrangement (white, blue), (black, red) Cable weight 63,12 g/m Material jacket PUR Shore hardness jacket 90 ± 5 Shore A Freedom from ingredients (jacket) 6.9 mm Tolerance outer diameter (sheath) 9E Material wire insulation PE	Environmental characteristics Climatic	
Operating temperature max. 85 °C Additional condition temperature range depending on cable quality Important installation notes Note on strain relief Protect the connectors by suitable measures from mechanical loads, e.g. by the usage of cable ties. Note on bending radius Attention: Observe the permissible bending radii when laying cables, as the IP protection class can be endangered by excessive bending forces. Conformity Product standard DIN EN 61076-2-101 (M12) Approvals UL 50E yes Installation Cable Cable identification 803 Jacket Color violet Type of Certificate cURus Amount stranding 1 1 Stranding 2 wires twisted Amount stranding (type 2) 1 Stranding (type 2) 2 Stranded joints twisted Cable shielding (type) copper braid, tinned Cable shielding (coverage) 65 % Banding Foil Drain wire (cross-section) 22 AWG wire arrangement (white, blue), (black, red) Cable weight 63,12 g/m Material jacket PUR Shore hardness jacket 90 ± 5 Shore A Freedom from ingredients (jacket) 6.9 mm Tolerance outer diameter (sheath) 9E Material wire insulation PE		-25 °C
Additional condition temperature range depending on cable quality Important installation notes Note on strain relief Protect the connectors by suitable measures from mechanical loads, e.g. by the usage of cable ties. Attention: Observe the permissible bending radii when laying cables, as the IP protection class can be endangered by excessive bending forces. Conformity Product standard DIN EN 61076-2-101 (M12) Approvals UL 50E yes Installation Cable Cable identification 803 Jacket Color violet Type of Certificate cURus Amount stranding 1 Stranding 2 vires twisted Amount stranding (type 2) 1 Stranding (type 2) 2 Stranded joints twisted Cable shielding (coverage) 65 % Banding Foil Drain wire (cross-section) 22 AWG wire arrangement (white, blue), (black, red) Cable weight 63,12 g/m Material jacket PUR Shore hardness jacket PUR Material jacket (seath) 5 % Material wire insulation PE Material wire insulation PE		
Important installation notes Note on strain relief Protect the connectors by suitable measures from mechanical loads, e.g. by the usage of cable ties. Note on bending radius Attention: Observe the permissible bending radii when laying cables, as the IP protection class can be endangered by excessive bending forces. Conformity Product standard DIN EN 61076-2-101 (M12) Approvals UL 50E yes Installation Cable Cable identification 803 Jacket Color violet Type of Certificate CURus Amount stranding 1 Stranding 2 wires twisted Amount stranding (type 2) 2 Stranded joints twisted Cable shielding (type 0) 2 Stranded joints twisted Cable shielding (type) copper braid, finned Cable shielding (coverage) 65 % Banding Foil Drain wire (cross-section) 22 AWG Wire arrangement (white, blue), (black, red) Cable weight 63.12 g/m Material jacket PUR Shore hardness jacket 90 ± 5 S		
Note on strain relief Protect the connectors by suitable measures from mechanical loads, e.g. by the usage of cable ties. Attention: Observe the permissible bending radii when laying cables, as the IP protection class can be endangered by excessive bending forces. Conformity Product standard DIN EN 61076-2-101 (M12) Approvals UL 50E yes Installation Cable Cable identification 803 Jacket Color violet Type of Certificate cURus Amount stranding 1 1 Stranding (type 2) 1 1 Stranding (type 2) 2 Stranded joints twisted Cable shielding (type) copper braid, tinned Cable shielding (type) copper braid, tinned Cable shielding (coverage) 65 % Banding Foil Drain wire (cross-section) 22 AWG wire arrangement (white, blue), (black, red) Cable weigth 63,12 g/m Material yies insulation Tolerance outer diameter (sheath) ±5 % Material wire insulation PE		
Attention: Observe the permissible bending radii when laying cables, as the IP protection class can be endangered by excessive bending forces. Contormity Product standard DIN EN 61076-2-101 (M12) Approvals Ut 50E yes Installation Cable Cable Identification 803 Jacket Color violet Type of Certificate cURus Amount stranding 1 Stranding 2 wires twisted Amount stranding (type 2) 1 Stranding (type 2) 2 2 Stranded joints twisted Cable shielding (type) copper braid, tinned Cable shielding (coverage) 65 % Banding Foil Drain wire (cross-section) 22 AWG wire arrangement (white, blue), (black, red) Cable weigth 63,12 g/m Material jacket PUR Shore hardness jacket 99 ± 5 Shore A Freedom from ingredients (jacket) lead-free, cadmium-free, CFC-free, halogen-free, silicone-free Outser diameter (jacket) 9E Material wire insulation PE	•	
endangered by excessive bending forces. Product standard DIN EN 61076-2-101 (M12) Approvals UL 50E yes Installation Cable Cable identification 803 Jacket Color violet Type of Certificate cURus Amount stranding 1 1 Stranding 2 wires twisted Amount stranding (type 2) 1 Stranding (type 2) 2 Stranded joints twisted Cable shielding (type) copper braid, tinned Cable shielding (coverage) 65 % Banding Foil Drain wire (cross-section) 22 AWG wire arrangement (white, blue), (black, red) Cable weigth 63,12 g/m Material jacket PUR Shore hardness jacket PUR Telerance outer diameter (sheath) £5 % Material wire insulation PE	Note on strain relief	
Product standard DIN EN 61076-2-101 (M12) Approvals UL 50E yes Installation Cable Cable identification 803 Jacket Color violet Type of Certificate cURus Amount stranding 1 Stranding 2 wires twisted Amount stranding (type 2) 1 Stranding (type 2) 2 Stranded joints twisted Cable shielding (type) copper braid, tinned Cable shielding (coverage) 65 % Banding Foil Drain wire (cross-section) 22 AWG wire arrangement (white, blue), (black, red) Cable weigth 63,12 g/m Material jacket PUR Shore hardness jacket 90 ± 5 Shore A Freedom from ingredients (jacket) lead-free, cadmium-free, CFC-free, halogen-free, silicone-free Outer-diameter (jacket) 6,9 mm Tolerance outer diameter (sheath) ± 5 % Material wire insulation PE	Note on bending radius	
Approvals UL 50E yes Installation Cable Cable identification 803 Jacket Color violet Type of Certificate cURus Amount stranding 1 Stranding 2 wires twisted Amount stranding (type 2) 1 Stranding (type 2) 2 Stranded joints twisted Cable shielding (type) copper braid, tinned Cable shielding (coverage) 65 % Banding Foil Drain wire (cross-section) 22 AWG wire arrangement (white, blue), (black, red) Cable weigth 63,12 g/m Material jacket PUR Shore hardness jacket PUR Shore hardness jacket 90 ± 5 Shore A Freedom from ingredients (jacket) lead-free, cadmium-free, CFC-free, halogen-free, silicone-free Outer-diameter (jacket) 6,9 mm Tolerance outer diameter (sheath) ± 5 % Material wire insulation PE	Conformity	
UL 50E yes Installation Cable Cable identification 803 Jacket Color violet Type of Certificate cURus Amount stranding 1 Stranding 2 wires twisted Amount stranding (type 2) 1 Stranding (type 2) 2 Stranded joints twisted Cable shielding (type) copper braid, tinned Cable shielding (coverage) 65 % Banding Foil Drain wire (cross-section) 22 AWG wire arrangement (white, blue), (black, red) Cable weigth 63,12 g/m Material jacket PUR Shore hardness jacket 90 ± 5 Shore A Freedom from ingredients (jacket) lead-free, cadmium-free, CFC-free, halogen-free, silicone-free Outer-diameter (jacket) 6,9 mm Tolerance outer diameter (sheath) ± 5 % Material wire insulation PE	Product standard	DIN EN 61076-2-101 (M12)
Cable identification 803 Jacket Color violet Type of Certificate cURus Amount stranding 1 Stranding 2 wires twisted Amount stranding (type 2) 1 Stranding (type 2) 2 Stranded joints twisted Cable shielding (type) copper braid, tinned Cable shielding (coverage) 65 % Banding Foil Drain wire (cross-section) 22 AWG wire arrangement (white, blue), (black, red) Cable weigth 63,12 g/m Material jacket PUR Shore hardness jacket 90 ± 5 Shore A Freedom from ingredients (jacket) lead-free, cadmium-free, CFC-free, halogen-free, silicone-free Outer-diameter (jacket) +5 % Material wire insulation PE	Approvals	
Cable identification 803 Jacket Color violet Type of Certificate cURus Amount stranding 1 Stranding 2 wires twisted Amount stranding (type 2) 1 Stranding (type 2) 2 Stranded joints twisted Cable shielding (type) copper braid, tinned Cable shielding (coverage) 65 % Banding Foil Drain wire (cross-section) 22 AWG wire arrangement (white, blue), (black, red) Cable weigth 63,12 g/m Material jacket PUR Shore hardness jacket 90 ± 5 Shore A Freedom from ingredients (jacket) lead-free, cadmium-free, CFC-free, halogen-free, silicone-free Outer-diameter (jacket) 6,9 mm Tolerance outer diameter (sheath) ± 5 % Material wire insulation PE	UL 50E	yes
Cable identification 803 Jacket Color violet Type of Certificate cURus Amount stranding 1 Stranding 2 wires twisted Amount stranding (type 2) 1 Stranding (type 2) 2 Stranded joints twisted Cable shielding (type) copper braid, tinned Cable shielding (coverage) 65 % Banding Foil Drain wire (cross-section) 22 AWG wire arrangement (white, blue), (black, red) Cable weigth 63,12 g/m Material jacket PUR Shore hardness jacket 90 ± 5 Shore A Freedom from ingredients (jacket) lead-free, cadmium-free, CFC-free, halogen-free, silicone-free Outer-diameter (jacket) 6,9 mm Tolerance outer diameter (sheath) ± 5 % Material wire insulation PE	Installation Cable	
Jacket Color violet Type of Certificate cURus Amount stranding 1 Stranding 2 wires twisted Amount stranding (type 2) 1 Stranding (type 2) 2 Stranded joints twisted Cable shielding (type) copper braid, tinned Cable shielding (coverage) 65 % Banding Foil Drain wire (cross-section) 22 AWG wire arrangement (white, blue), (black, red) Cable weigth 63,12 g/m Material jacket PUR Shore hardness jacket 90 ± 5 Shore A Freedom from ingredients (jacket) lead-free, cadmium-free, CFC-free, halogen-free, silicone-free Outer-diameter (jacket) 6,9 mm Tolerance outer diameter (sheath) ± 5 % Material wire insulation PE		000
Type of Certificate cURus Amount stranding 1 Stranding 2 wires twisted Amount stranding (type 2) 1 Stranding (type 2) 2 Stranded joints twisted Cable shielding (type) copper braid, tinned Cable shielding (coverage) 65 % Banding Foil Drain wire (cross-section) 22 AWG wire arrangement (white, blue), (black, red) Cable weigth 63,12 g/m Material jacket PUR Shore hardness jacket 90 ± 5 Shore A Freedom from ingredients (jacket) lead-free, cadmium-free, CFC-free, halogen-free, silicone-free Outer-diameter (jacket) 6,9 mm Tolerance outer diameter (sheath) ± 5 % Material wire insulation PE		
Amount stranding 1 Stranding 2 wires twisted Amount stranding (type 2) 1 Stranding (type 2) 2 Stranded joints twisted Cable shielding (type) copper braid, tinned Cable shielding (coverage) 65 % Banding Foil Drain wire (cross-section) 22 AWG wire arrangement (white, blue), (black, red) Cable weigth 63,12 g/m Material jacket PUR Shore hardness jacket 90 ± 5 Shore A Freedom from ingredients (jacket) lead-free, cadmium-free, CFC-free, halogen-free, silicone-free Outer-diameter (jacket) 6,9 mm Tolerance outer diameter (sheath) ± 5 % Material wire insulation PE		
Stranding 2 wires twisted Amount stranding (type 2) 1 Stranding (type 2) 2 Stranded joints twisted Cable shielding (type) copper braid, tinned Cable shielding (coverage) 65 % Banding Foil Drain wire (cross-section) 22 AWG wire arrangement (white, blue), (black, red) Cable weigth 63,12 g/m Material jacket PUR Shore hardness jacket 90 ± 5 Shore A Freedom from ingredients (jacket) lead-free, cadmium-free, CFC-free, halogen-free, silicone-free Outer-diameter (jacket) 6,9 mm Tolerance outer diameter (sheath) ± 5 % Material wire insulation PE		
Amount stranding (type 2) 1 Stranding (type 2) 2 Stranded joints twisted Cable shielding (type) copper braid, tinned Cable shielding (coverage) 65 % Banding Foil Drain wire (cross-section) 22 AWG wire arrangement (white, blue), (black, red) Cable weigth 63,12 g/m Material jacket PUR Shore hardness jacket 90 ± 5 Shore A Freedom from ingredients (jacket) lead-free, cadmium-free, CFC-free, halogen-free, silicone-free Outer-diameter (jacket) 6,9 mm Tolerance outer diameter (sheath) ± 5 % Material wire insulation PE		
Stranding (type 2) 2 Stranded joints twisted Cable shielding (type) copper braid, tinned Cable shielding (coverage) 65 % Banding Foil Drain wire (cross-section) 22 AWG wire arrangement (white, blue), (black, red) Cable weigth 63,12 g/m Material jacket PUR Shore hardness jacket 90 ± 5 Shore A Freedom from ingredients (jacket) lead-free, cadmium-free, CFC-free, halogen-free, silicone-free Outer-diameter (jacket) 6,9 mm Tolerance outer diameter (sheath) ± 5 % Material wire insulation PE	<u> </u>	
Cable shielding (type)copper braid, tinnedCable shielding (coverage)65 %BandingFoilDrain wire (cross-section)22 AWGwire arrangement(white, blue), (black, red)Cable weigth63,12 g/mMaterial jacketPURShore hardness jacket90 ± 5 Shore AFreedom from ingredients (jacket)lead-free, cadmium-free, CFC-free, halogen-free, silicone-freeOuter-diameter (jacket)6,9 mmTolerance outer diameter (sheath)± 5 %Material wire insulationPE		
Cable shielding (coverage)65 %BandingFoilDrain wire (cross-section)22 AWGwire arrangement(white, blue), (black, red)Cable weigth63,12 g/mMaterial jacketPURShore hardness jacket90 ± 5 Shore AFreedom from ingredients (jacket)lead-free, cadmium-free, CFC-free, halogen-free, silicone-freeOuter-diameter (jacket)6,9 mmTolerance outer diameter (sheath)± 5 %Material wire insulationPE		· · · · · · · · · · · · · · · · · · ·
Banding Foil Drain wire (cross-section) 22 AWG wire arrangement (white, blue), (black, red) Cable weigth 63,12 g/m Material jacket PUR Shore hardness jacket 90 ± 5 Shore A Freedom from ingredients (jacket) lead-free, cadmium-free, CFC-free, halogen-free, silicone-free Outer-diameter (jacket) 6,9 mm Tolerance outer diameter (sheath) ± 5 % Material wire insulation PE		
Drain wire (cross-section) 22 AWG wire arrangement (white, blue), (black, red) Cable weigth 63,12 g/m Material jacket PUR Shore hardness jacket 90 ± 5 Shore A Freedom from ingredients (jacket) lead-free, cadmium-free, CFC-free, halogen-free, silicone-free Outer-diameter (jacket) 6,9 mm Tolerance outer diameter (sheath) ± 5 % Material wire insulation PE		
wire arrangement (white, blue), (black, red) Cable weigth 63,12 g/m Material jacket PUR Shore hardness jacket 90 ± 5 Shore A Freedom from ingredients (jacket) lead-free, cadmium-free, CFC-free, halogen-free, silicone-free Outer-diameter (jacket) 6,9 mm Tolerance outer diameter (sheath) ± 5 % Material wire insulation PE	-	
Cable weigth 63,12 g/m Material jacket PUR Shore hardness jacket 90 ± 5 Shore A Freedom from ingredients (jacket) lead-free, cadmium-free, CFC-free, halogen-free, silicone-free Outer-diameter (jacket) 6,9 mm Tolerance outer diameter (sheath) ± 5 % Material wire insulation PE		
Material jacket PUR Shore hardness jacket 90 ± 5 Shore A Freedom from ingredients (jacket) lead-free, cadmium-free, CFC-free, halogen-free, silicone-free Outer-diameter (jacket) 6,9 mm Tolerance outer diameter (sheath) ± 5 % Material wire insulation PE		
Shore hardness jacket 90 ± 5 Shore A Freedom from ingredients (jacket) lead-free, cadmium-free, CFC-free, halogen-free, silicone-free Outer-diameter (jacket) 6,9 mm Tolerance outer diameter (sheath) ± 5 % Material wire insulation PE		
Freedom from ingredients (jacket) lead-free, cadmium-free, CFC-free, halogen-free, silicone-free Outer-diameter (jacket) 6,9 mm Tolerance outer diameter (sheath) ± 5 % Material wire insulation PE		
Outer-diameter (jacket) 6,9 mm Tolerance outer diameter (sheath) ± 5 % Material wire insulation PE		
Tolerance outer diameter (sheath) ± 5 % Material wire insulation PE		· · · · · · · · · · · · · · · · · · ·
Material wire insulation PE		·
Amount wires 2		
	Amount wires	2

The information in this Product-PDF has been compiled with the utmost care. Liability for the correctness completeness and topicality of the information is restricted to gross negligence. Version: 2024-05-02



stay connected

Outer diameter insulation	2.1 mm
Outer diameter insulation Outer diameter tolerance core insulation	±5%
	64 ± 5 Shore D
Shore hardness wire insulation	lead-free, CFC-free, halogen-free
Ingredient freeness wire insulation	19
Amount strands (wire)	24 AWG
Diameter of single wires	
Conductor crosssection (wire)	24 AWG
Drain wire (cross-section)	22 AWG
Material conductor wire	copper stranded wire, tinned
Electrical function wire	Data
Material wire insulation (Data)	PE
Outer diameter wire insulation (Data)	1,5 mm
Tolerance outer diameter wire insulation (data)	
Ingredient freeness wire insulation (Data)	lead-free, CFC-free, halogen-free
Amount wires (Data)	2
Amount strands wire (Data)	19
Diameter of single wires (Data)	22 AWG
Conductor crosssection wire (Data)	22 AWG
Material conductor wire (Data)	copper stranded wire, tinned
Electrical function wire (data)	Power
Traversing distance (C-track)	5 m
Nominal voltage AC max.	300 V
Current load capacity (standard)	to DIN VDE 0298-4
Current load capacity min. wire	4,5 A
Current load capacity min. Wire (Data)	6 A
Electrical function wire	Data
Electrical function wire (data)	Power
Characteristic impedance	120 Ω ± 10 % @ 1 MHz
Electrical resistance line constant wire	78 Ω/km
Electrical resistance coating wire (Data)	54 Ω/km
AC withstand voltage (wire - wire)	2 kV @ 60 s
Electric capacitance	40000 pF/km
AC withstand voltage (wire - shield)	2 kV @ 60 s
Min. operating temperature (static)	-40 °C
Max. operating temperature (fixed)	0° 08
Operating temperature min. (dynamic)	-30 °C
Operating temperature max. (dynamic)	70 °C
Flame resistance	UL 1581 § 1100 FT2 IEC 60332-2-2 UL 1581 § 1090
chemical resistance	Good, application-related testing
Gasoline resistance	Good, application-related testing
Oil resistance	DIN EN 60811-404 Good, application-related testing
Bending radius (installation)	x Outer diameter
Bending radius (fixed)	6 x Outer diameter
Bending radius (dynamic)	10 x Outer diameter
No. of bending cycles (C-track)	1 Mio.
No. of torsion cycles	2 Mio.
Torsion speed	35 cycles/min
Torsion stress	± 30 °/m
. 5.5.5.7 68 666	